MULTIFUNCTION LOSS TESTER



EXFO FOT-932X Specs Provided by www.AAATesters.com



- FasTesT[™]: three-wavelength measurement of optical loss, ORL and fiber length in 10 seconds
- All-in-one portable test solution: up to eight instruments combined in a single, eye-catching handheld package
- FTTx-ready: allows for the testing of passive optical networks (PONs) at 1310 nm, 1490 nm and 1550 nm, the three wavelengths recommended by the ITU-T (G.983.3) for PONs
- Cost of ownership: lowest in the industry, thanks to three-year warranty and recommended calibration interval, error-free testing and minimized training time



Next-Generation Network Assessment





EXFO's Next-Generation MaxTester: Much More Features, Much Bigger Performance

The new FOT-930 MaxTester Multifunction Loss Tester is designed to help network service providers address CAPEX and OPEX issues, enable installers to easily adapt to all network types, and provide CATV operators with a single-unit solution to their backreflection, fiber-length, high-power and bidirectional loss measurement needs. Combined with its video fiber inspection probe, this unit also enables the easy detection of dirty or damaged connectors, providing a clear view of connectors and fiber ends on the FOT-930's high-resolution display.

All-in-one unit: combines up to eight instruments

- Loss meter
- Power meter
- Optical return loss (ORL) meter
- Visual fault locator
- Multimode and singlemode light sources
- Digital talk set
- Fiber-length meter
- Video fiber inspection probe

FasTesT function*: one-touch, automated measurements in 10 seconds

- Bidirectional loss and ORL testing at up to three singlemode wavelengths
- Bidirectional loss testing at two multimode wavelengths
- Fiber-length measurement

Flexible solution: five-wavelength multimode and singlemode configurations meeting the requirements of installers/contractors for all test situations

- Up to three singlemode wavelengths-1310 nm, 1550 nm and a choice between 1490 nm and 1625 nm-on one port
- Two multimode wavelengths-850 nm and 1300 nm-on a second port

Future-proof: next-generation features meeting the latest industry requirements

- User-configurable pass/fail thresholds that can be adjusted to different industry standards
- FTTx-ready, allowing for the testing of passive optical
 - networks (PONs) at 1310, 1490 and 1550 nm, the three ITU-T G.983.3 recommended wavelengths for PONs

Cost of ownership: lowest on the market

- Three-year warranty and recommended calibration interval
- Error-free testing achieved through visual loss and ORL pass/fail analysis
- Minimized training time, thanks to a single user interface for the eight instruments included in this all-in-one unit

Easy to use and ergonomic: built for today's fiber-optic test requirements

- Handy, eye-catching and rugged handheld package
- High-resolution color display
- Complete data management and report generation
- Nine hours power autonomy provided by field-swappable rechargeable batteries



With countless configurations available, the FOT-930 MaxTester is the handheld unit of choice for today's network service providers, fiber-optic network installers/contractors and CATV operators.

*Protected by US patent 5,455,672.

FTTx-Ready: Optimized for Testing Passive Optical Networks (PONs)

FTTx-Mode Operation

This mode lets you configure your FOT-930 MaxTester to suit your FTTx wavelengths and test-unit locations, as well as choose your preferred data presentation options for on-screen display or report generation. Key benefits include:

- Display of test data according to FTTx terminology
- Similar test-data presentation, regardless of the location of master and remote units

P	■PM ■ Source Off ■VFL 2004-10-19 14:19 2									
FasT	FasTesT									
	■▲ BigFTTxCable ▼ BCFiber015 ■									
Loss	Upstream Loss (dB)	1310	Pr -> 00 9.72	00 -> Pr 10.11	AVG 9.91					
ORL	-		7/12	10111						
D	Downstream Loss (dB)	1490	CO -> Pr 15.44	Pr -> 00 12.55	AVG 13.76					
	•	1550	18.57	15.56	16.81					
	Fiber Length: 12.011 km									
	Next Tab Store									

Integrated Data Storage Management

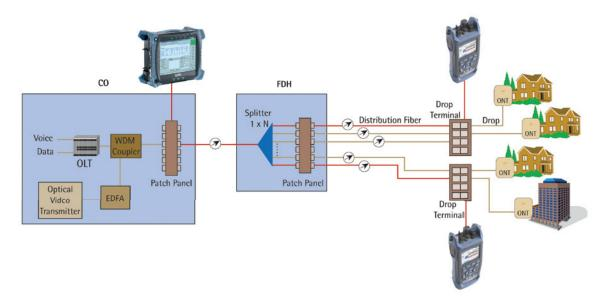
This feature enables the FasTesT initiator to save results on a remote unit-even when multiple remote units are used. Key benefits include:

- The possibility to store test data in a single unit
- Easier data post-processing and transfer from the FTB-3930 module (see figure below)

Point-to-Multipoint Testing with Multiple Referencing

Implemented in the FTB-3930 MultiTest Module, multiple referencing lets you coordinate the FTB-3930 with up to 10 remote FOT-930 MaxTester units. Key benefits include:

First-class efficiency, as several technicians can simultaneously install and test distribution fibers



The FOT-930 allows for automated, bidirectional loss and ORL testing of passive optical networks (PONs) at 1310 nm, 1490 nm and 1550 nm, the three wavelengths recommended by the ITU-T (G.983.3) for PONs.

A Single Tool for All Backreflection, Fiber-Length and Loss Measurement Needs

Because learning how to operate only one instrument is easier and much faster, test specialists should choose an all-in-one tool that enables them to perform tasks such as installing long-haul high-speed networks, testing 1310/1490/1550 nm transmission in FTTH networks, performing multimode testing in enterprise networks, etc.-a do-it-all solution such as the FOT-930 MaxTester.

Key Advantages for All Network Types

- Fast, three-wavelength loss and ORL testing
- User-configurable pass/fail thresholds for error-free testing
- The only unit designed for testing both multimode and singlemode fiber
- Video fiber inspection probe, for easy viewing of connectors and fiber ends on the FOT-930's high-resolution display
- GeX detector, for high-power measurement up to +26 dBm
- Complete report generation capabilities
- Talk set and VFL options
- Ease of use, for faster testing, reduced training, minimum error potential, etc.

	Misc	:Cable	FIBMT	U_009
Loss			Loss (dB)	
		A->B	B->A	AVG
ORL	1310	28.77	29.14	28.96
1.00	1550	22.35	23.15	21.98
D	1625	20.57	20.52	20.55
		Fiber Leng	th: 68.359) km

In 10 seconds, the MaxTester's FasTest function provides insertion loss and ORL values for up to three wavelengths-including either 1490 or 1625 nm-on a single port.



Key Features

- Two FasTesT ports: a three-wavelength singlemode port, including either 1625 or 1490 nm, and a two-wavelength multimode port, for a total of up to five wavelengths
- Automatic measurement of ORL and fiber length during FasTesT
- Visual loss and ORL pass/fail analysis
- Large 320 x 240 color screen
- Storage of over 1000 complete test reports, with automated report generation
- Options: high-power detector, talk set, visual fault locator (VFL) and video fiber inspection probe
- No offset nulling required

FasTesT Port:	Singlemode	As Master) Loss Wavelengths –
DUT Type:	125/9 µm	🚽 🔽 1310 nm
Compatibility:	FOT-930	🚽 🔽 1490 nm
Length Unit:	km	ORL Wavelengths -
Auto save to:	Master unit	🔽 🔽 1310 nm
Mode/wave.:	Custom	💌 🔽 1490 nm
		🔽 1550 nm

While performing FasTesT measurements, the FOT-930 can launch automated loss and ORL measurements on all three wavelengths and perform fiber-length measurements.

Standard Data Reporting Features

The FOT-930's software automatically sets up test data in an easy-to-read, well-organized table. Testing is simplified thanks to the highly intuitive user interface and integrated test functions, taking software user-friendliness to the next level.

- Select predefined test parameters and pass/fail thresholds
- Customize user settings and cable identification parameters
- Add operator comments
- Generate reports for ORL, bidirectional loss (three wavelengths) and fiber length measurement

Report Generation

Growing fiber deployment in NSP and CATV networks sometimes leads installation companies to hire subcontractors. These subcontractors must produce proper test documentation to corroborate the tests were performed as specified.

EXFO's FOT-930 MaxTester easily and efficiently provides complete, high-quality test documentation. Its data logging and management features help users quickly access and download test results to any PC through the RS-232 port for in-depth analysis and first-class report generation.

* Delete	Copy All		Edit Job I	2 Mormation	Edt Ca	Die Informatio	n Sele	ct Threshol	d			a pen
Job Information	Fastest For	Unit A		Meter (d		Unit B	(dD) Ma			·		ave
Unit Name: Serial Number:		FOT-930 261339				FOT-930 261343					10000	As
FasTesT												
Fiber ID	Wavelength (nm)	Loss A.>B (dB)	Ref. A.>B (dB)	Loss B.>A (dB)	Ref. B.>A (dB)	Average (dB)	ORL A (dB)	ORL B (dB)	Length (km)			a tup
Г	1310	3.86	1.40	3.90	1.53	3.88	34.18	36.87	8.448	1	(5
Fiber001	1490	2.79	0.95	2.86	1.25	2.83	35.05	37.27			Pi	rint
	1550	2.62	1.39	2.68	1.30	2.65	36.08	37.70				5
	(11/19/2004 2:	36:35 PM) < <clic< td=""><td>k here to</td><td>edit.>></td><td></td><td></td><td></td><td></td><td></td><td>Data O</td><td>orwerte</td></clic<>	k here to	edit.>>						Data O	orwerte
	1310	3.86	1.40	3.90	1.53	3.88	34.18	36.78	8.448		5	
Fiber002	1490	2.90	0.95	2.86	1.25	2.83	35.05	37.28			1000	sel Merger
	1550	2.61	1.39	2,68	1.30	2.65	36.08	37.70				1
	(11/19/2004 2:	37:23 PI	n) <u><<clic< u=""></clic<></u>	k here to	edit.>>						0	1
•	1310	3.87	1.40	3.90	1.53	3.88	34.18	36.74	8.448	Ξ.	Help	Abo
Fiber003	1490	2.80	0.95	2.85	1.25	2.83	35.04	37.27				¢
	1550	2.61	1.39	2.68	1.30	2.65	36.08	37.69		-1		hit

Display comprehensive test results thanks to Optical Report Viewer software.

FasTest							
Fiber ID	Wavelength	Loss A->B	Loss B->A	Mean	OH A	Orl B	Length
FIBER038	1310	-3.35	-3.22	-3.28	-30.86	-33.24	8411
	1550	-2.05	-1.72	-1.88			
	1625	-2.15	-1.88	-2.01	-33.05	-34.82	
	FiberCommer	4					
FIBER039	1310	-3.37	-3.18	-3.27	-30.94	-33.64	8411
	1550	-2.29	-1.94	-2.11			
	1625	-2.62	-2.25	-2.43	-33.35	-35.48	
	FiberComme	e la					
FIBER040	1310	-3.38	-3.20	-3.28	-30.84	-33.17	8411
	1550	-2.09	-1.75	-1.92			
	1625	-2.19	-1.86	-2.02	-33.11	-34.87	
	FiberComme	d.					
FIBER041	1310	-3.36	-3.18	-3.27	-30.94	-33.45	8411
	1550	-2.10	-1.77	-1.93			
	1625	-2.17	-1.85	-2.01	-33.09	-34.80	
	FiberComme	d.	· · · · ·				
FIBER042	1310	-3.36	-3.19	-3.27	-31.04	-33.77	8410
	1550	-2.48	-2.28	-2.38			
	1625	-2.85	-2.73	-2.79	-33.79	-36.72	
	FiberComme	4					
FIBER043	1310	-3.59	-3.37	-3.48	-20.96	-25.20	8411
	1550		-2.63	-2.77	-9.22		
	1625	-3.36	-3.03	-3.19	-17.12	-21.68	
	FiberComme	4					
FIBER044	1310	-3.81	-3.68	-3.74	-10.40	-56.77	8414
	1550	-2.42	-2.07	-2.24			
	1625	-2.64	-2.35	-2.49	-10.31	-54.33	
	FiberComme	vi.	· · · · ·				
FIBER045	1310	-3.81	-3.67	-3.74	-10.42	-56.79	8417
	1550	-2.42	-2.07	-2.24			
	1625	-2.64	-2.35	-2.49	+10.33	-54.34	

The FOT-930 quickly provides you with full FastTesT reports.

Online Help Menu and Multilingual Interface, for Enhanced User-Friendliness

The FOT-930 MaxTester features a comprehensive, easy-to-use on-line help menu providing all the necessary information required for highly efficient instrument operation-an advantage offered by no other test unit on the market. This feature contributes to the FOT-930's unequaled user-friendliness.

The FOT-930's interface is available in seven languages: English, Simplified Chinese, Spanish, French, German, Czech and Russian. This allows users to choose their preferred language, further reduce training and testing time.



The online help menu and choice of interface language significantly increase user efficiency.

Fast-Track Data Post-Processing with FastReporter Software

FastReporter includes a powerful tool that **automates repetitive operations on large numbers of OTDR test files**. You can process an unlimited number of files in a session, and combine single operations into multi-operation batch sessions. In a nutshell, FastReporter optimizes your productivity.

Batch documentation

- -Document an entire cable/project in a matter of seconds
- -Save time in the field by documenting your files at the office
- -Manage different measurements simultaneously

Get uniformity in your results

- -Adjust cable and fiber parameters
- -Set detection thresholds for all measurements at once

Batch analysis

- -Adjust parameters for all cables at once
- -Adjust detection thresholds
- -Set pass/fail thresholds for OTDR, OLTS, CD and PMD testing and characterize your link. Make sure you meet the link's requirements.

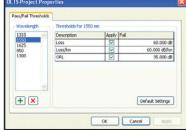
Flexible reporting

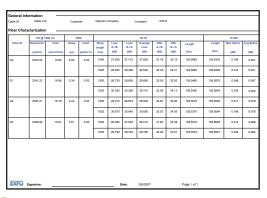
Various report templates to choose from

- √ Loss and ORL (including EXFO's FasTesT function)
- √ OTDR
- √ PMD
- $\sqrt{}$ Chromatic dispersion (CD)
- √ Fiber characterization
- √ Cable report ■

											_	
	Laure	th Lavel 100 km	Ballert	les Fault 10 km	Name of Street	and	N		Positi	The Fruit	Reflect	ine Fault
	Loss	1	Loss	Ref.	Loss	Au8 140	Loss	Aut.	Loss	-	Loss	-
beriti (1210 mm)		42.7	0.371	442	0.011		0.023		-0.008			-68.4
(mar 0807) 10mail		47.2	0.200	414	0.112		8.047		0.109			-36.1
Bardri (1998 san)		47.1	0.245	42.6	0.011		8-000		-0.055			-04.4
berbil (1210 nm)		40.8	0.296	183.4	0.006		0.027		0.084			-48.8
berili (1880 sm)		47.1	0.210	40.0	0.012		0.017		6.063			-62.6
ber83 (1918 set)		42.9	0.526	64.4	0.129		0.034		0.101			-48.1
(mer 6007) (7090 mm)		472	0.40	-05.8	8.104		0.024		0.118			-45.5
bar04 (1218 nm)		45.0	0.276	42.0	0.048		0.033		40.017			-48.7
beriti (1998 sen)		47.1	0.332	40.0	0.037		0.038		4.005			-42.8
(me BFCP) Hend		-60.1	0.196	42.0	0.548		0.062		0.104			-39.7
Max		42.7	0.526	-00.0	0.148		0.052		0.118			-95.1







Fiber characterization report.

One cable report replaces hundreds of single-fiber test printouts, simplifying and speeding up high-fiber-count data management. This report automatically provides per-event and per-fiber statistics and flags threshold-exceeding values. It also generates end-to-end reports for one or many wavelengths.

OTDR cable report.

Report customization

Create your own report template with external reporting software such as Crystal Reports^(R).

Format saving

Easily create comprehensive **PDF**, **Excel** or **HTML** reports, with no additional formatting.

Copy Graph function

Customize your reports by integrating your graphs into documents such as Excel, Word, etc. For more details on FastReporter, visit the FastReporter product page on EXFO's website.

Specifications a

EXTERNAL POWER METER

	FOT-932	FOT-932X	FOT-933	
Detector type	Ge	GeX	InGaAs	
Measurement range (dBm)	10 to -70	26 to -55	6 to -73	
Range displayed (dBm)	Down to -77	Down to -65	Down to -80	
Uncertainty ^{b, c}	± 5 % ± 0.1 nW	\pm 5 % \pm 3 nW	$\pm 5 \% \pm 0.05 \text{ nW}$	
Wavelength range (nm)	800 to 1650	800 to 1650	800 to 1650	
Display resolution (dB) ^b	0.01	0.01	0.01	
Calibrated wavelengths	40	42	40	
Recommended recalibration period (years)	3	3	3	
Automatic offset nulling ^d	Yes	Yes	Yes	
Measurement-distance units		kilometers, meters, kilofeet, feet, miles		

SOURCES					
	Standard	-4	-5	-12C (second port)	-12D (second port)
Wavelengths (nm) e	1310 ± 20	1310 ± 20	1310 ± 20	850 ± 25	850 ± 25
	1550 ± 20	1550 ± 20	1490 ± 10	1300 +50/-10	1300 +50/-10
		1625 ± 10	1550 ± 20		
Emitter type	Laser	Laser	Laser	LED	LED
Minimum output power (dBm) ^e	-1/-1	-1/-4/-7	-1/-7/-4	-27/-27 (50/125 μm) ⁺	–21/–21 (62.5/125 μm) ⁺
Spectral width (nm) ^f	≤ 5/≤ 5	≤ 5/≤ 5/≤ 5	≤ 5/≤ 5/≤ 5	50/135	50/135
Stability (8 hours) (dB) 9	± 0.05	± 0.05	± 0.05	± 0.05	± 0.05

FASTEST

	Standard	-4	-5	-12C (second port)	-12D (second port)
Wavelengths (nm)	1310	1310	1310	850	850
	1550	1550	1490	1300	1300
		1625	1550		
Loss range (dB) ^h	60	56	56	40	46
Loss precision (repeatability) (dB) ⁱ					
side-by-side	0.15	0.15	0.15	0.15	0.15
loopback	0.25	0.25	0.25	0.25	0.25
Length measurement range (km)	200	200	200	5	5
Length measurement uncertainty ^j			±(10 m + 1 % x length)		

DEDICATED ORL

DEDICATED ORL		TALK SET		VFL i	
ORL range (APC / UPC) (dB)	All SM Wavelengths	Emitter type	Laser	Emitter type	Laser
ORL uncertainty (dB) k	± 0.5	Wavelength (nm) Dynamic range at 1550 nm (dB)	1550 ± 20 45	Wavelength (nm) Output power (dBm)	650 3
Resolution (dB) ^b	0.01	Dynamic range MM (dB) ¹	40		

GENERAL SPECIFICATIONS

Size (H x W x D)		250 mm x 125 mm x 75 mm	(9 ⁷ /8 in x 4 ¹⁵ /16 in x 3 in)
Weight		1 kg	(2.2 lb)
Temperature op	perating	-10 °C to 50 °C	(14 °F to 122 °F)
sto	orage ^m	-40 °C to 70 °C	(–40 °F to 158 °F)
Storage		Capacity of 1024 complete tests	
Relative humidity		0 % to 95 % non-condensing	
Power ⁱ		Li-Ion battery (9 hours)	
		3 hours to fully recharge when unit is off	
Warranty (years)		3	

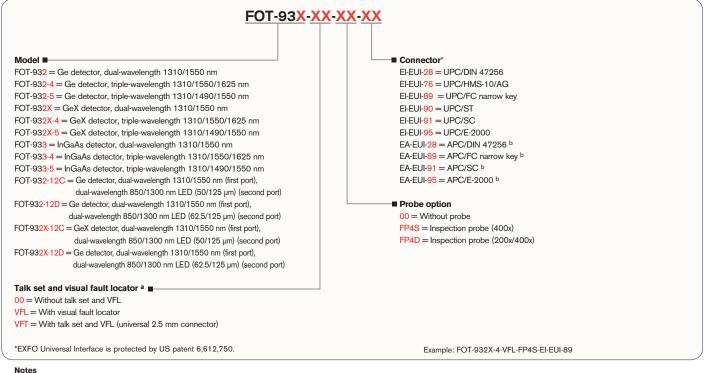
STANDARD ACCESSORIES

User guide, AC adapter/charger, 2 Li-Ion batteries, shoulder strap, Certificate of Calibration.

Notes

- a. At 23 °C \pm 1 °C and 1550 nm with FC connector and on batteries, unless otherwise specified.
- b. Resolution, uncertainty and linearity are functions of input power; uncertainty is valid at calibration conditions.
- c. Up to 20 dBm for GeX.
- d. Power of >-45 dBm for Ge, >-30 dBm for GeX and >-47 dBm for InGaAs.
- e. In High source mode.
- f. As defined by Telcordia TR-TSY-000887, rms for lasers and at -3 dB for LEDs; typical values for LEDs.
- g. After a warm-up time of 6 minutes, in CW source mode.
- h. Typical value, at 1550 nm for SM and 850 nm for MM.
- i. Typical value.
- j. For fiber length ≤120 km.
- k. Typical value.
- I. For graded-index MM fibers, typical.
- m. Without batteries.

ORDERING INFORMATION



a. Connector type for the talk set is the same as the one specified for the main source.

b Not available with second source

SAFETY

21 CFR 1040.10 and IEC 60825-1:2007 Emitters used for sources, FasTesT, ORL and talk set CLASS 1 LASER PRODUCT The FOT-930's optional VFL is a Class 3R laser product. Output power level is lower than the maximum specified on label. Refer to specifications for output power.

♦ If VFL option is available IEC 60825-1:2007 21 CFR 1040.10 ASER RADIATIO AVOID DIRECT EYE EXPOSURE CLASS 3R LASER PRODUCT

EXFO Corporate Headquarters > 400 Godin Avenue, Quebec City (Quebec) G1M 2K2 CANADA | Tel.: +1 418 683-0211 | Fax: +1 418 683-2170 | info@EXFO.com

			Toll-free: +1 800 663-3936 (US	A and Canada) www.EXFO.com
EXFO America	3701 Plano Parkway, Suite 160	Plano, TX 75075 USA	Tel.: +1 800 663-3936	Fax: +1 972 836-0164
EXFO Asia	100 Beach Road, #22-01/03 Shaw Tower	SINGAPORE 189702	Tel.: +65 6333 8241	Fax: +65 6333 8242
EXFO China	36 North, 3 rd Ring Road East, Dongcheng District Room 1207, Tower C, Global Trade Center	Beijing 100013 P. R. CHINA	Tel.: + 86 10 5825 7755	Fax: +86 10 5825 7722
EXFO Europe	Omega Enterprise Park, Electron Way	Chandlers Ford, Hampshire S053 4SE ENGLAND	Tel.: +44 2380 246810	Fax: +44 2380 246801
EXFO NetHawk	Elektroniikkatie 2	FI-90590 Oulu, FINLAND	Tel.: +358 (0)403 010 300	Fax: +358 (0)8 564 5203
EXFO Service Assurance	270 Billerica Road	Chelmsford, MA 01824 USA	Tel.: +1 978 367-5600	Fax: +1 978 367-5700

EXFO is certified ISO 9001 and attests to the quality of these products. This device complies with Part 15 of the FCC Rules. Operation is subject to the following two conditions: (1) this device may not cause harmful interference, and (2) this device must accept any interference received, including interference that may cause undesired operation. EXFO has made every effort to ensure that the information contained in this specification sheet is accurate. However, we accept no responsibility for any errors or omissions, and we reserve the right to modify design, characteristics and products at any time without obligation. Units of measurement in this document conform to SI standards and practices. In addition, all of EXFO's manufactured products are compliant with the European Union's WEEE directive. For more information, please visit www.EXFO.com/recycle. Contact EXFO for prices and availability or to obtain the phone number of your local EXFO distributor.

For the most recent version of this spec sheet, please go to the EXFO website at www.EXFO.com/specs

In case of discrepancy, the Web version takes precedence over any printed literature.

© 2011 EXFO Inc. All rights reserved

Printed in Canada 11/04

