
EXFO FOS-120 Specs
Provided by www.AAATesters.com

# Light Source/Laser Source FOS-120A/FLS-130A





Fiber-optic T&M, monitoring, manufacturing and assembly solutions



## **Delivering Optical Source Stability**

The FOS-120A Light Source and FLS-130A Laser Source deliver excellent stability. They are compatible with the FOT-10A and FOT-20A Power Meters, which are suitable for a variety of testing applications including continuity and end-to-end testing.



#### Versatility

The FOS-120A Light Source and FLS-130A Laser Source feature single- and dual-wavelength sources from single or double ports. The units deliver continuous wave (CW) signals for power/loss measurements and 2-kHz signal generation for fiber identification. Certain FOS-120A models and all FLS-130A models are equipped with EXFO's Universal Interface.

#### **Unit Powering**

Powering options include a 9 V battery and a standard AC adapter. The battery life offers a minimum of seven hours of continuous operation. An auto-off function with a 10-minute timer is included to preserve battery life.

#### **Accessories**

Each unit comes complete with a rigid carrying case, a shockproof PVC holster with strap, as well as SC, ST and FC connectors.



#### **Key Features**

- Single- or dual-wavelength configuration
- 2-kHz signal generation for fiber identification
- Dual powering: 9 V battery and AC adapter/charger
- Auto-off function
- Rigid carrying case and shockproof holster with strap
- Equipped with EXFO's Universal Interface, except for certain FOS-120A models

### **Specifications**

Models	FOS-121A	FOS-122A	FOS-123A	FOS-124A	FOS-125A
Wavelength¹ (nm)	$850 \pm 30$	1310 ± 40	1550 ± 30	850 ± 30	1310 ± 30
				1310 ± 40	1550 ± 30
Spectral width <sup>2, 3</sup> (nm)	50	145	70	50/145	70/70
Launch power3 (dBm)					
9/125 μm	N/A	N/A	-25	N/A	-20/-25
50/125 μm	-17	-20	-25	-17/-20	-20/-25
62.5/125 μm	-14	-16	-25	-14/-16	-20/-25
Power stability⁴ (dB)					
1 h	± 0.03	± 0.06	± 0.08	$\pm 0.03/\pm 0.06$	$\pm 0.06/\pm 0.08$
8 h	± 0.05	± 0.10	± 0.12	$\pm 0.05/\pm 0.10$	$\pm 0.10/\pm 0.12$
	1	1	1	2	2
Specifications—FLS-130A Laser Sou	1 irce (Laser) FLS-132A	1 FLS-133A	1 FLS-135A	2 FLS-136A	2
Specifications—FLS-130A Laser Sou Models	, ,	1 FLS-133A 1550 ± 20	1 FLS-135A 1310 ± 20		2
Specifications—FLS-130A Laser Sou Models	FLS-132A			FLS-136A	2
Specifications—FLS-130A Laser Sou Models Wavelength¹ (nm)	FLS-132A		1310 ± 20	FLS-136A 1310 ± 20	2
Specifications—FLS-130A Laser Sou Models Wavelength¹ (nm) Spectral width⁵ (nm)	FLS-132A 1310 ± 20	1550 ± 20	1310 ± 20 1550 ± 20	FLS-136A 1310 ± 20 1550 ± 20	2
Specifications—FLS-130A Laser Sou Models Wavelength¹ (nm) Spectral width⁵ (nm)	FLS-132A 1310 ± 20	1550 ± 20	1310 ± 20 1550 ± 20	FLS-136A 1310 ± 20 1550 ± 20	2
Specifications—FLS-130A Laser Sou Models Wavelength¹ (nm) Spectral width⁵ (nm) Launch power³ (dBm)	FLS-132A 1310 ± 20 ≤ 5	1550 ± 20 ≤ 5	1310 ± 20 1550 ± 20 ≤ 5/5	FLS-136A 1310 ± 20 1550 ± 20 ≤ 5/5	2
Specifications—FLS-130A Laser Sou Models Wavelength¹ (nm) Spectral width⁵ (nm) Launch power³ (dBm) 9/125 µm	FLS-132A 1310 ± 20 ≤ 5	1550 ± 20 ≤ 5 -7	1310 ± 20 1550 ± 20 ≤ 5/5	FLS-136A 1310 ± 20 1550 ± 20 ≤ 5/5 -8/-8	2
Specifications—FLS-130A Laser Sou Models Wavelength¹ (nm) Spectral width⁵ (nm) Launch power³ (dBm) 9/125 μm 50/125 μm 62.5/125 μm	FLS-132A 1310 ± 20 ≤ 5 -7 -7	1550 ± 20 ≤ 5 -7 -7	1310 ± 20 1550 ± 20 ≤ 5/5 -7/-7 -7/-7	FLS-136A 1310 ± 20 1550 ± 20 ≤ 5/5 -8/-8 -8/-8	2
Specifications—FLS-130A Laser Sou Models Wavelength¹ (nm) Spectral width⁵ (nm) Launch power³ (dBm) 9/125 µm 50/125 µm 62.5/125 µm	FLS-132A 1310 ± 20 ≤ 5 -7 -7	1550 ± 20 ≤ 5 -7 -7	1310 ± 20 1550 ± 20 ≤ 5/5 -7/-7 -7/-7	FLS-136A 1310 ± 20 1550 ± 20 ≤ 5/5 -8/-8 -8/-8	2
50/125 μm 62.5/125 μm Power stability* (dB)	FLS-132A 1310 ± 20 ≤ 5 -7 -7 -7	1550 ± 20 ≤ 5 -7 -7 -7	1310 ± 20 1550 ± 20 ≤ 5/5 -7/-7 -7/-7 -7/-7	FLS-136A 1310 ± 20 1550 ± 20 ≤ 5/5 -8/-8 -8/-8 -8/-8	2

#### General Specifications-FOS-120A and FLS-130A

Size (H $\times$ W $\times$ D)	22.2 cm $\times$ 10.3 cm $\times$ 5.9 cm	$(8 \ ^{3}/_{4} \text{ in} \times 4 \ ^{1}/_{16} \text{ in} \times 2 \ ^{1}/_{4} \text{ in})$	
Weight			
unit	0.6 kg	(1.4 lb)	
shipping	1.8 kg	(4 lb)	
Temperature	-		
operating	-10 °C to 50 °C	(14 °F to 122 °F)	

**Standard Accessories**User Guide, carrying case, 9 V battery, AC adapter, protective holster, shoulder strap and Certificate of Compliance.

#### **Laser Safety**

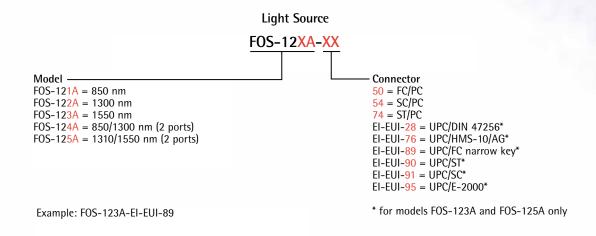
21 CFR 1040.10 and IEC-60825-1

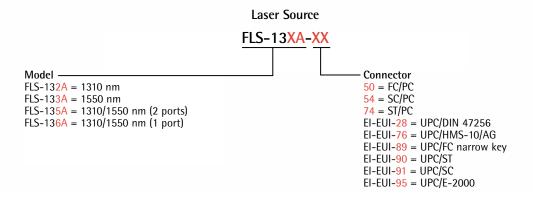
CLASS 1 LASER PRODUCT CLASS 1 LED PRODUCT

#### Notes

- 1. At 23 °C.
- 2. FWHM = Full width at half maximum.
- 4. For a temperature stability of  $\pm$  1 °C.
- 5. rms = root mean square.

#### **Ordering Information**





#### Find out more about EXFO's extensive line of high-performance portable instruments by visiting our Web site at www.exfo.com



Example: FLS-135A-EI-EUI-89



UNIVERSAL TEST SYSTEM

- OTDR • OLTS • ORL • Switch
- PMD

Optical Fiber

 Chromatic Dispersion Analyzer Multiwavelength Meter

**DWDM Test Systems** 

Protocol • 10/100 and Gigabit Ethernet

_	30NL1/3011 (030 to 0C-132C)
•	SDH/PDH (64Kb/s to STM-64c)

CORPORATE HEADQUARTERS	465 Godin Avenue	Vanier (Quebec) G1M 3G7 CANADA	Tel.: 1 418 683-0211 . Fax: 1 418 683-2170
EXFO AMERICA	1201 Richardson Drive, Suite 260	Richardson TX 75080 USA	Tel.: 1 800 663-3936 . Fax: 1 972 907-2297
EXFO EUROPE	Le Dynasteur, 10/12 rue Andras Beck	92366 Meudon la Forêt Cedex FRANCE	Tel.: +33.1.40.83.85.85 · Fax: +33.1.40.83.04.42
EXFO ASIA-PACIFIC	151 Chin Swee Road, #03-29 Manhattan House	SINGAPORE 169876	Tel.: +65 6333 8241 . Fax: +65 6333 8242
EXFO CHINA	Beijing New Century Hotel Office Tower, Room 1754-1755	Beijing 100044 P. R. China	Tel.: +86 (10) 6849 2738 · Fax: +86 (10) 6849 2662
	No. 6 Southern Capital Gym Road		
TOLL-FREE (USA and Canada)	Tel.: 1 800 663-3936	www.exfo.com • info@exfo.com	

EXFO has made every effort to ensure that the information contained in this specification sheet is accurate. However, we accept no Lat of has induce very entire to ensure that the infiliation contained in this specification sheet is accurate. However, we accept no responsibility for any errors or omissions, and we reserve the right to modify design, characteristics and products at any time without obligation. Units of measurement in this document conform to SI standards and practices.

Contact EXFO for prices and availability or to obtain the phone number of your local EXFO distributor.

For the most recent version of this spec sheet, please go to the EXFO website at <a href="http://www.exfo.com/support/techdocs.asp">http://www.exfo.com/support/techdocs.asp</a> In case of discrepancy, the Web version takes precedence over any printed literature.

All names, trademarks, products and services mentioned are registered or unregistered trademarks of their respective owners.

