

EXFO FOT-920 Specs

Fiber-optic test and measurement equipment



MAXimizing Testing Efficiency

The FOT-920 MaxTester is a compact, portable test tool that stands up to virtually any field environment. It features a splashproof casing, durable shoulder strap, and long battery operating time. The backlit alphanumeric display quickly and easily shows you results and messages under any lighting conditions.

unit down after 15 minutes of

inactivity.



for each wavelength. If results exceed thresholds, an alarm and a highlighted value on the screen will inform you.

FOT-920 Equipment Highlights

The FOT-920 MaxTester is the result of more than a decade of research and development. We have integrated these six top-of-the-line products into a single powerful unit:

- Optical loss test set (OLTS)
- Power meter
- Dual light source
- Optical return loss (ORL) test set
- Talk set
- Visual fault locator



RS-232 interface VFL **Detector port** Transfer data to a PC or print Built-in 650 nm visual fault Compatible with almost every connector on the market; perto a portable printer. location. form manual power and loss testing efficiently. Talk set port For full-duplex voice communication. FASTEST port Headset port Transmit one or two wave-For hands-free talk set operalengths through a single port. tion.



Also, use this port to perform ORL measurements, send messages, and use the light source feature.

Benefits

Automated bidirectional testing

- · Checks bidirectional loss in installed couplers
- Detects network faults
- Checks connector quality at both ends
- · Eliminates most operator errors
- Substantially reduces testing time (two directions, two wavelengths, <30 seconds)
- Reduces training time

- **Dual-wavelength testing**
- Detects macrobends
- · Detects components such as WDM couplers and wavelength-specific amplifiers
- · Simplifies WDM system installations and tune-ups

The All-in-One Unit

Bidirectional, dual-wavelength testing

EXFO understands that your time is valuable; that's why the FOT-920 features the patented FasTesT system. FasTesT automatically measures single-fiber loss in both directions, at two wavelengths, and in less than 30 seconds. To speed up the reporting process, the FOT-920 stores all test results in its non-volatile memory; later, you can file test data according to your own cable identification scheme.

Professional reporting

For more extensive reports, including user and test location information, ToolBox 5 software (included) can be used to download, print, or store results on a computer hard drive.



Talk set communication

Fiber-optic talk sets are very useful for coordinating end-to-end testing between remote sites. The FOT-920 features an optional full-duplex digital talk set for crystal-clear voice transmission. If the talk set cannot be used, the unit can send pre-set or pre-programmed messages via the fiber under test.

Visual fault location

Perform end-to-end identification, or pinpoint breaks, bends, faulty connectors, splices, and other causes of signal loss over a distance of up to 5 km. At the exact fault location, the visual fault locator (VFL) creates a red glow that is visible through most yellow-jacketed fibers.

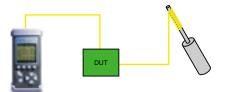
Optical return loss (ORL)

With widespread use of OC-48 and OC-192 transmission systems, bandwidth is essential. Flawless operation of high-data-rate systems depends on measurement and control of a critical parameter known as backreflection or optical return loss. ORL can affect transmissions by

- Destabilizing DFB laser sources
- Interfering with high-frequency analog signals
- Increasing the bit error rate (BER) in high-frequency digital signals

Measuring ORL with the FOT-920 is easy. Here's how:

- Select the ORL menu.
- Coil the fiber around a mandrel right before the device under test (DUT).
- Press the zero reference button.
- Coil the fiber around a mandrel immediately after the DUT and check the FOT-920 display for the measurement.



Wide-Ranging Compatibility



FasTesT, a fast automated dual-wavelength, bidirectional loss test, can be carried out with any two of the following products: FOT-920 MaxTester, loss/return loss automated test set, FTB-3920 MultiTest Module, and FOT-910 Automated Loss Test Set.



You can obtain crystal-clear voice communication using any two of the following products: talk set options of the FOT-920 MaxTester, FTB-1400 and FTB-3920 MultiTest Modules, as well as the VCS-20A Multi-Function Fiber-Optic Talk Set. The FCD-10B Clip-On Device can be clipped onto non-terminated fiber, for communication between two talk sets.

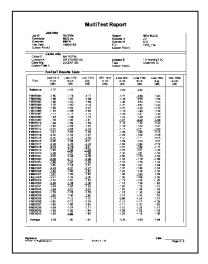
Data Management

With increasing fiber deployment in Telco and CATV networks, busy fiber installation companies sometimes hire subcontractors to perform installation jobs. But subcontractors need to provide test documentation to show that a job meets specifications.

Owner O :				B: TTT MAG				_
		1,000,1018	Adda .		1044, 1888 (desire the
atence	-1.02	-1.88		-0.82	-191			_
filter .	4.40	B.st.	dep.	A+9	0.4	Aug		Owap
TRACTING T	1.86	-1.76	-1.17	-1.11	11.00	1111		-
10071013	11.000	0.87	1.88	1.45	11.008	11.68		Report
nechola	11.00	10.00	1.00	1.44	11.64	15.54		
1807/014	-1.78	-1.88	-4.39	-4.25	-1.94	-1.48		THAT
neches	-1.89	1-1.84	T-1.91	-1.07	-1.54	-1.15		_
recirent	-1.81	-1.88	-1.04	-1.10	-1.29	-1.18	1	Date Pro
PROPERTY.	-1.72	-1.72	-1.24	-1.05	-1.21	-1.13	/	Martine a
100,000	-1.81	-1.88	-1.75	-1.22	-1.38	-1.28	1	_
NUMBER OF	-1.92	-1.98	-8.94	-1.94	-1.99	-1.64		

Our ToolBox 5 software will automatically set up test data in an easy-to-read and well-organized table.

Now, subcontractors who use the FOT-920 can produce quality documentation efficiently. Thanks to the data logging and management features of the FOT-920, users can archive results and download information through the RS-232 port to a PC for analysis and professional report generation.



Once the data has been downloaded, it is possible to write up customized, detailed reports to be submitted for the job.

The Complete Test Kit Solution

The FOT-920 MaxTester is part of EXFO's test kit series for all users of test and measurement instruments. These test kits are ideal for singlemode and multimode applications. Test kits offer a competitive measurement range, extreme ruggedness, and several key options, including a high-power detector and an RS-232 interface. All EXFO fiber-optic test kits contain accessories such as cleaning kits, AC adapters, test jumpers, and fiber-optic adapters. Test equipment and accessories are stored in a convenient carrying case.

For more information about our various test kits, please consult EXFO's Fiber-Optic Test Kit brochure.

Key test tools



Fiber-Optic Microscope (FOMS) Checks the endface of the connector ferrule; available at 200X or 400X magnification.



Visual Fault Locator (FLS-235B series) Checks system continuity by shining a visible light (635 nm or 670 nm) through connection flaws and cracked cables.



Live Fiber Detector (LFD-100) Checks for traffic, optical tones, and continuous signals without disrupting communication, and also displays power levels.



Cletop (FCC-02R) Cleans the endface of connectors.



OC-KIT-100

OC-KIT-100	 FOT-920: high-power germanium detector and return loss option, 1310/1550 nm source, universal adapter FLS-235B at 670 nm FOMS microscope 200x LFD-100 Live Fiber Detector Cletop connector cleaner
OC-KIT-134	 FOT-920: high-power germanium detector and return loss option, 1550/1625 nm source, universal adapter (optional germanium and InGaAs detector) FLS-235B series (635 nm or 670 nm) FOMS series (200x or 400x) LFD-100 Live Fiber Detector Cletop connector cleaner
OC-KIT-200	 FOT-920: high-power germanium detector and return loss option, 1310/1550 nm source, talk set, 1310 nm, VFL-XX FLS-235B at 670 nm FOMS microscope 400x LFD-100 Live Fiber Detector Optional FCD-10B Clip-On Device Cletop connector cleaner
OC-KIT-400	 Two FOT-920 high-power germanium detectors and return loss option, 1550/1625 nm source, universal adapter (optional talk set and VFL) Optional talk set and FOMS microscope

SPECIFICATIONS

Power meter ^{1,2,4}	FOT-922	FOT-922X	FOT-923
Detector type	Ge	GeX	InGaAs
Power range ² (dBm)	+10 to -68	+21 to -60	+4 to -70
Uncertainty ^{3,4}	±5%	±5%	±5%
Wavelength range (nm)	780 to 1625	780 to 1625	840 to 1650
Resolution [®] (dB)	0.01	0.01	0.01
Linearity ^{2,4,8} (dB)	±0.06	±0.06	±0.06

FasTesT/Source/ORL ¹	-12C	-12D	-23B	-23BL	-34BL°	-BR23BL	-BR34BL [®]
Emitter type	LED	LED	LED	laser	laser	laser	laser
Wavelengths (nm)	850 ±30/	850 ±30/	1310 ±25/	1310 ±25/	1550 ±25/	1310 ±25/	1550 ±25/
	1300 ±30	1300 ±30	1550 ±25	1550 ±25	1625 ±20	1550 ±25	1625 ±20
Output power (dBm)	>-23/>-19	>-20/>-21	>-25/>-30	>-3.5/>-5.5	>-5.5/>-5.5	>5/>6.8	>-7.0/>-7.0
Spectral width ⁷ (nm)	≤50/≤80	≤50/≤80	≤80/≤80	≤5/≤5	≤5/≤5	≤5/≤5	≤5/≤5
Stability (8 hours)4 (dB)	±0.15/±0.15	±0.15/±0.15	±0.15/±0.15	±0.1/±0.1	±0.1/±0.1	±0.1/±0.1	±0.1/±0.1
FasTesT range (dB)	41	44	39	60	60	60	60
FasTesT uncertainty ^₅ (dB)	±0.5/±0.5	±0.5/±0.5	±0.35/±0.5	±0.35/±0.5	±0.35/±0.5	±0.35/±0.5	±0.35/±0.5
ORL range ⁶ (dB)	_	_	—	_	_	65	65
ORL uncertainty ^{3,4} (dB)	_	_	_	_	_	±0.4	±0.4

Talk set option ^{1,4}	-T02C	-T02BL	-T03BL	
Emitter type	LED	laser	laser	
Wavelength (nm)	1300	1310	1550	
Dynamic range (dB)	30	45	45	

VFL option ^{1, 4}	
Emitter type	laser

Emitter type	laser
Wavelength (nm)	650 ±10
Output power (dBm)	-1

GENERAL SPECIFICATIONS

Size (H x W x D	0)	22.5 cm x 10.5 cm x 6 cm	8 ³ / ₄ in. x 4 ¹ / ₄ in. x 2 ¹ / ₄ in.		
Weight		1 kg	2.2 lb.		
Temperature	operating	–5 to 50°C	23 to 122°F		
	storage	–20 to 60°C	-4 to 140°F		
Storage capaci	ty	512 fibers			
Relative humidi	ity	0 to 95% non-condensing			
Power		- NiMH battery 8 hours (for light sc	purce and talk set)		
		- 9 V battery lasts 2 hours as backup			
- 6 hours to fully recharge when u			nit is off		

STANDARD ACCESSORIES

Instruction manual, AC adapter/charger, built-in NiMH batteries, 9 V alkaline battery, shoulder strap, Certificate of Calibration

NOTES

- 1. All specifications are for a temperature of 23°C/73°F with FC/PC connector unless otherwise specified.
- 2. At 1310 nm.
- 3. Uncertainty is function of the resolution and power level detected.
- 4. After a warm-up time of 20 minutes, followed by an offset nulling for the power meter.
- 5. When loopback/side-by-side reference is taken.
- 6. Specification taken at a temperature of 23°C/73°F with FC/APC connector.
- 7. As defined per Bellcore TR-TSY-000887, rms for lasers and FWHM for LEDs.
- 8. Resolution and linearity are functions of the power level detected.
- 9. Also available with 1625 nm laser only. See ordering information.

SAFETY

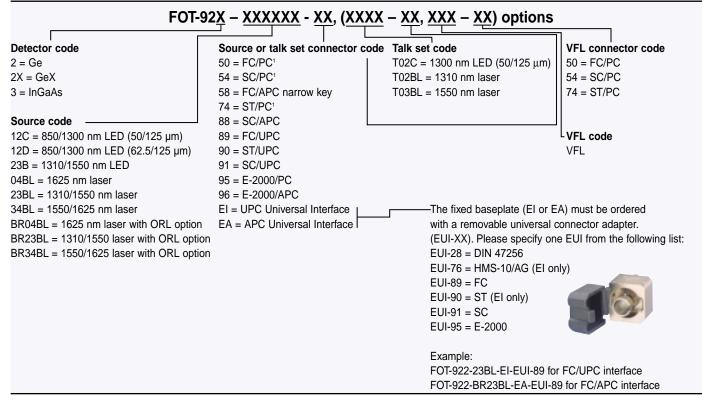
The emitter types for backreflection, FasTesT, light source, and talk set comply with 21 CFR 1040.10 and 1040.11, and comply with IEC 60825-1:1993+A1:1997. CLASS 1 LASER PRODUCT

CLASS 1 LED PRODUCT for IEC 60825 only

The VFL option of the FOT-920 is a class 2 laser product. Actual output power level may be lower than specified on label. Refer to "Specifications" for output power and wavelength combinations.



ORDERING INFORMATION



NOTES

1. For multimode sources only.

EXFO is certified ISO 9001 and attests to the quality of its products. These products are accompanied by a 12-month warranty and an excellent after-sales support service.

This device complies with Part 15 of the FCC Rules. Operation is subject to the following two conditions: (1) this device may not cause harmful interference, and (2) this device must accept any interference received, including interference that may cause undesired operation. EXFO has made every effort to ensure that the information contained in this brochure is accurate. However, we accept no responsibility for any errors or omissions, and we reserve the right to modify design, characteristics, and products at any time without obligation.

Contact EXFO for prices and availability or to obtain the phone number of your local EXFO distributor.



Authorized Representative



1 800 663-3936 info@exfo.com www.exfo.com

CORPORATE HEADQUARTERS 465 Godin Avenue, Vanier (Quebec) G1M 3G7 CANADA Tel.: (418) 683-0211 Fax: (418) 683-2170 EXFO AMERICA 1201 Richardson Drive, Suite 260, Richardson, TX, 75080, USA Tel.: 1 800 663-3936 Fax: (972) 907-2297 EXFO EUROPE Centre d'Affaires Les Metz, 100, rue Albert Calmette, 78353, Jouy-en-Josas, FRANCE Tel.: +33.1.34.63.00.20 Fax: +33.1.34.65.90.93 EXFO ASIA PACIFIC 151 Chin Swee Road, #3-29, Manhattan House, SINGAPORE 169876 Tel.: +65 333 8241 Fax: +65 333 8242