EXFO FTB-5240B Specs Provided by www.AAATesters.com

OPTICAL SPECTRUM ANALYZER III

5240B

FTB-5240/FTB-5240B





Patented design

DWDM System Monitoring: The Key to Success

With the increasing sophistication of communication networks comes the need for equally powerful test and measurement equipment designed to meet the challenges of DWDM. Whether testing involves manufacturing, installing and commissioning network fiber, or managing, maintaining, monitoring and troubleshooting performance elements, EXFO's FTB-5240* and FTB-5240B* Optical Spectrum Analyzers (OSAs) are ready to handle any situation. In addition, the FTB-5240B* OSA gives you the best of two worlds: the impressive specifications of a lab-quality instrument in a state-of-the-art, field-ready modular unit for fast, accurate and efficient fiber characterization.



KEY FEATURES

- Powerful DWDM Specifications: With excellent ORR, resolution bandwidth, wavelength range and dynamic range, the FTB-5240 OSA provides flexibility and power. With even better ORR and high resolution, the FTB-5240B is ready for the next generation of ultra dense WDM.
- Easy to Use: One-button operation. Automated functions are accessed through a simple, intuitive touchscreen interface. The graphical user interface provides easy access to menus and functions.
- Rugged Portability: Housed in a tough, lightweight magnesium shell and rubber-bumpered FTB-400 UTS, EXFO's OSA will survive bumps and drops in the field or from a lab bench.
- Best-in-Class ORR Option: The new FTB-5240B option provides unmatched accuracy for OSNR measurements, thanks to the best ORR in the industry: up to 40 dBc at 0.1 nm, 50 dBc at 0.2 nm and 55 dBc at 0.4 nm.**
- Internal Calibration: The new FTB-5240B has an internal reference light source that maintains wavelength uncertainty at ± 30 pm in the C+L band.
- External Calibration: Use an external source to recalibrate your OSA prior to test sessions and achieve wavelength uncertainty as good as ± 15 pm in the C+L band.



The right tool for today's DWDM challenge

Multitasking

The FTB-400 Universal Test System offers rapid, powerful multitasking with simultaneous acquisitions and post-processing. Combine up to seven single-slot field-interchangeable modules for hundreds of versatile combinations.

Combine the 3-slot FTB-5240 or FTB-5240B OSA and the 3-slot FTB-5320 Multi-Wavelength Meter in the FTB-400 UTS to certify signal quality by characterizing the entire DWDM network. Take advantage of the OSA's high OSNR, power accuracy and dynamic range combined with the multi-wavelength meter's high wavelength accuracy, in one single instrument.

Ruggedness and Optical Performance

Ready for the challenges of DWDM, the FTB-5240 or FTB-5240B OSAs are on the cutting edge of fiber-optic testing equipment. Of all the OSAs available with high-end specifications, EXFO has the only portable ones; and of all the portable OSAs, the FTB-5240B has the best specifications.

- * United States Patent No. 6,636,306 and equivalent in other countries
- ** Typical values

The ToolBox Advantage

EXFO's exclusive ToolBox software suite runs the test module applications on the FTB-400 Universal Test System. Easy-to-read graphics and clear instructions simplify testing and increase productivity in the field. All applications supported by the FTB-400 have a common graphical user interface.

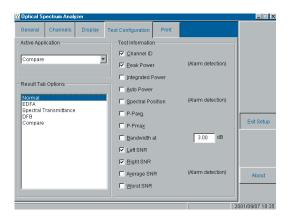
One-Button Testing

Simplify testing and stay on schedule with one-button testing and the FTB-5240's integrated software. If your deadline is tomorrow, the last thing you need is software that will slow you down. Turn on the unit and the last settings are ready for DWDM system characterization. Press Start. Within seconds, you receive your data.

EXFO's optical spectrum analyzer software suits all experience levels, from first-time users to DWDM experts. An experienced user can adjust default settings and override the Auto mode to fine-tune an acquisition or concentrate on a specific parameter.

User-Adapted Interface

Tailor EXFO's optical spectrum analyzer software to your individual work needs. Customize the results table to report only the parameters of interest. Define the columns in the results table to match your specific report needs. Set up all report parameters before testing begins.



DWDM System Analysis


Analyze systems with up to 512 channels in DWDM testing mode. View trace ID information, including all parameters in the active measurement, in the report window. Use tabs to gain quick access to functions and test results.

- Results tab: speed up reporting with this complete table of results.
- Measurements tab: isolate trace details using a set of markers and zoom functions.
- Alarm tab: track system behavior through a table of threshold alarm details.

Adjustable Scanning Range

Thanks to an adjustable wavelength scanning range, the FTB-5240 and FTB-5240B OSAs let test operators focus on a specific band. The result? Improved acquisition time and resolution. EXFO's OSA covers all telco bands and all potential optical supervisory channels (OSCs).

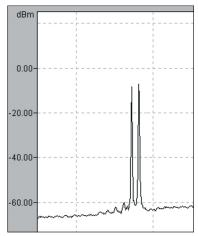




^{*} Typical values

Impressive Optical Rejection Ratio*

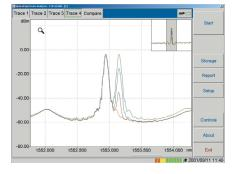
The FTB-5240 provides an optimal ORR specification, up to 40 dBc at 0.2 nm and 50 dBc at 0.4 nm from the peak. With the new FTB-5240B, ORR is unsurpassed, up to 40 dBc at 0.1 nm from the peak. You end up with the industry's most reliable, accurate OSNR measurements.



50 GHz channel spacing

Sharp Resolution Bandwidth

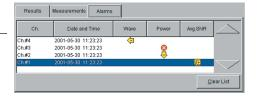
The FTB-5240B characterizes systems with 25 GHz, 50 GHz or 100 GHz channel spacing down to a wavelength uncertainty of \pm 0.030 nm. The FTB-5240B's typical resolution bandwidth of 0.033 nm allows the detection of very closely spaced channels, critical in DWDM testing. Wavelength uncertainty is assured with the internal reference and can reach \pm 15 pm with external calibration.



Automated Network Component Testing

The step-by-step procedure from the Application tab guides you through testing for a variety of network component types. Results are then displayed in a table customized for each application. The automated process includes assigned templates for the following frequent tests:

- EDFA
- Spectral Transmittance
- DFB Lasers
- Trace Comparison



Monitoring Optical Performance

Set upper and lower thresholds for power, wavelength as well as OSNR thresholds for every channel in the system. When limits are exceeded, the software generates, registers and tabulates alarms.

Clear-Cut Results. Quick

View a complete table of measurement data by accessing the Results tab. Default parameters are channel ID, central wavelength, peak power, and OSNR. You can also customize the table to focus on specific parameters.



		FTB-5240	FTB-5240B	
Spectral measurement				
Wavelength range (nm)		1250 to 1650	1250 to 1650	
Resolution bandwidth FWHM ^{2,3} (nm)		0.065	0.033	
Wavelength uncertainty ^{3,8} (nm)		± 0.05	± 0.03	
		± 0.015⁴	± 0.015⁴	
Wavelength repeatability ⁵ (nm)		± 0.003	± 0.003	
Wavelength linearity ³ (nm)	typical	± 0.01	± 0.01	
Amplitude measurement				
Dynamic range ³ (dBm)		18 ⁶ to -75 ⁷	18 ⁶ to -75 ⁷	
Power uncertainty® (dB)		± 0.4	± 0.4	
Optical rejection ratio³ (dBc)				
at 12.5 GHz (± 0.1 nm)	typical		40	
	minimum		35	
at 25 GHz (± 0.2 nm)	typical	40	50	
	minimum	35	48	
at 50 GHz (± 0.4 nm)	typical	50	55	
	minimum	45	50	
PDL at 1550 nm (dB)	typical	± 0.07	± 0.07	
	maximum	± 0.15	± 0.15	
Scanning time (s)		< 1.5 (35 nm span, full resolution, multi-peak analysis)		
ORL (dB)		> 35	> 35	

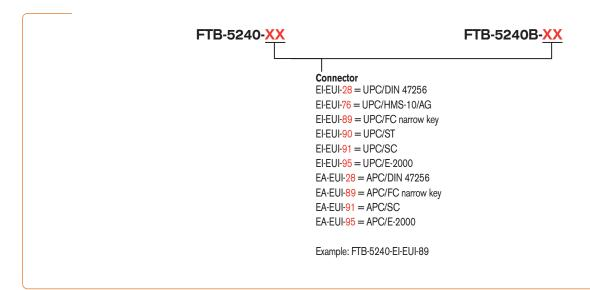
Notes

- 1. All specifications are for a temperature of 23 $^{\circ}\text{C} \pm 2 \,^{\circ}\text{C}$ with a FC/UPC connector unless otherwise specified, after warmup.
- 2. Full width at half maximum, typical.
- 3. Within the C and L bands.
- 4. After User Calibration in the same test session within 10 nm from each calibration point.
- 5. Over 1 minute Real mode.
- 6. Typical. Linearity may be degraded above + 15 dBm.
- 7. With averaging.
- 8. User calibration may be required.9. At 1550 nm, -10 dBm input.



Temperature			
operating	0 °C to 40 °C	(32 °F to 104 °F)	
storage	−20 °C to 50 °C	(-4 °F to 120 °F)	
Relative humidity	0 to 95 % non-condensing		
Connectors	EI (EXFO UPC Universal Interface)		
	EA (EXFO APC Universal Interface)		
Size (H x W x D) (module)	9.6 cm x 7.6 cm x 26 cm	(3 ³ / ₄ in x 3 in x 10 ¹ / ₄ in)	
Weight (module)	2.2 kg	(4.8 lb)	

ORDERING INFORMATION



Find out more about EXFO's extensive line of high-performance portable instruments by visiting our website at www.exfo.com.



Rugged Handheld Solutions

- OLTS
- Power meterLight source
- -Talk set



Optical Fiber

- OTDR
- ORL meter
- Switch

DWDM Test Systems

- -OSA
- PMD analyzerChromatic dispersion analyzer
- Multiwavelength meter

Transport/Datacom

- -10/100 and Gigabit Ethernet
- -SONET/SDH (DS0 to OC-192c)
- SDH/PDH (64 kb/s to STM-64c) - SAN

Corporate Headquarters > 400 Godin Avenue, Vanier (Quebec) G1M 2K2 CANADA | Tel.: 1 418 683-0211 | Fax: 1 418 683-2170 | info@exfo.com

		Toll	-free: 1 800 663.3936 (USA	and Canada) www.exfo.com
EXFO America	4275 Kellway Circle, Suite 122	Addison, TX 75001 USA	Tel.: 1 800 663-3936	Fax: 1 972 836-0164
EXFO Europe	Le Dynasteur, 10/12 rue Andras Beck	92366 Meudon la Forêt Cedex FRANCE	Tel.: +33.1.40.83.85.85	Fax: +33.1.40.83.04.42
EXFO Asia-Pacific	151 Chin Swee Road, #03-29 Manhattan House	SINGAPORE 169876	Tel.: +65 6333 8241	Fax: +65 6333 8242
EXFO China	Beijing New Century Hotel Office Tower, Room 1754-1755 No. 6 Southern Capital Gym Road	Beijing 100044 P. R. CHINA	Tel.: +86 (10) 6849 2738	Fax: +86 (10) 6849 2662

EXFO is certified ISO 9001 and attests to the quality of these products. This device complies with Part 15 of the FCC Rules. Operation is subject to the following two conditions: (1) this device may not cause harmful interference, and (2) this device must accept any interference received, including interference that may cause undesired operation. EXFO has made every effort to ensure that the information contained in this specification sheet is accurate. However, we accept no responsibility for any errors or omissions, and we reserve the right to modify design, characteristics and products at any time without obligation. Units of measurement in this document conform to SI standards and practices. Contact EXFO for prices and availability or to obtain the phone number of your local EXFO distributor.

For the most recent version of this spec sheet, please go to the EXFO website at http://www.exfo.com/specs

For the most recent version of this spec sheet, please go to the EXFO website at http://www.exfo.com In case of discrepancy, the Web version takes precedence over any printed literature.





