FiTeL S153A V2 Fusion Splicer Specs Provided by www.AAATesters.com

SPLICERS S153A VER.2 CFriendly

Hand Held Active Alignment Splicer

SI53A ver.2 NEW features

The S153A Active 3 Axis Cladding Alignment Fusion Splicer has been enhanced and updated to version 2. The battery is automatically charged internally when connected to AC mains power even during operation. The new illumination lamp lights up a wide area around the V-grooves and helps operation in low light environment. The redesigned and strengthened heater simplifies the protection sleeve loading process.

Features and applications


S153A is the first choice for low cost field splicing equipment. The Active V-Groove technology used on the S153A delivers low loss splices with ease while eliminating common Fixed V-Groove splicing errors.


> Using the rugged metal body, the S153A is designed to endure harsh operating conditions by improving shock/impact resistance with rubber pads embedded on 4 corners of the splicer body. It also achieves water resistance compliant to IPX2 and dust resistance compliant to IP5X.

> Another key feature of the S153A is the significantly reduced operation time. Protection sleeve shrink time is mere 25 seconds, while splicing requires only 9 seconds. Power saving technology used in these machines allows up to 200 splicing cycles (splicing and heating) with 2 built in rechargeable batteries.

> By combining ease of use, improved speed, precision, durability and portability, the S153A Fusion Splicer becomes your first choice for a versatile low cost splicer with a wide range of applications.

FURUKAWA ELECTRIC











Key features

- Internal battery charging
- Illumination lamp lights up a wide area around V-grooves
- User friendly LCD display offers 4 different X/Y image layouts
- Simplified splice result indicator red / green icon
- Active V-groove, More Reliable than conventional Fixed V-groove machines
- Rugged and compact hand held design to endure harsh environmental conditions
- Fast splice (9 sec) at super low loss and Fast Heating (25 sec)^{*1}
- 200 cycles (Splicing & Heating) with Internal batteries*2
- Splice programs available for All METRO/LAN/FTTx fibers including ultra bend-insensitive fibers (e.g. EZ-Bend[™])
- Splicer is compatible with the Seikoh Giken and Diamond Spliceon-connector (SOC)
- Easy maintenance electrode replacement/mirror free alignment system
- Easy Software upgrade via the Internet
- Simplified program fusion and heater programming
- Easily exchanged fiber holder systems (Tight holder/Removable fiber holder/ SOC holder)
- PC interface software to allow user manage splicing programs and results
- Auto-start heater oven option
- Improved GUI enhancing ease-of-use
- Large memory for storing 2,000 splice records and last 100 splice result images
- RoHS compliant
- *1 By using semi-auto mode for splicing and pre-heating mode for heating.
- *2 By using 2-batteries, semi-auto mode for splicing and regular mode for heating.

Under Tough Environment

S153A passed criteria as below *3;

Drop Resistance 76 cm Drops from 5 different angles



Water Resistance







Dust Resistance IP5X rating dust proof *5



- *3 Above tests were performed at Furukawa Electric Co., Labs, and do not guarantee that the machine will be undamaged under these conditions.
- *4 IPX2 rating drip proof means that the machine can be exposed to 3 mm/min drip from 4 different angles with 15° tilt for 2.5 min each and still functions.
- *5 IP5X rating dust proof means that the machine can be exposed to dust particles with a diameter of 0.1 to 25 μm for 8 hours and still functions.



Applicable Fibers	SM (ITU-T G.652), MM (ITU-T G.651), DSF (ITU-T G.653), NZD (ITU-T G.655), BIF/UBIF (Bend insensitive fiber, ITU-T G.657)		
Cladding Diameter	80~150 μm		
Coating Diameter	100~1,000 μm		
Fiber Cleave Length	5~16 mm		
Average Splice Loss	SM: 0.04 dB, MM: 0.02 dB, DSF: 0.06 dB, NZD: 0.06 dB		
Splice Time	9 seconds (semi-auto mode) 11 seconds (regular mode)		
Heat Time	25 seconds*6 (S922: 40 mm Sleeve, S921: 60 mm Sleeve) (Pre-heat mode) 31 seconds*6 (S922: 40 mm Sleeve, S921: 60 mm Sleeve) (regular mode)		
Splice Programs	Max. 150		
Heat Programs	Max. 18		
Automatic Heating Start	Available		
Applicable Sleeves	20/40/60 mm		
Fiber Holding	Tight holder (Loose tube applicable) or Removal Fiber Holder System		
Tension Test	1.96 N		
Return Loss of Splice	60 dB or greater		
Fiber Image Magnification	76X, 235X		
Splice Memory	Max. 2,000		
Image Capture Capacity	Last 100 images to be automatically captured + Up to 24 images to be stored permanently		
Dimension	127W × 199D × 105H mm (not including shock absorber) 159W × 231D × 130H mm (including shock absorber)		
Weight	1.7 kg (without battery) 2.1 kg (with two batteries)		
Monitor	3.5" color LCD monitor		
Data Output	USB ver.2.0 mini		
Battery Capacity	Typical 80 splice/heat cycles with single battery ^{*7} Typical 200 splice/heat cycles with 2 batteries ^{*8}		
Altitude	5,000 mh		
Wind Protection	Max. wind velocity of 15 m/s.		
Operating Temperature	-10 to +50°C (0 to 95% Relative Humidity [Non-Condensing])		
Storage Temperature	-40 to +60°C (0 to 95% Relative Humidity [Non-Condensing])		
Humidity	0 to +95% RH (non-condensing)		
Power Source	AC Input 100 to 240 V (50/60 Hz), DC Input 11 to 17 V without any change of hardware		

*6 The first heating after turning on the power can be longer than the usual heating time.
 *7 The number of the splicing and heating the machine can produce using a fully charged brand new battery at room temperature of 20°C, semi-auto mode for splicing and regular mode for Heating. Depending on the condition of the batteries and operation environment, the number can vary.

*8 The number of the splicing and heating the machine can produce using 2 fully charged brand new batteries at room temperature of 20°C, semi-auto mode for splicing and regular mode for Heating. Depending on the condition of the batteries and operation environment, the number can vary.

STANDARD PACKAGE					
Item	P/N	Quantity			
S153A Main Body	S153-A-A-0001	1			
Hard Carrying Case	HCC-01	1			
Battery Pack Depending on the package	S943B	1 or 2			
Spare Electrodes	S969	1pair			
AC Adaptor for S153A and S958C	S976A	1			
AC Cable Cord	—	1			
Electrode Sharpener	D5111	1			
8 Cleaning Brush	VGC-01	1			
Tool case	TCC-01	1			
User Manual	FTS-B409	1			










Item	P/N	Quantity
Soft Carrying Case	SCC-01	1
Battery Charger	S958C	1
AC Adaptor for S958C	S977A	1
Ocoling Tray	CTX-01	1
S Angled Stand	AGS-01	1
Working Belt	WBT-01	1
🛛 USB Cable	USB-01	1
3 Car Cigarette Cable	CDC-01	1
O Tripod Adapter	TPA-01	1
 Tight Holder 16 mm Cleave length 10 mm Cleave length 	S712T-016 S712T-010	1pair 1pair
 Removal Fiber Holder 160 μm coating diameter fiber 250 μm coating diameter fiber 500 μm coating diameter fiber 900 μm coating diameter fiber Loose Tube Fiber (Left side) Loose Tube Fiber (Right side) 	S712S-160 S712S-250 S712S-500 S712S-900 S712S-LT-L S712S-LT-R	1pair 1pair 1pair 1pair 1 1
SOC Holder <pre><for ferrule=""> Seikoh Giken FC/SC connector (9 mm) Seikoh Giken FC/SC connector (5 mm) Seikoh Giken LC connector (9 mm) Seikoh Giken LC connector (5 mm) Diamond E-2000[™]/F-3000[™] LC/SC connector <pre><for cordage=""> Seikoh Giken Cordage (5 mm) Seikoh Giken Cordage (9 mm) Diamond Cordage (5 mm cleave, 1.8~3 mm cordage) <pre><tool> Diamond Mount</tool></pre></for></pre></for></pre>	S712C-SGS9-L S712C-SGS5-L S712C-SGL9-L S712C-SGL5-L S712C-DM25-L S712C-SGC5-R S712C-SGC9-R S712C-DMC5-R WTX-01	1 1 1 1 1 1 1 1
Smart Fuse Software Interface for Machine	SF-01	1







S Angled Stand in Action S -1 Working Belt in Action S -2 Working Belt in Action

ORDERING NUMBER FORM S153A-(X1)-(X2)

Category		Code	Remark
X1	Fiber Holder Type	1 2 3	16 mm Tight Holder S712T-016 10 mm Tight Holder S712T-010 Fiber Holder System
X2	Number of Battery Pack (S943B)	1 2	1 pack 2 packs

*9 Used for 400-500 μm cladding diameter fiber.

The Furukawa Electric Group strives to develop environmentally considerate products.



eFriendly Logo Mark This logo mark indicates that the products and services satisfy the standards of environmentally friendly products of the Furukawa Electric Group.



Our Group has configured the environmental management system at each of our plants worldwide, and acquired ISO14001 certification.

Contact Us:

Furukawa Electric Co., Ltd. **Head Office:** 2-3, Marunouchi 2-chome, Chiyoda-ku, Tokyo, 100-8322, Japan TEL: + 81 3 3286 3227 FAX: + 81 3 3286 3978 www.furukawa.co.jp comsales@ho.furukawa.co.jp

Europe: Furukawa Electric Europe, Ltd. 3rd Floor, Newcombe House 43-45 Notting Hill Gate, London W11 3FE U.K. TEL: + 44 20 7313 5320 FAX: +44 20 7313 5310 www.furukawa.co.uk splicers@furukawa.co.uk

North & South America: **OFS Fitel, LLC**

2000 Northeast Expressway Norcross, Georgia 30071, U.S.A TOLL FREE: +1 866 452 9516 TEL: +1 678 783 1090 FAX: +1 678 783 1093 www.ofsoptics.com splicers@ofsoptics.com

China: Furukawa Shanghai, Ltd. Beijing Branch

1001A, Full Tower, No.09 Dongsanhuan ZhongRoad, Chaoyang District, Beijing 100020, P.R. China TEL: + 86 10 8591 0608 FAX: +86 10 8591 0609 www.furukawa-sh.cn

South East Asia: Furukawa Electric Singapore

Pte. Ltd. 10 Anson Road, #25-08 International Plaza, Singapore 079903 Tel: + 65 6328 9870 Fax: + 65 6224 2362 comms@furukawa.com.sg

Export Control Regulations

The products and/or technical information presented in this publication may be subject to the application of the Foreign Exchange and Foreign Trade Act and other related laws and regulations in Japan. In addition, the Export Administration Regulations (EAR) of the United States may be applicable.

In cases where exporting or reexporting the products and/or technical information presented in this publication, customers are requested to follow the necessary procedures at their own responsibility and cost.

Please contact the Ministry of Economy, Trade and Industry of Japan or the Department of Commerce of the United States for details about procedures.

* Furukawa Electric reserves the right to improve, enhance, or modify the features and specifications of FITEL products without prior notification. * Company and product names appearing in this catalogue are registered marks or trademarks of respective companies.