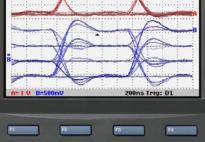
Fluke 190-104 Scopemeter Specs Provided by www.AAATesters.com



High performance handheld scopes BUILT TOUGH to keep up with you.

20 years of ScopeMeter[®] Test Tool Innovation

190 Series II ScopeMeter® Portable Oscilloscopes New 500 MHz



1/2 AUTO

190-502 SCOPEMETER



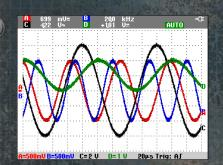


info@Fluke-Direct.com Fluke-Direct.com

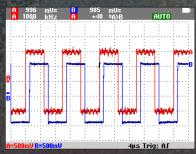


See more. Fix more.

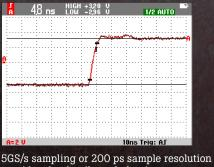




Compare waveforms and easily perform timing and amplitude measurements of 4 channels simultaneously.



500 MHz bandwidth and 5GS/s sampling can reveal signal noise and distortion that otherwise may go undetected.



provides the detail needed to inspect signal edge dV/dt or signs of destructive reflections.

ScopeMeter[®] portable oscilloscopes take you into territory where standard bench scopes can't go: where it's harsh, hazardous and dirty—without sacrificing any capabilities.

The Fluke 190 Series II ScopeMeter[®] oscilloscopes, with electrically isolated channels, are safety rated for industrial applications. These scopes combine rugged portability with the high performance of bench oscilloscopes to take you from troubleshooting microelectronics all the way into power electronic applications-from dc to 500 MHz.

Choose from two or four channel models with a wide range of bandwidth options. Fast sampling rates up to 5.0 GS/s, 200 ps resolution and deep memory of 10,000 samples per channel allow high-accuracy capture and display of waveform details, noise, and other disturbances.

Perform timing or amplitude related measurements on three phases or three-axis control systems, or simply compare and contrast multiple test points in a circuit under test. Features like TrendPlot™, ScopeRecord™, and Connectand-View[™] help you quickly diagnose industrial machinery, automation and process controls, and power electronics to minimize repair costs and downtime. These features make the oscilloscopes easy to use especially when diagnosing the most difficult problems like complex waveforms, induced noise, intermittent events and signal fluctuations or drift.

New Li-Ion battery technology keeps your scope on the job, all dav.

Fluke 190 Series II ScopeMeter test tools are available with two or four channels, 60 MHz to 500 MHz. Choose the model that's right for your application and budget.

Fluke-Direct.com 1.888.475.5235 info@Fluke-Direct.com



Rated all the way to CAT IV

ScopeMeter test tools are rugged solutions built for industrial troubleshooting. The new Fluke 190 Series II are doubleinsulated floating oscilloscopes safety rated for measurements in CAT III 1000 V/CAT IV 600 V environments.

Measure from mV to kV safely

Independent isolated inputs allow you to make measurements in mixed circuits having different ground references reducing the risk of accidental short circuits.

Conventional bench oscilloscopes without special differential probes and isolation transformers can only reference measurements to line power earth ground.

With standard probes that cover a wide application range from mV to kV, you're ready for anything from microelectronics to heavy-duty higher voltage electrical applications.

IP-51 rated for harsh environments

3

Rugged and shock-proof, ScopeMeter portable oscilloscopes are built for dirty, hazardous environments. With its sealed case, it can endure dust, drips, humidity and airborne pollutants. Every time you reach for ScopeMeter you can be confident it will work reliably wherever your work takes you. CAT IV CAT IV CAT II CAT II

FLUKE ®

| Overvoltage category | In brief | Examples |
|----------------------|---|--|
| CAT IV | Three-phase at utility connection, any outdoor conductors | Refers to the "origin of installation," that is, where low-voltage connection is made to utility power Electricity meters, primary overcurrent protection equipment Outside and service entrance, service drop from pole to building, run between meter and panel Overhead line to detached building, underground line to well pump |
| CAT III | Three-phase distribution, including single- phase commercial lighting | Equipment in fixed installations, such as switchgear and polyphase motors Bus and feeder in industrial plants Feeders and short branch circuits, distribution panel devices Lighting systems in larger buildings Appliance outlets with short connections to service entrance |
| CAT II | Single-phase receptacle connected loads | Appliance, portable tools, and other household and similar loads Outlet and long branch circuits Outlets at more than 10 meters (30 feet) from CAT III source Outlets at more that 20 meters (60 feet) from CAT IV source |
| CAT I | Electronic | Protected electronic equipment Equipment connected to (source) circuits in which measures are taken to limit transient overvoltages to an appropriately low level Any high-voltage, low-energy source derived from a high-winding resistance transformer, such as the high-voltage section of a copier |

 Table 1. Overvoltage installation categories. IEC 61010 applies to low-voltage

 (< 1000 V) test equipment.</td>

info@Fluke-Direct.com Fluke-Direct.com

Multiply your diagnostic powers

with the new Fluke 190 Series II Portable Oscilloscopes

Introducing the scopes with CAT IV rating

The first CAT III 1000 V/CAT IV 600 V rated, two- and four-channel portable scopes on the market, the new Fluke 190 Series II brings an unprecedented combination of performance and ruggedness into the field.

Take on new challenges in industrial machinery, automation and process controls, power conversion electronics Analyze timing and amplitude relationships of multiple signals simultaneously, easily compare

multiple signals simultaneously, easily compare and contrast waveform traces spotting irregularities with ease.

- For three-phase power applications like industrial motors and drives, UPS and inverters for wind energy, solar, and diesel locomotive controls for transportation
- For three-axis testing when you need to measure input, output and control signals simultaneously
- Power electronic devices with switching IGBT's produce pulses with fast, high voltage edges (dv/dt), the scope sample resolution is critical to accurately detecting edge rise-time and amplitude and the peak of any reflection.

The ultimate in portability

New high-performance batteries take advantage of Li-Ion technology to keep you going strong for up to seven hours. With the easy-access battery door you can make battery swaps fast.

USB connectivity makes it easy to capture and share waveforms

The new Fluke 190 Series II offers two USB ports, electrically isolated from measurement input circuits. Easily transfer data to a PC. Archive and share waveforms with OEMs, colleagues and support staff. Store waveforms, screen captures and instrument setups onto USB memory devices.

Learn more about ScopeMeter applications with the new Fluke 190 Series II.



FLUKE

1/2 AUTO

ZOOM

Go to www.fluke.com/ScopeMeterSeriesII

info@Fluke-Direct.com Fluke-Direct.com

1.888.475.5235

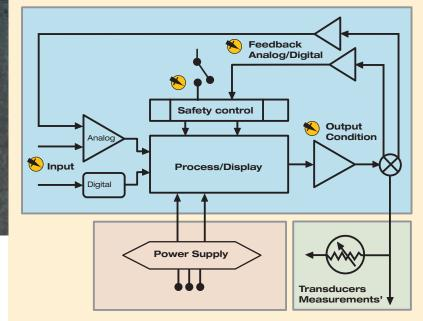
New 500 мнz





What could you do with ur channels?

Take multiple measurements simultaneously to track down the root cause of your most complex troubleshooting challenges.



Easily diagnose timing-related issues with multiple signals

- Real-time inspection of multiple related signals simultaneously
- Measure a combination of input and output signals and system safety interlocks and feedback loops

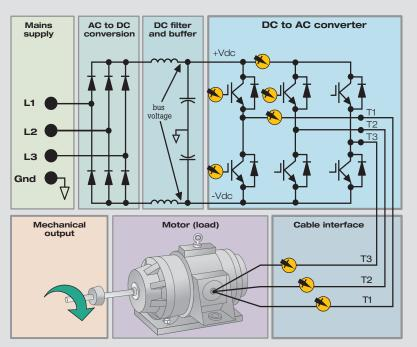
Find problems in industrial systems including:

- Circuit voltage/current overloading
- Attenuation/input impedance mismatch
- Signal fluctuation/drift
- Conditioning circuits signal integrity
- Test point verification for critical signals
- Input/output/feedback timing issues
- Induced noise and disturbances
- Random shutdowns/reset

Diagnose VSDs* or power inverters and converters

- · Harmonics, transients and loads in threephase power input
- Troubleshoot dc to ac converters for faulty control circuits or output IGBT gate stages
- Cable interface-test PWM output for reflections and transients
- · Accurately measure IGBT pulse edge risetime, amplitude and peak of relections
- Vpwm measurement to measure the effective voltage on drive outputs

For industrial electronics, four channels allow you to perform three-dimensional testing, measuring input, output and feedback signals simultaneously.



In three-phase systems like variable speed drives, UPS or back-up generators, use four channels to diagnose power input, dc to ac converters, or cable interface problems.

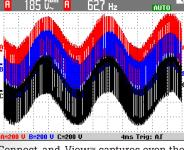
5 *Variable Speed Drive

info@Fluke-Direct.com Fluke-Direct.com 1.888.475.5235



Fluke ScopeMeter[®] test tools work harder to make vour iob easier

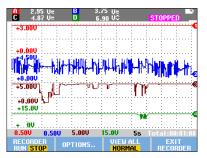
See what's happening with fast real-time high resolution sampling. ScopeMeter offers a sample rate of up to 5 GS/s with up to 200 ps resolution.



Connect-and-View™ captures even the most complex motor drive signals.

| - | | 1 + | auto 🍑 |
|--|--------------------------------------|----------------------|--------|
| | D3 MEASUREME | m√ | , ∠ |
| Measure : Ohms Continuity ▶ Diode 14 Temp | V ac V dc <mark>V ac+dc</mark> | A ac A dc A ac | |
| | | | CLOSE |

The built in multimeter provides convenient precision measurements.



Trend multiple measurements capturing signal intermittent events, signal drift or fluctuations.

Connect-and-ViewTM triggering for an instant, stable display

If you've used other scopes, you know how tricky triggering can be. If settings are incorrect, results can be unstable or



incorrect. Connect-and-View™ automatically sets up correct triggering by recognizing signal patterns. Without touching a button, you get a stable, reliable and repeatable display of virtually any signal including motor drive and control signals. It's especially fast and convenient when you're measuring a number of test points in rapid succession.

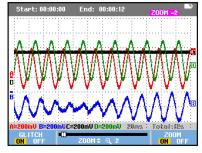
Built-in digital multimeter

Conveniently switch from waveform analysis to precise multimeter measurements using the built in 5000 count digital multimeter. Measurement functions include Vdc. Vac. Vac+dc, resistance, continuity and diode test. Measure current and temperature using suitable shunt, probe or adapter with wide range of scaling factors.

ScopeRecord[™] mode for high resolution waveform recording up to 48 hours

ScopeRecord[™] memory stores up to 30,000 or more data points per channel, capturing fast intermittents and glitches as short as 8 ns. (Two sets of multiplechannel recordings can be stored for later analysis.)

- Records events like motion profiles and UPS, power supply or motor start-up cycles
- With the Stop on Trigger mode, the ScopeMeter automatically recognizes a power failure and stores the waveform data preceding it



Capture high-resolution waveform details over extended period using ScopeRecord[™] mode.

TrendPlot[™] paperless recorder—records up to 22 days to help you find intermittent faults

The toughest faults to find are those that happen once in a while. These intermittents can be caused by bad connections, dust, dirt, corrosion, or simply broken wiring or connectors. Line outages, sags or starting and stopping of a motor can also cause a machine to stop. You may not be around when it happens, but the Fluke ScopeMeter will.

- Plot minimum and maximum peak values and average over time up to 22 days
- · Plot any combination of voltages, amps, temperature, frequency and phase for all inputs, all with time and date stamp to pinpoint faults



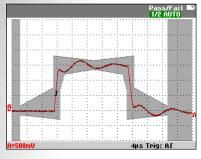
Fluke-Direct.com info@Fluke-Direct.com



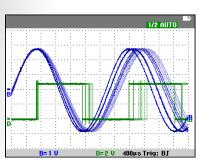
Conveniently store and transfer critical waveform data using isolated USB ports.

Persistence, FFT, mathematics and pass/fail waveform envelope testing

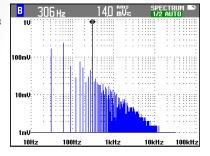
Pass/Fail testing of actual signal against a reference template.



Digital Persistence mode gives analog scope-like display of complex and



Frequency Spectrum shows an overview of frequencies contained in a signal.





Look back in time with automatic capture and display of last 100 screens

It's frustrating to see a one-time anomaly flash and miss it. Fluke ScopeMeter solves the problem by letting you look back in time with a touch of the replay button.

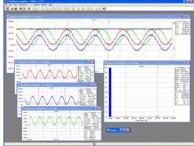
- In normal use, the instrument continuously memorizes the last 100 screens. As each new screen is acquired, the oldest is discarded.
- At any moment you can "freeze" the last 100 screens and scroll through picture-bypicture or replay as a "live" animation
- Use cursors for further analysis
- Advanced triggering lets you capture up to 100 specific events (Two sets of 100 captured screens with individual time stamps can be stored for later recall or downloaded to a PC or USB stick.)

Cursors and automatic waveform measurements

With 30 automatic measurements, cursors, and zoom, ScopeMeter will perform automatic power and Vrms measurements on specific portion of the waveform within a specified time span.

Time Stamp

Real-time clock allows you to find out when a specific event was recorded.



FlukeView[®] ScopeMeter software for documenting, archiving and analysis

Get more out of your ScopeMeter with FlukeView[®] ScopeMeter[®] SW90W Software for Windows.

- Documentation—transfer waveforms, screens and data to your PC for printing or importing data into a report
- Add text to ScopeMeter settings-give operators guidance when recalling settings
- Archive-create a library of waveforms for easy reference, waveform comparison, or pass/ fail testing
- Analysis—use cursors, perform spectrum analysis or export data to another analysis program
- · Connect to your PC with optically isolated USB port

info@Fluke-Direct.com Fluke-Direct.com 1.888.475.5235



A broad family of ScopeMeter® models

Choose the model that fits your applications and budget. Fluke offers the broadest range of bandwidths in portable oscilloscopes—from 20 MHz to 500 MHz.



ScopeMeter 190 Series II: Be prepared for anything in a CAT IV world with three-axis and three-phase testing.

- 190-XX4 model with four independent isolated inputs
- 190-XX2 models with two independent isolated scope inputs and DMM input
- Choose 60 MHz, 100 MHz, 200 MHz or 500 MHz bandwidth
- Fast sample rate: up to 5 GS/s with up to 200 ps resolution
- Single shot, pulse width and video triggering
- Deep memory: 10,000 point per trace waveform capture
- CAT III 1000 V/CAT IV 600 V, safety rated

- Up to seven hours of operation with highperformance Li-Ion batteries
- Battery door for conveniently swapping out batteries to extend usage time plus optional external charger
- Two isolated USB ports, for memory devices and PC connectivity
- Security slot to lock down instrument using standard Kensington[®] lock
- Plus all the standard features of ScopeMeter including TrendPlot[™], Connect-and-View[™] triggering and ScopeRecord[™]

ScopeMeter 120 Series: Three-in one simplicity for electrical or electromechanical troubleshooting.

- It's an oscilloscope, a multimeter and a paperless recorder in one affordable, easy-to-use instrument
- Dual input
- Up to seven hours of battery operation
- CAT III 600 V safety rated
- Automatic measurements
- Choice of 40 MHz or 20 MHz bandwidth
- Two 5,000 count true-rms digital multimeters
- Includes standard ScopeMeter features like Connect-and-View™ and TrendPlot™ recording
- Model 125 offers network bus health and power measurements for industrial systems testing



info@Fluke-Direct.com Fluke-Direct.com



| Industry applications | | | | | | | | | |
|---|---|---|------------------------|---|---|--------------------------|---|--|--|
| Industrial Technologies Electrical Electro- mechanical | | | Industrial Electronics | | | Electronic Field Service | | | |
| | | Process Automation Controls | | Power Electronic Controls | Medical Imaging | Avionics | A/V & Security Systems | | |
| Equipment | Switch Gear, Interlocks, Motors, Pumps, Fans, Furnaces, Presses, Mixers, Refrigeration | cks, Linear Motors, Sensors,Loop , Pumps, Pressure-Level- Controllers, Purnaces, Flow-Position Calibrated s, Mixers, Sensors, Gauges | | PLC's, Sensors, Transducers< Motion Controllers, Rotory Encoders, Scanners, Readers, Printers | nsducers< Variable tion Speed Drive throllers, Controllers, ory Uninteruptable coders, Power Supplies, nners, Solor Inverters, ders, Backup Power | | Flight line Navigation Systems, Communication systems, Radars, On board aircraft control systems | Retail security devices, Surveilance and monitoring equipment, RFID | |
| 120 Series: Ele | 20 Series: Electrical and Electromechanical Trouble | | ubleshooting | | | | | | |
| 123 | | | | | | | | | |
| 124 | | • | | | | | | | |
| Industrial Netv | Industrial Network Bus Health Troubleshooting | | | | | | | | |
| 125 | | • | • | | | | | | |
| 190 Series II: Industrial Electronics, Automation | | nics, Automation, | Process Control | Testing and Elect | ronic Field Servic | e | | | |
| 190-062 | | • | | | | | | | |
| 190-102 | | | • | | | | | | |
| 190-202 | | | | • | | | | | |
| 190-502 | | | | | • | • | • | • | |
| 190-104 | | | • | | | | | | |
| 190-204 | | | | • | • | • | • | • | |

Comprehensive selection guides will be available on the web and in the datasheet

Selection guide

| | 120 Series | | | 190 Series II ScopeMeter | | | | | |
|------------------------------------|------------|-----------|-----------|---------------------------|---------------------------|-------------|-------------|-------------|-------------|
| Features | 123 | 124 | 125 | 190-062 | 190-102 | 190-202 | 190-502 | 190-104 | 190-204 |
| Bandwidth (MHz) | 20 | 40 | 40 | 60 | 100 | 200 | 500 | 100 | 200 |
| Scope Inputs | 2 | 2 | 2 | 2 | 2 | 2 | 2 | 4 | 4 |
| Dedicated DMM | 2 | 2 | 2 | 1 | 1 | 1 | 1 | - | - |
| Dual Input Trendplot™ | • | • | • | • | • | • | • | - | - |
| Four Input Trendplot™ | - | - | - | - | - | - | - | • | • |
| ScopeRecord Mode | - | - | - | • | • | • | • | • | • |
| Automatic Capture & Replay Mode | - | - | - | • | • | • | • | • | • |
| Cursors | - | • | • | • | • | • | • | • | • |
| Zoom | - | - | - | • | • | • | • | • | • |
| Bus Health Test Mode | - | - | • | - | - | - | - | - | - |
| Advanced Power Measurements | | | • | • | • | • | • | • | • |
| EN61010-1 CAT III Safety Rating | 600 V | 600 V | 600 V | 1000 V | 1000 V | 1000 V | 1000 V | 1000 V | 1000 V |
| EN61010-1 CAT IV Safety Rating | - | - | - | 600 V | 600 V | 600 V | 600 V | 600 V | 600 V |
| Battery | 7 hr NiMH | 7 hr NiMH | 7 hr NiMH | 4 hr Li–Ion (8 hr Opt) | 4 hr Li-Ion (8 hr Opt) | 7 hr Li–Ion | 7 hr Li-Ion | 7 hr Li-Ion | 7 hr Li-Ion |
| Optical RS-232 | • | • | • | - | - | - | - | - | - |
| Isolated USB | Opt | Opt | Opt | • | • | • | • | • | • |
| Isolated USB Memory | - | - | - | • | • | • | • | • | • |

info@Fluke-Direct.com Fluke-Direct.com 1.888.475.5235



Ordering information

Models

| Fluke 190-502 | Color ScopeMeter, 500 MHz, 2 channels, DMM |
|-----------------|---|
| FLuke 190-502/S | Color ScopeMeter, 500 MHz, 2 channels, DMM with SCC-290 kit included |
| Fluke 190-204 | Color ScopeMeter, 200 MHz, 4 channels |
| Fluke 190-204/S | Color ScopeMeter, 200 MHz, 4 channels, with SCC-290 kit included |
| Fluke 190-104 | Color ScopeMeter, 100 MHz, 4 channels |
| Fluke 190-104/S | Color ScopeMeter, 100 MHz, 4 channels, with SCC-290 kit included |
| Fluke 190-202 | Color ScopeMeter, 200 MHz, 2 channels plus DMM/Ext.input |
| Fluke 190-202/S | Color ScopeMeter, 200 MHz, 2 channels plus DMM/Ext.input, with SCC-290 kit included |
| Fluke 190-102 | Color ScopeMeter, 100 MHz, 2 channels plus DMM/Ext.input |
| Fluke 190-102/S | Color ScopeMeter, 100 MHz, 2 channels plus DMM/Ext.input, with SCC-290 kit included |
| Fluke 190-062 | Color ScopeMeter, 60 MHz, 2 channels plus DMM/Ext.input |
| Fluke 190-062/S | Color ScopeMeter, 60 MHz, 2 channels plus DMM/Ext.input, with SCC-290 kit included |
| Fluke 125 | Industrial ScopeMeter (40 MHz) |
| Fluke 125/S | Industrial ScopeMeter (40 MHz) + SCC120 kit |
| Fluke 124 | Industrial ScopeMeter (40 MHz) |
| Fluke 124/S | Industrial ScopeMeter (40 MHz) + SCC120 kit |
| Fluke 123 | Industrial ScopeMeter (20 MHz) |
| Fluke 123/S | Industrial ScopeMeter (20 MHz) + SCC120 kit |
| | |

Optional accessories

Accessories for ScopeMeter 190 Series II

| C290 | Hard shell protective carrying case for 190 Series II |
|-----------|--|
| HH290 | Hanging Hook for 190 Series II instruments |
| SCC290 | FlukeView Software (full version) and C290 Carrying Case kit |
| VPS 510-R | Electronic Voltage Probe Set, 10:1, 500 MHz one set Red |
| VPS 510-G | Electronic Voltage Probe Set, 10:1, 500 MHz one set Grey |
| VPS 510-B | Electronic Voltage Probe Set, 10:1, 500 MHz one set Blue |
| VPS 510-V | Electronic Voltage Probe Set, 10:1, 500 MHz one set Green |
| S500 | Replacement Set of Probe Accessories for Fluke VPS500 series probes |
| VPS410-R | Industrial Voltage Probe set, 10:1, one set red |
| VPS410-G | Industrial Voltage Probe set, 10:1, one set grey |
| VPS410-B | Industrial Voltage Probe set, 10:1, one set blue |
| VPS410-V | Industrial Voltage Probe set, 10:1, one set green |
| VPS420-R | High voltage probe set 150 MHz, 100:1, CAT III 2000 V (1000 V to earth) |
| BC190 | Mains adapter/battery charger |
| EBC290 | External battery charger for BP290 and BP291 |
| TL175 | TwistGuard [™] safety designed Test Leads set (1 red, 1 black) |
| BP290 | Li–Ion battery pack, 2400 mAh |
| BP291 | Li–Ion battery pack, 4800 mAh |
| SW90W | FlukeView [®] ScopeMeter Software for Windows [®] |

Accessories for ScopeMeter 120 Series

| SCC120 | FlukeView [®] Software + Cable + Case |
|--------|--|
| PM9080 | Optically Isolated RS-232 adapter/cable |
| OC4USB | Optically Isolated USB interface cable |
| DP120 | Differential Voltage Probe |
| BHT190 | Bus Health Test break-out adapter for DB-9, RJ-45 and M12 connection systems |
| ITP120 | Optically Isolated External Trigger Input |
| SW90W | FlukeView» ScopeMeter Software for Windows® |
| C120 | Hard Shell Carrying Case |
| | |

. . .



Fluke 190 Series II instruments include a set of voltage probes (2 or 4 dependant on model), hanging strap, USB cable with mini-B connector, double capacity Li-Ion battery BP291, battery charger/power adapter BC190, a FlukeView demo package and user manuals on CD.

The 2-channel models come with two probes plus a set of TL175 test leads and a single capacity battery BP290.

SCC kit includes: Hard-shell carrying case, USB interface cable, and non demo version of FlukeView» for Windows[®] software.

Fluke. The Most Trusted Tools in the World.

Fluke Corporation PO Box 9090, Everett, WA 98206 U.S.A.

Fluke Europe B.V. PO Box 1186, 5602 BD Eindhoven, The Netherlands

For more information call: In the U.S.A. (800) 443-5853 or Fax (425) 446-5116 In Europe/M-East/Africa +31 (0) 40 2675 200 or Fax +31 (0) 40 2675 222 In Canada (800)-36-FLUKE or Fax (905) 890-6866 From other countries +1 (425) 446-5500 or Fax +1 (425) 446-5116 Web access: http://www.fluke.com

©2010-2012 Fluke Corporation. Specifications subject to change without notice. Printed in U.S.A. 9/2012 3801594C_EN Pub_ID: 11782-eng

info@Fluke-Direct.com

10

