

## Fluke Networks Etherscope Series II Specs

Provided by www.AAATesters.com

# **EtherScope™Series II**

Network Assistant

### With EtherScope Series II, you can:

- Solve gigabit Ethernet problems fast on copper and fiber optic networks test at Gigabit speeds with the full-duplex 10/100/1000 twisted pair interface or optional SX, LX or ZX optical fiber interface.
- View wireless networks add the 802.11 a/b/g wireless network analysis option to troubleshoot today's mixed wired and wireless networks. A full suite of tests including detailed information about RF signal strength, access point and client configurations, and network utilization.
- Discover switches fast locate available interfaces, active ports, MAC, IP, SNMP name, and link speed.
- Capture detailed network
   information locate, view, and store
   1,000 network devices in the on-board
   database. Drill down on any device to see
   its configuration, addressing, and status.
- Analyze data instantly pinpoint duplicate IP addresses, network misconfigurations, frame errors, collisions, high-utilization segments, and cable problems.
- Identify vital network stats view Ethernet utilization, collisions and errors. Use the data to fine tune your network.
- Monitor client access troubleshoot the cause of 802.1X security authentication, dynamic addressing and WLAN association problems.
- Measure performance the Internetwork Throughput Option (ITO) enables IP performance testing for deployment and maintenance of enterprise networks.
   Verify the available bandwidth between two points in a network or simulate the impact of additional network users or applications.
- Grab and go easy to use and carry, featuring a small, lightweight ruggedized platform, a bright color touch-screen, intuitive user interface and context sensitive help.

You are working on one of many top-priority projects when you get the call.

The network is down. Your company looks to you to bring its business-critical network back up quickly.

There's no time to waste. You grab your trusted assistant and rush off to solve the problem, confident you have the essential set of tools you need to analyze, isolate, and solve the problem... or at least prove it's not the network.











## Powerful vision into your network

Whether a copper, fiber optic or a wireless LAN, the EtherScope Series II Network Assistant delivers the information you need to quickly analyze, isolate and troubleshoot network problems. EtherScope excels at troubleshooting access network issues, with advanced diagnostics that simplify troubleshooting in switched environments. When problems require a visit to the user's work area, the switch closet or the equipment room, EtherScope is the portable tool you should bring with you. It is engineered to be small, lightweight and durable for field use. And it is packed with the features you need so you can leave your laptop PC back at your desk.

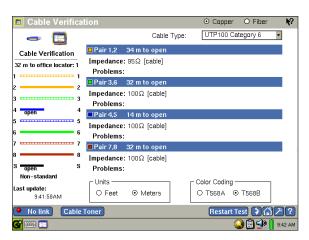
## Verify cabling infrastructure quality

High-performance cabling is the backbone of a high-speed network. Do not let simple cabling problems bring your network down. Several built-in tools, like TDR fault location, wiremap and digital toning, help you troubleshoot common cabling issues.

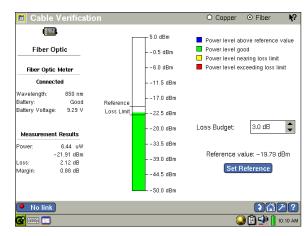
If your network includes gigabit links, you likely have multimode or singlemode fiber optic cabling. Verify the quality of these links by measuring the power from fiber optic NICS and the loss of optical fiber cables.

#### Infrastructure cabling

- UTP/STP wiremap
- Fault location
- Toning
- · Jack identification
- Fiber optic power/loss



Cable verification



Fiber optic power measurement

## Validate signaling and connectivity

A speed or duplex mismatch is a common cause of collisions and errors. Easily observe the link negotiation signaling of PC NICs and network devices.

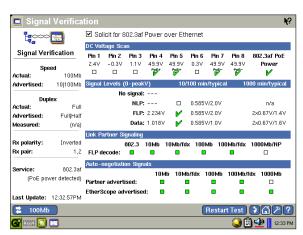
Emulate a powered device (PD) to troubleshoot problems with 802.3af Power over Ethernet (PoE) systems. Solicit and measure DC voltage on each pin.

# Connectivity and configuration

- Signaling
- PoE troubleshooting



Signaling



Power over Ethernet (PoE)





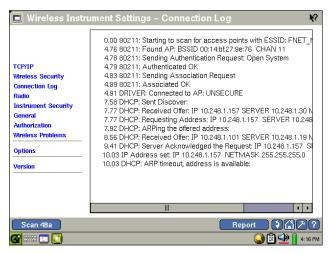
#### Observe association and authentication

Monitor and record the client-network connection process: association (if wireless), security authentication and dynamic IP addressing (DHCP). Isolate problems to identify what needs repair.

Supported authentication types include IEEE 802.1X (more than 10 EAP types) for LAN and WLAN and WPA and WPF for WLAN.

## Association and authentication

- WLAN association
- Security authentication
- DHCP addressing





Wireless association

802.1X authentication

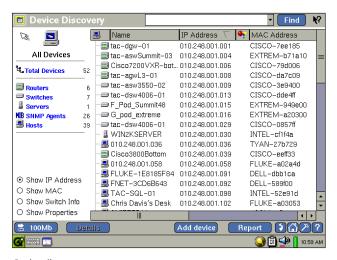
#### Discover what and where

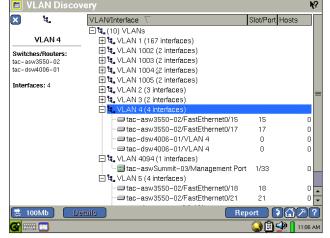
Discover up to 1000 devices automatically as soon as you connect to the network. Extract switch port/slot and VLAN information showing you where users are connected. Save time troubleshooting connection and congestion issues.

Managing VLANs has never been easier. See the switch interfaces that comprise each VLAN. In addition, "nearest switch discovery" speeds troubleshooting by identifying the slot and port to which you are connected while "network discovery" organizes devices by IP subnet and domain.

#### Discovery

- Devices and details
- Networks
- VLANs
- Switch interfaces and port stats
- Switch trace route





Device discovery

VLAN discovery





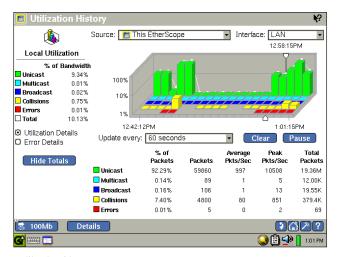
#### Monitor network health

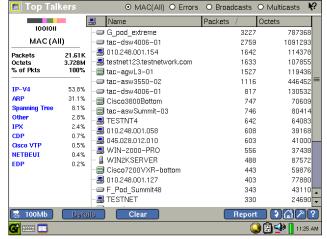
Identify capacity trends and needs. Switch port statistics and trending show steady and bursty traffic, allowing you and your staff to pinpoint problems quickly.

See who the top bandwidth users are at a glance. Select specific frame types such as errors, broadcasts or multicasts. Then see the traffic displayed by protocol, such as IPV4, ARP, spanning tree, IPX and others. Drill-in on suspicious activity, identify the source, and quickly solve the problem.

#### Health

- Switch port scanning
- Utilization history
- Protocol statistics
- Top talkers
- Key devices
- Problem log





Utilization history

Top talkers

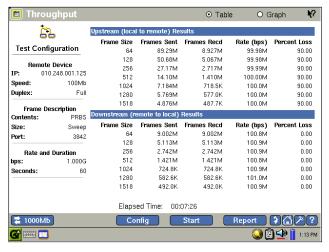
#### Measure network performance

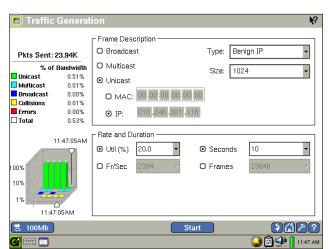
Test performance across your enterprise network. The Internetwork Throughput Option (ITO) enables IP performance testing for deployment and maintenance of enterprise networks. With this feature, you can verify the available bandwidth between two points in a network. Test at rates from 1 Kpbs to 1000 Mbps.

Understand how your network reacts to various stress levels. Simulate the impact of additional network users or applications by generating traffic.

#### Performance

- Internetwork throughput
- Traffic generation





Traffic generation

IT0





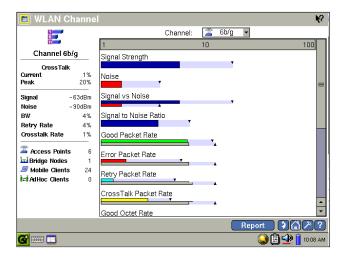
## 802.11 a/b/g wireless analysis

Ensure that your network is secure by performing periodic wireless network audits. With the wireless option enabled, scan both 2.4 and 5GHz frequencies, providing the visibility you need to identify, locate and disable rogue access points and unauthorized ad-hoc networks. Wireless EtherScope lists the security settings of all discovered wireless devices and alerts you to potential security problems.

Troubleshoot RF coverage and performance issues. Measure key performance metrics such as signal to noise ratio, utilization and retry rates for all a/b/g channels.

### Wireless 802.11 a/b/g

- Channel analysis
- Device discovery
- Network discovery
- Site survey
- Security scan
- Key devices





Channel scan

Security scan





#### Network reports

Document your network with XML-coded reports. Record network attributes, baseline performance, device inventory, a problem log, and switch-port statistics – all in web-viewable files.

#### Network maintenance

Built-in tools let you review and edit device configurations. EtherScope includes Telnet, SSH Telnet, terminal emulator, FTP, TFTP, CDP Port Reporter and a web browser so you can leave your notebook PC on your desk.

#### Diagnose problems from anywhere via the web

EtherScope fully supports secure remote access and control. So no matter where the problem is, all you need is an active web browser to diagnose remote locations – just ship an EtherScope to that location and instruct a person on the other end to simply plug it in to the local network.

#### **Future enhancements**

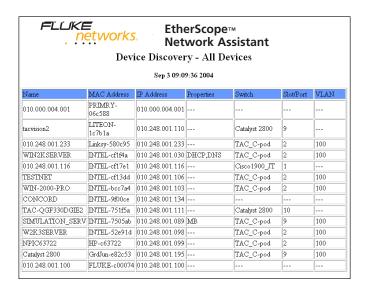
EtherScope is designed for the future, with a robust processor, plenty of memory, a forward-looking Linux® operating system and a software update procedure that is a snap. As your network and your troubleshooting needs evolve, EtherScope grows with you. Your investment in EtherScope will serve you for years to come.

#### **EtherScope™ Series II Pro LAN Vision Suite**

The EtherScope Series II Pro LAN Vision Suite gives you the fast troubleshooting power and portability of the EtherScope Series II Network Assistant. Teamed with OptiView™ Console and OptiView™ Protocol Expert, this suite provides portable network troubleshooting plus monitoring and protocol analysis capabilities.

OptiView Console network monitoring software quickly discovers and continuously monitors network devices while documenting their connectivity. With one look at the clearly organized data, you can quickly identify where the problem is and access the detailed information you need to resolve it quickly.

OptiView Protocol Expert software provides protocol analysis directly through the network interface card in the PC on which it is running. Its expert analysis feature pinpoints problems quickly and suggests corrective action. Extensive seven-layer decodes make it easy to identify and solve the toughest problems on switched segments.



Network reports



EtherScope Series II Pro LAN Vision Suite

## **Network SuperVision Gold Support**

Sign up for our Network SuperVision Gold Support plan and you'll enjoy privileges to protect and add value to your equipment. These include unlimited 24x7 technical assistance and an exchange unit at no cost in the event something happens to your unit. Support also includes web based training, unlimited access to the knowledgebase, product discounts and "members only" promotions.

See www.flukenetworks.com/goldsupport for details.





## **EtherScope Series II Network Assistant Specifications**

Dimensions  Display  LED indicators  Power  Battery  Battery life  External AC adapter/ battery charger  Ports  Communication and accessory ports  Network analysis port  Environmental and safer Operating temperature	0.86 kg (1.9 lb)  19.1 x 15.2 x 4.4 cm (7.5 x 6.0 x 1.75 in)  LCD touch screen, 640 x 480 pixels, TFT (active) color panel, touch pad  6 (including power LED)  Lithium Ion 7.2V DC (nominal), 4.2Ah, removable/rechargeable  4 hr typical, 10 hr in standby mode  AC input: 90 to 264 V ac, 48 to 62 Hz; 1.5 A DC output: 15 V dc, 1.2 A (isolated output)  1 USB, 1 PCMCIA/Cardbus (PC Card type II), 1 SFP cage, 1 Compact Flash (Card Type I/II), 1 DB-9 serial, headphone jack, microphone jack, Kensington lock receptacle  RJ-45 10/100/1000 BASE-T Ethernet (must be enabled)				
Display  LED indicators  Power  Battery  Battery life  External AC adapter/battery charger  Ports  Communication and accessory ports  Network analysis port  Environmental and safer Operating temperature	(7.5 x 6.0 x 1.75 in)  LCD touch screen, 640 x 480 pixels, TFT (active) color panel, touch pad  6 (including power LED)  Lithium Ion 7.2V DC (nominal), 4.2Ah, removable/rechargeable  4 hr typical, 10 hr in standby mode  AC input: 90 to 264 V ac, 48 to 62 Hz; 1.5 A DC output: 15 V dc, 1.2 A (isolated output)  1 USB, 1 PCMCIA/Cardbus (PC Card type II), 1 SFP cage, 1 Compact Flash (Card Type I/II), 1 DB-9 serial, headphone jack, microphone jack, Kensington lock receptacle  RJ-45 10/100/1000 BASE-T Ethernet (must be enabled)				
LED indicators  Power  Battery  Battery life  External AC adapter/ battery charger  Ports  Communication and accessory ports  Network analysis port  Environmental and safer Operating temperature	color panel, touch pad 6 (including power LED)  Lithium Ion 7.2V DC (nominal), 4.2Ah, removable/rechargeable 4 hr typical, 10 hr in standby mode AC input: 90 to 264 V ac, 48 to 62 Hz; 1.5 A DC output: 15 V dc, 1.2 A (isolated output)  1 USB, 1 PCMCIA/Cardbus (PC Card type II), 1 SFP cage, 1 Compact Flash (Card Type I/II), 1 DB-9 serial, headphone jack, microphone jack, Kensington lock receptacle RJ-45 10/100/1000 BASE-T Ethernet (must be enabled)				
Power  Battery  Battery life  External AC adapter/ battery charger  Ports  Communication and accessory ports  Network analysis port  Environmental and safer Operating temperature	Lithium Ion 7.2V DC (nominal), 4.2Ah, removable/rechargeable  4 hr typical, 10 hr in standby mode  AC input: 90 to 264 V ac, 48 to 62 Hz; 1.5 A  DC output: 15 V dc, 1.2 A (isolated output)  1 USB, 1 PCMCIA/Cardbus (PC Card type II), 1 SFP cage, 1 Compact Flash (Card Type I/II), 1 DB-9 serial, headphone jack, microphone jack, Kensington lock receptacle  RJ-45 10/100/1000 BASE-T Ethernet (must be enabled)				
Battery life External AC adapter/ battery charger Ports Communication and accessory ports  Network analysis port  Environmental and safer Operating temperature	removable/rechargeable  4 hr typical, 10 hr in standby mode  AC input: 90 to 264 V ac, 48 to 62 Hz; 1.5 A  DC output: 15 V dc, 1.2 A (isolated output)  1 USB, 1 PCMCIA/Cardbus (PC Card type II), 1 SFP cage, 1 Compact Flash (Card Type I/II), 1 DB-9 serial, headphone jack, microphone jack, Kensington lock receptacle  RJ-45 10/100/1000 BASE-T Ethernet (must be enabled)				
Battery life External AC adapter/ battery charger  Ports Communication and accessory ports  Network analysis port  Environmental and safer Operating temperature	removable/rechargeable  4 hr typical, 10 hr in standby mode  AC input: 90 to 264 V ac, 48 to 62 Hz; 1.5 A  DC output: 15 V dc, 1.2 A (isolated output)  1 USB, 1 PCMCIA/Cardbus (PC Card type II), 1 SFP cage, 1 Compact Flash (Card Type I/II), 1 DB-9 serial, headphone jack, microphone jack, Kensington lock receptacle  RJ-45 10/100/1000 BASE-T Ethernet (must be enabled)				
External AC adapter/battery charger  Ports  Communication and accessory ports  Network analysis port  Environmental and safer Operating temperature	AC input: 90 to 264 V ac, 48 to 62 Hz; 1.5 A DC output: 15 V dc, 1.2 A (isolated output)  1 USB, 1 PCMCIA/Cardbus (PC Card type II), 1 SFP cage, 1 Compact Flash (Card Type I/II), 1 DB-9 serial, headphone jack, microphone jack, Kensington lock receptacle  RJ-45 10/100/1000 BASE-T Ethernet (must be enabled)				
Ports Communication and accessory ports  Network analysis port  Environmental and safer Operating temperature	DC output: 15 V dc, 1.2 A (isolated output)  1 USB, 1 PCMCIA/Cardbus (PC Card type II), 1 SFP cage, 1 Compact Flash (Card Type I/II), 1 DB-9 serial, headphone jack, microphone jack, Kensington lock receptacle  RJ-45 10/100/1000 BASE-T Ethernet (must be enabled)				
Communication and accessory ports  Network analysis port  Environmental and safe operating temperature	1 SFP cage, 1 Compact Flash (Card Type I/II), 1 DB-9 serial, headphone jack, microphone jack, Kensington lock receptacle RJ-45 10/100/1000 BASE-T Ethernet (must be enabled)				
Network analysis port  Environmental and safe Operating temperature	1 SFP cage, 1 Compact Flash (Card Type I/II), 1 DB-9 serial, headphone jack, microphone jack, Kensington lock receptacle RJ-45 10/100/1000 BASE-T Ethernet (must be enabled)				
Environmental and safer Operating temperature	(must be enabled)				
Operating temperature					
temperature	ty				
	$0^{\circ}$ to +40 $^{\circ}\text{C}$ (32 $^{\circ}$ to 104 $^{\circ}\text{F})$ with up to 95% relative humidity				
Storage temperature	-20° to +60°C (-4° to 140°F)				
I .	Meets requirements of MIL-PRF-28800F for Class 3 equipment				
	CSA Canada and United States, CE, FCC Part 15 Class A, C-TICK N10140; UL and CSA approvals for universal AC adapter.				
EMC	Complies with EN61326, Class A, Criteria C				
Copper media (LAN/Pro	models)				
· ·	Unshielded twisted pair LAN cables (100 and 120 Ohm UTP), Foil-screened twisted pair LAN cables (100 and 120 Ohm ScTP)				
	1 to 305 m (3 to 1000 ft), accuracy dependent upon the cable type selected				
	$\pm$ [5% of reading + 1 m (3 ft)], with open, shorted, with wire map adapter, or terminated with reflection $\geq$ 20%				
Receive level	100 to 5000 mVp-p				
	500 to 4000 mVp-p				
(PoE)	Solicit for IEEE 802.3af PoE, measure DC voltage (mV) on each pin, remove solicitation				
Measuring terminated cal					
that are terminated into on a hub, switch or NIC.	ature tests the individual twisted-pairs of a cable most equipment vendor's Ethernet ports such as All cable tests other than WireView wire map and rational in the presence of datalink signal.				
Wiremapper/office locato	or compatibility				
	shorts, opens, and connector miswires. Compatible				
Fault tolerance The RJ-45 Ethernet conne	View wire map adapter/office locator.				

a maximum of 100 volts. The RJ-45 connection is not for connection of public telephone systems and should only be connected to the public phone  $\frac{1}{2}$ 

network through regulatory agency-compliant modem devices.

Fiber optic power meter (	(LAN/Pro models)					
The analyzer supports the Fluke Networks DSP-FOM optical power meter. Connection to the DSP-FOM is through the RF-45 Ethernet connection.						
Internetwork Throughput Option (option for LAN/Pro models)						
Compatible remote device	OptiView v4 Integrated Network Analyzer, EtherScope, EtherScope Series II, OneTouch Series II					
Frame content	All Os, all 1s, alternation 1s and Os, Pseudo Random Bit Sequence (PRBS)					
Frame size	64, 128, 256, 512, 1024, 1280, 1518, sweep of all sizes					
Rate (bps)	672 to 1000 M (max. rate using two EtherScopes)					
Duration (s)	1 to 64,800 (18hr)					
Results	Frames sent, received, rate and percent loss for both upstream and downstream directions					
Results format	Tabular, graphical, xml-based report					
Traffic generator (include	d with Internetwork Throughput Option)					
Traffic type	Broadcast, multicast or unicast					
Frame type	Benign Ethernet, Benign LLC, NetBEUI, Benign IP, IP/ICMP Echo, IP/UDP Echo, IP/UDP Discard IP/UDP Chargen, IP/UDP NFS, IP/UDP NetBIOS					
Frame size	64, 128, 256, 512, 1024, 1280, 1518					
Rate	Utilization (%): >0 - 100 Frames/second: 1 - 1488095					
Duration	Seconds: 1 – continuous Frames: 1 – continuous					
Wireless LAN Adapter Car	d (Wireless/Pro models)					
Specification compliance	IEEE 802.11a, 11b, 11g					
Certifications	FCC part 15, Telec, CTICK, ETSI, EN301893, EN60950					
Interoperability	WECA compliant					
Interface	32-bit Cardbus					
Outdoor operating range	Up to 515 m (1690 ft)					
Indoor operating range	Up to 85 m (279 ft)					
Data rate	802.11a: up to 54 Mbps 802.11b: up to 11 Mbps 802.11g: up to 54 Mbps					
Output power	18 dBm peak power					
Infrastructure mode	BSS					
Fiber Optic Transceiver (o	ption for LAN/Pro models)					
Ethernet rate	1000Mbps					
Туре	Small Form-factor Pluggable (SFP)					
Connector	Duplex LC					
Security						
Authentication types	LAN: 802.1X, WLAN: 802.1X, 802.11i, WEP, WPA, WPA2					

CHAP-V2, TTLSEAP-TLS

TLS, GTC, MD5, MS-CHAP-V2, LEAP, PEAP-GTC, PEAP-MD5, PEAP-MS-CHAP-V2, PEAP-TLS, TTLS-PAP, TTLS-CHAP, TTLS-MS-CHAP, TTLS-MS-CHAP-V2, TTLSEAP-MD5, TTLS-EAP-GTC, TTLS-EAP-MS-

EAP types





## **Ordering Information**

						_		
Model	10/100/1000 twisted pair	1000 Mbps fiber optic	802.11a/b/g wireless	ITO	띪	0VC—500	InterpretAir	Contents
ES2-LAN	•							LAN analyzer  Mainframe, rechargeable Li-Ion battery pack (installed), protective holster, carrying strap, AC adapter/battery charger, remote wire map (WireView #1), 64MB CompactFlash® card, patch cable, RJ-45 coupler, CD containing user manuals and other useful files, carrying case
ES2-LAN-SX	•	•						LAN analyzer, SX Fiber ES2-LAN plus SX Fiber Option
ES2-LAN-SX-I	•	•		•				LAN analyzer, SX Fiber, ITO ES2-LAN plus SX Fiber Option and Internetwork Throughput Option (ITO)
ES2-WLAN			•					Wireless LAN analyzer ES2-LAN plus Cardbus WLAN adapter (note: only wireless analysis enabled)
ES2-PRO	•		•					<b>LAN and Wireless LAN analyzer</b> ES2-LAN plus Cardbus WLAN adapter
ES2-PRO-I	•		•	•				LAN and Wireless LAN analyzer, ITO ES2-PRO plus Internetwork Throughput Option
ES2-PRO-SXLX-I/S	•	٠	•	•				LAN and Wireless LAN analyzer, SX and LX Fiber, ITO, accessories kit ES2-PRO plus SX Fiber Option, LX Fiber SFP, Internetwork Throughput Option (ITO), replacement battery, external battery charger, USB mini keyboard, WireView outlet IDs #2 - #6 and large carrying case.
ES2-PRO-PE	•		•		•			Pro LAN Vision Suite/PE ES2-PRO plus Protocol Expert software package
ES2-PRO-OVC	•		•			•		Pro LAN Vision Suite/OVC ES2-PRO plus OptiView Console 500 node software package
ES2-PRO-OVC/PE	•		•		•	•		Pro LAN Vision Suite EtherScope Pro LAN Vision Suite, includes ES2- PRO, Protocol Expert and OptiView Console 500 node software packages
ES2-PRO-INTAIR	•		•				•	LAN and Wireless LAN analyzer and InterpretAir WLAN Survey Software suite ES2-PRO plus InterpretAir WLAN Survey Software
ES2-PRO-IA-AA	•		•				•	LAN and Wireless LAN analyzer, InterpretAir WLAN Survey and AnalyzeAir Wi-Fi Spectrum Analyzer software suite
ES2-LAN-CIQ100	•							LAN analyzer and CableIQ 100 kit ES2-LAN plus CableIQ Qualification Tester



**Side Interfaces** – RS-232C serial port, USB port, microphone and headphone jacks, Kensington lock (opposite side).



**Top Interfaces** – 10/100/Gigabit twisted pair copper port, Gigabit Fiber SFP transceiver, CompactFlash® memory card and 802.11a/b/g WLAN adapter.

## **Options & Accessories**

Model	Option				
ES-WLAN-OPT	802.11a/b/g wireless upgrade option for all LAN-only models				
ES-LAN-OPT	10/100/1000 LAN upgrade option for all Wireless LAN-only models				
ES2-SX-OPT	SX Gigabit Fiber Option for all LAN-enabled models				
ES-ITO-OPT	Internetwork Throughput Option for all LAN- enabled models				
Model	Accessory				
ES2-SX	SX Gig Fiber SFP Transceiver (850nm VCSEL, replacement item)				
ES2-LX	LX Gig Fiber SFP Transceiver (1310nm FP laser, SX Fiber Option required)				
ES2-ZX	ZX Gig Fiber SFP Transceiver (1550nm DFB laser, SX Fiber Option required)				
ES-ACCY-KIT	Kit containing an EtherScope battery, external battery char- ger, AC charger and line cord, USB mini keyboard, WireView identifiers #2 - #6, and a larger carrying case				
DSP-FTK	Fiber optic test kit, 850nm and 1300nm LED source and 850/1300/1550 nm meter				
ES-BATTERY	Replacement battery				
ES-BATT-CHG	External battery charger				
WIREVIEW 2-6	Remote identifiers 2 – 6				
OPVS2-KB	Mini USB keyboard				
ES-WCARD	Replacement WLAN card (hardware only)				
DTX-ACUN	AC charger, universal				
OPV-POE	Power Over Ethernet adapter				
MT-8200-63A	IntelliTone 200 Probe				
MT-8200-53A	IntelliTone 100 Probe				
944806	Null modem cable (DB9)				

### N E T W O R K S U P E R V I S I O N

#### Fluke Corporation

P.O. Box 777, Everett, WA USA 98206-0777

Fluke Networks operates in more than 50 countries worldwide. To find your local office contact details, go to www.flukenetworks.com/contact.

©2005 Fluke Corporation. All rights reserved. Printed in U.S.A. 6/2006 2132021 D-ENG-N Rev C