




JDSU SmartClass ADSL Specs Provided by www.AAATesters.com

SmartClass[™] ADSL ADSL and IPTV Service Installation Tester



Key Features

- All-in-one tool for broadband services installation, including copper, ADSL 1/2/2+, IP data, and IP video testing
 - Fast and easy CableCheck copper test for ADSL2+: longitudinal balance, capacitance, DVOM, and loadcoil counter
 - Thorough ADSL analysis, including graphical bits-per-tone and SNR-per-tone
 - IPTV STB emulation and QoS testing for broadcast and VoD services
 - ADSL Through mode enables technician to analyze DSL statistics while viewing the IPTV stream
 - Full protocol suite to verify connectivity with ATM OAM F4 and F5, PPP, static and dynamic IP, DNS support, IP PING, TRACERT, HTTP, and FTP
 - Ethernet Terminal Equipment (TE) mode to quickly isolate customer premises equipment (CPE); Through mode to replace customer modem

The JDSU SmartClass ADSL is the ideal tool for the technician installing and maintaining asymmetrical digital subscriber line (ADSL) services. The tester enables the technician to test loop quality, verify ADSL signal and performance, and validate the customer's Internet connection with unprecedented ease and speed.

SmartClass ADSL provides a full set of copper tests that qualifies the customer loop for the delivery of newer services such as Internet protocol television (IPTV) including longitudinal balance, a key copper metric to ensure external noise and interference will not impact the quality of the IPTV streams with intermittent pixelization and other disruptive effects. Digital volt-ohm meter (DVOM), distance-to-short, leakage, opens/capacitance, and loadcoil counter tests guarantee the copper loop does not exhibit connection issues and that the quality of the copper pair is within allowed standards for ADSL2+ transmission in terms of loop length and isolation. The unique CableCheck sequence provides a very easy and fast method to qualify the copper loop for ADSL2+ services with a pass/fail indication and programmable thresholds. The full-featured ADSL tests quickly verify provisioned rates and quality, including up/down actual and max rates, margin, attenuation, capacity, TX power, errors, alarms, asynchronous transfer mode (ATM) optical amplifier module (OAM) and stats, Ethernet stats, and bipolar transistor (BPT) graphs.

In addition, the SmartClass ADSL supports the storage and retrieval of pre-set configurations and allows technicians to transfer results to a person computer using a universal serial bus (USB) connection. The instrument's features, including its rugged design and field-replaceable AA batteries, make it the essential ADSL installation tool.

ADSL and IPTV Overview

ADSL2+ has emerged as an IPTV-enabling technology of choice for network operators and services providers seeking new revenue streams and competitive positioning. At the same time consumers are signing up for multiple services in this very competitive environment expecting the best service quality, making it imperative that operators quickly and cost-effectively install ADSL2+ lines with the confidence that their complex triple-play services are working well.

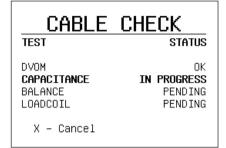
Delivery of ADSL services requires a single copper pair configuration of a standard voice circuit with an ADSL modem at each end of the line, creating three information channels—a high-speed downstream channel, a medium-speed upstream channel, and a plain old telephone service (POTS) channel for voice. Data rates depend on several factors including the length of the copper wire, the wire gauge, presence of bridged taps, and cross-coupled interference. The line performance increases as the line length is reduced, wire gauge increases, bridged taps are eliminated and cross-coupled interference is reduced or is canceled out by a good longitudinal balance characteristic of the copper wire. The modem located at the subscriber's premises is called an ADSL transceiver unit-remote (ATU-R), and the modem at the central office is called an ADSL transceiver unit-central office (ATU-C). The ATU-Cs take the form of circuit cards mounted in the digital subscriber line access multiplexer (DSLAM), while a residential or business subscriber connects their PC and ATU-R modem to a telephone outlet on the wall.

ADSL2 has been specifically designed to improve the rate and reach of ADSL largely by achieving better performance on long lines. ADSL2 accomplishes this by improving modulation efficiency, reducing framing overhead, achieving higher coding gain, improving the initialization state machine, and providing enhanced signal processing algorithms. ADSL2+ further improves on the ADSL2 standard by allocating additional spectrum for downstream data, dramatically improving the data rate over ADSL2 or ADSL.

With its improved downstream rates, ADSL2+ is the preferred technology to deliver IPTV. IPTV requires the installation of a set top box (STB) to decode the compressed video stream for both broadcast and video-on-demand (VoD) services. But transmitting IPTV streams through the network is far more challenging than other broadband services. Broadband applications other than IPTV (such as web browsing and file sharing) mainly use IP/TCP (Internet protocol/transmission control protocol) with acknowledgment that sent packets have been received and a retransmission, in case of lost packets. Unlike IP data services, IPTV is a highly compressed, real-time application, and lost video packets caused by intermittent problems with the transport or video stream can directly be visible to the user in the form of pixelization, blurring, and frame freezes. In addition, poor transaction quality (to receive program channels) and poor overall content quality may also occur, further impacting the customer experience.

	Video QoS	Video QoE Indicators
Video Quality Layers	Error Indicator Count	Picture: Blurring, Edge Distortion, Visual Noise Audio: Lip Sync, Drop Outs
	Continuity Error	
Content Quality	PCR Jitter	
Video Stream Quality	PSI Table Data (Error)	Pixelation, Tiling, Frame Freezes, Blue Screen
Transport Quality	RTP Packet Loss	
	RTP Packet Jitter	
Transaction Quality	RTSP Latency (VOD)	Service Accessibility, Channel Change Latency,
	IGMP Latency (BC-TV)	Pause, Play Latency, Service Latency





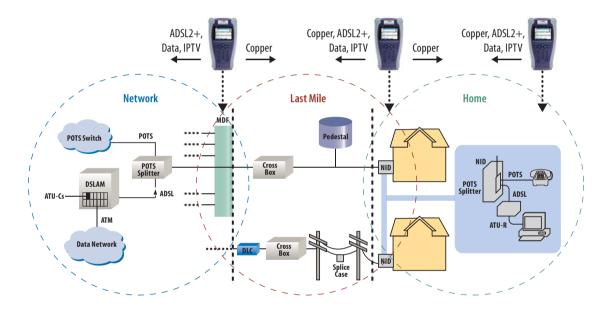
Measuring ADSL and IPTV Performance

The SmartClass ADSL can be used to verify service delivery at the provisioned bit rates and quality levels through a quick sync check at various points along the customer circuit (ATU-R, network interface device [NID], splice case, cross box, main distribution frame [MDF], DSLAM). If the tester cannot synchronize with the DSLAM, the SmartClass ADSL provides the copper tests needed to check the wire pair for service affecting faults, or in the worst case helps find a new serviceable pair. In addition to DVOM, the included capacitance (opens), longitudinal balance, and load coil counter tests help identify unique ADSL problems in the convenient CableCheck test sequence. If the delivered service is slower than expected, the SmartClass ADSL provides resistance and opens tests to verify the presence of service-affecting bridged taps or the balance test to assess noise immunity.

Separately, a poorly balanced copper wire will pick up noise that contributes to video packet loss (continuity errors). The copper wire can be checked using the SmartClass ADSL load coil counter to count the number of service-choking load coils on the line, as well as monitor for very high noise levels. The bits-per-tone and SNR-per-tone graphs are handy to correlate dips in performance with specific frequencies and crosstalk.

SmartClass ADSL also enables technicians to verify end-to-end IP connectivity with IP PING and traceroute. Other tests include the File Transfer Protocol (FTP) throughput test, to ensure the network supports the requested bandwidth, and the Hypertext Transfer Protocol (Worldwide Web Protocol) (HTTP) Web test, that identifies problems related to dedicated websites.

With the IPTV software option, technicians can quickly verify the availability of IPTV service and its required bandwidth. The quality of service (QoS) parameters, such as continuity error, program clock reference (PCR) jitter, and packet identifier (PID) map help indicate video stream quality problems. Content quality issues are determined by the error indicator count, transport quality metrics can be measured with the IP packet jitter and real-time transport protocol (RTP) packet loss features, and the "zap-time" presented by the Internet group management protocol (IGMP) or real-time streaming protocol (RTSP) latency judges the transaction quality.



6

Specifications

Configurations
ADSL Annex A
Cu-ADSL Annex A
ADSL
Standard Compliance, ADSL over POTS Modem
- ANSI T1.413-1998, Issue 2
– ANST 11.415-1996, ISSUE 2 – ITU-T G.992.1 Annex A (G.DMT)
- ITU-T G.992.2 Annex A (G.lite)
– ITU-T G.992.3 Annex A, L,M
– ITU-T G.992.5 Annex A (ADSL2+)
– ITU-T G.992.5 Annex L (RE-ADSL)
– ITU-T G992.5 Amendment 1
General Settings
– Auto Sync
- Auto or manual framing mode
Physical Layer Feature Support
 Actual and maximum bit rates capacity
– Noise margin
- Attentuation
– Modern state
– TX power
 Far vendor ID, revision
 Graphical display of BPT (bits-per-tone)
- Re-sync counter
– Graphical display of SNR (SNR-per-tone)
– Fast or interleaved
ADSL Errors – LOS (Loss of Sync)
– LOF (Loss of Frame)
- LOP (Loss of Power)
– CRC (cyclic redundancy check)
– HEC (header error correction)
– FEC (Forward Error Correction)
 Modem errors
PPP/IP Connectivity
– BRAS: PAP/CHAP
– IPCP
- NAT
– PPPoA, PPPoE, IPoA, IPoE, Bridged
- RFCs 2364, 2516, 1483, 2684
Through Modes
– Bridged Ethernet
- IPoE
- IPoA
- PPPoE
– PPPoA

AT	84
AI	IVI

AIM	
VCC scan: up to five VPI/VCIs	
OAM F4/F5 near and far loopbacks	
IP	
– MAC address	
– WAN/LAN status screens	
– GATEWAY/DNS screen	
- DHCP client on WAN and LAN	
– IP release/renew	
- DNS support WAN and LAN	
- DCHP server on LAN	
IP PING	
 – IP PING:TX/RX, received, delay 	
– PING count, PING size	
- PING to URL (DNS)	
- Remote PING monitor	
TRACERT	
– IP, name, hops, delay	
Web Test (HTTP)	
– URL	
– Download status	
– File size	
– Time	
– Rate	
FTP	
– URL/file	
- Connection status	
– Time	
– File size kb	
— Rate kbps	
DNS	
Configure up to three manual addresses	
Ethernet Statistics	
– RX/TX bytes	
– RX/TX frames	
– RX/TX errors	
– Collisions	
ATM Statistics	
 ATM OAM F4/5 near and far loopback count 	
– UP/DN good and idle cell count	
– Bad HEC cell count	
– Dropped cell count	
– TX/RX PDUs	
– TX/RX AAL bytes	

Test	Range	Resolution	Accuracy
AC Volts	0 – 300 Peak	1 V	$2\% \pm 1V$
DC Volts	0 - 300 (VDC + Peak	AC) 1 V	$2\% \pm 1V$
Resistance	e		
	0 – 999 Ω	1	2% ±2.5 Ω
	$1-9.99k\Omega$	10	2% ±2.5 Ω
	$10-99.9 \mathrm{k}\Omega$	100	2% ±2.5 Ω
	100 – 999 k Ω	1 k	2% ±2.5 Ω
	$1-9.9~\text{M}\Omega$	10 k	$6.5\%\pm2.5\Omega$
	$10-100\ \text{M}\Omega$	100 k	$6.5\%\pm2.5~\Omega$
Leakage			
	0 – 999 Ω	1	2% ±2.5 Ω
	$1-9.99k\Omega$	10	2% ±2.5 Ω
	$10-99.9 \mathrm{k}\Omega$	100	2% ±2.5 Ω
	$100-999k\Omega$	1k	2% ±2.5 Ω
	$1-9.9~\text{M}\Omega$	10k	$6.5\%\pm2.5~\Omega$
	$10-100\ \text{M}\Omega$	100k	6.5% ±2.5 Ω
Distance	to Short		
	0 – 30 kft/10 km	1 ft/1 m	
Capacita	nce/Opens		
	0 – 2,999 ft/999 m	1 ft/0.1 m	2.5% ±45 pF
	0 – 44.9 nF		
	3 kft/1 km - 66 kft/20	km 1 ft/0.1 m	2.5% ±45 pF
	45 nF – 1.04 µ		
DC Currer	nt		
	1 – 110 mA	1 mA	$\pm 2\% \pm 1 \text{mA}$
Longitud	inal Balance		
	35 – 70 dB	1 dB	2 dB
Load Coil	Counter		

0 – 27 kft/8230 m

up to 5

±1

Copper Test

- TX/RX AAL bytes
- TX/RX total error count

7

IP Video

- Modes - Terminate over ADSL2+ WAN interface Set Top Box Emulation - IGMPv2 emulation client - Single IP video stream - IGMP message status/decode status/error message - RTSP emulation client Service Selection Transport Stream - MPEG2-TS Broadcast: UDP/RTP - MPEG2-TS Video on Demand (VOD): UDP/TCP - ISMA Broadcast - ISMA VoD: UDP/TCP - UT Starcom Rolling Stream **Video Source Address Selection** - URL and Port Number QoS – TS PCR Jitter - IGMP Latency (Zap Time) - RSTP Latency (Zap Time) – TS Continuity Error Event Count - TS Error Indicator Set Count - TS Synchronization Errors Count Video Stream Data Rates - Connection Status – Total – Video – Audio
- Data

IP Packet Analysis

- Total IP packets RX count Max packet jitter – IP packet jitter - RTP packets lost, count - RTP OOS, count – RTP errors, count **PID Analysis** - PID number - PID type (video, audio, data) - PID description Signaling Protocol Message Decode - IGMP messages – RTSP messages **Test Access** - ADSL1, 2-wire I/F - ADSL 2, 2-wire I/F - ADSL 2+, 2-wire I/FIP packet analysis Standards - RFS-2236, IGMP – RFC-2326, RTSP - ISO (IEC 13818), video transport steam and analysis - ETSI TR 10-290 V2.1, video measurements - TFC-1483; 2684, ATM AAL5 - RFC-2364, PPPoAAL5

General

Languages		
– English, Chinese, Ge	erman, Ita	lian, Spanish, Portuguese
Power supply		
- 4 AA field-replaceable batteri		ries (NiMH and or Alkaline)
- Operating time: about 20 on/		/off cycles and tests on a full
charge, depending on usage and conditions		and conditions
 Auto power down 	(adjustabl	e)
 Charging time 3 to 	4 hours fo	or fast charge, overnight for
maximum charge a	and perfor	rmance
 AC line operation v 	ia externa	l adapter/charger
Permissible an	ibient 1	temperature
– Nominal range of ι	ise	−5°C (23°F) to +50°C (122°F)
 Storage and transp 	ort	-30°C (-22°F) to +60°C (140°F)
Humidity		
- Operating humidity	у	10% to 80%
Physical		
– Size (H x W x D)	230 x 120	0 x 50 mm (9.05 x 4.72 x 1.97 in)
 Weight, including b 	oatteries	< 1.1 kg (2.5 lbs
 Weight without ac 	cessories	0.6 kg/1.5 lb
— Display		240 x 160 monochrome display
CE Marked		

Ordering Information

Product Code	Description
CSC-DSLSIL-P2	ADSL Silver package complete (Annex A)
CSC-DSLGLD-P3	Copper and ADSL Gold Package complete (Annex A)
SCASWVIDEO	SmartClass ADSL IP Video Software Option

Packages include standard accessories, USB cable, and test leads.





Test & Measurement Regional Sales

NORTH AMERICA TEL: 1 866 228 3762 FAX: +1 301 353 9216 LATIN AMERICA TEL: +1 954 688 5660 FAX: +1 954 345 4668

ASIA PACIFIC TEL: +852 2892 0990 FAX: +852 2892 0770 EMEA TEL: +49 7121 86 2222 FAX: +49 7121 86 1222 www.jdsu.com/test

Product specifications and descriptions in this document subject to change without notice. © 2009 JDS Uniphase Corporation

30137426 007 0409 SCNONCU.DS.ACC.TM.AE April 2009