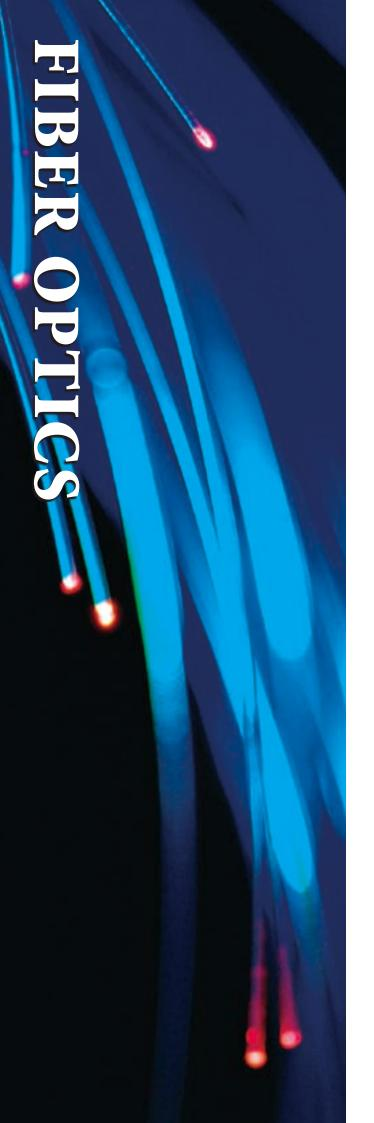


Fiber Optics Product Catalogue





The optical communication technology of the next generation will be of increasing importance and extremely diversified. SEIKOH GIKEN Co., Ltd. uses revolutionary technology that leads the world. Their optical communications Products have received international acclaim in every field.

CONTENTS

INTERCONNECT

FERRULE —	- 3
CONNECTOR —	- 5
ADAPTOR —————	17
JUMPER ————	19
SPLICE-ON CONNECTOR——	20
LENSED FIBER ————	21
FIBER ARREY ————	22
ATTENUATOR ————	23
INSTRUMENTS	
POLISHING MACHINE ———	27
POLISHING MACHINE ————————————————————————————————————	27 29
POLISHING HOLDER ————	29
POLISHING HOLDER ————————————————————————————————————	29 29
POLISHING HOLDER ————————————————————————————————————	29 29 29
POLISHING HOLDER ————————————————————————————————————	29 29 29 30
POLISHING HOLDER — POLISHING FILM — REPAIR POLISHING MACHINE — CLEANER — MICROSCOPE — —	29 29 30 31 33
POLISHING HOLDER — POLISHING FILM — REPAIR POLISHING MACHINE — CLEANER — MICROSCOPE — INTERFEROMETER — POLISHING MACHINE — POL	29 29 30 31 33

INTERCONNECT

FERRULE
CONNECTOR
ADAPTOR
JUMPER
SPLICE-ON CONNECTOR
LENSED FIBER
FIBER ARREY
ATTENUATOR



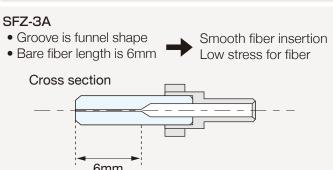
[Ferrule for Fiber Optic Connector]

- •High-quality and high-performance zirconia ceramic ferrules are offered through consistent production extending from material molding to machining and inspection
- •Using precision injection mold process provides high density molecular structure and near flawless surface ferrule
- For more details, please visit our web site http://www.seikoh-giken. co.jp/en/index.html to download the product specifications

ø2.5mm Zirconia Ferrule for Single Mode







U.S. Pat. No. 5,464,361

For SC and FC connectors

- · SZ-1A: Flat
- SZ-3A: Pre-radius
- SFZ-3A: Pre-radius & FUNNEL inner shape

ORDERING INFORMATION				
SZ-1A	а	þ	C	d
SZ-3A				
SFZ-3A				
Ex.)	\perp		, Д	Щ
SZ-3A	14	12F	8	OG

а	Flange I.D.	φ1.0mm	14
		125µm	125
b	Ferrule I.D.	125.5μm	12F
		126µm	126
С	Eccentricity	0.5μm or lessφ	8
d	Required		0G

ø2.5mm Zirconia Ferrule for Single Mode Angle PC



U.S. Pat. No. 5,140,660

For SC-APC and FC-APC connectors

SNZ: Conical shape

· SNZ-1A: Flat

· SNZ-3A: Pre-angle

SGZ: Step shape

· SGZ-1A: Flat

SGZ-3A: Pre-angle

ORDERING INFORMATION SNZ-1A a b SNZ-3A SGZ-1A SNZ-1A 14 12F 0

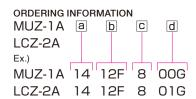
а	Flange I.D.	ф1.0mm	14
b Ferrule I.D.	125μm b Ferrule I.D. 125.5μm 126μm	125µm	125
		125.5µm	12F
		126µm	126
С	Eccentricity	0.5μm or less	0
d	Required		0G

ø1.25mm Zirconia Ferrule for Single Mode



MUZ-1A: for MU connector

- Complies with JIS C5983, IEC 61754-6 LCZ-2A: for LC connector
- · Complies with IEC 61754-20



а	Flange I.D.	ф1.0mm	14	
		125µm	125µm	125
b	Ferrule I.D.	125.5μm	12F	
		126µm	126	
С	Eccentricity	0.5μm or less	8	
٦	Required		00G MUZ-1A	
d			01G LCZ-2A	

ø1.25mm Zirconia Ferrule for Single Mode Angle PC



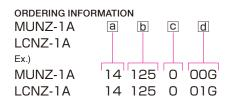
U.S. Pat. No. 6,886,990

MUNZ-1A: for MU-APC connector

- Conical shape ferrule for Angle PC application
- Applicable housing: SMU-CN1, SMU-CN2

LCNZ-1A: for LC APC connector

- Conical shape ferrule for Angle PC application
- Applicable housing: SLC-CN1, SLC-CN2




а	Flange I.D.	φ1.0mm	14						
	b Ferrule I.D.	125µm	125						
b		125.5µm	12F						
		126µm	126µm	126					
С	Eccentricity	0.5μm or less	0						
d	Degrained		Demined	Demined	Doguirod	Poguirod	Doguirod	Degrained	00G MUNZ-1A
u	H	equired	01G LCNZ-1A						

[SC Type Fiber Optic Connector]

- Equivalent to NTT specifications (SC)
- Complies with IEC 61754-4 and JIS C 5973
- Models meet Telcordia test specification GR-326-CORE are available
- Models satisfy Vertical Burning Test for Classifying Materials UL94V-0 are available
- Available precision crimping tool Part Number: MDTK-02-120G
- For more details, please visit our web site http://www.seikoh-giken. co.jp/en/index.html to download the product specifications

SC Housing for ø0.9mm Buffer Cable

SC Housing for ø2mm / ø3mm Cable



■SC *φ* 0.9mm

- Using plastic stop ring offering low cost, light weight and easy assembly
- Total length of 33mm is optimum for use inside system equipment and devices

	Part Number
For PC	SSC-P1511F3151G
For Angle	SSC-PN1811G3151G

■SC *φ* 2mm / *φ* 3mm

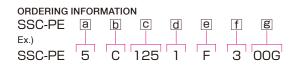
· Complies with Telcordia GR-326-CORE

	Part Number
ф2mm for PC	SSC-P25B1F30 * G
φ2mm with short boot for PC	SSC-P2S5D1F30 * G
ф2mm for Angle PC	SSC-PN28B1G30 * G
φ2mm with short boot for Angle PC	SSC-PN2S8D1G30 * G
ф2.4mm for PC	SSC-P45A1F30 * G
φ2.4mm for Angle PC	SSC-PN48A1G30 * G
ф3mm for PC	SSC-P35C1F30 * G
ф3mm for Angle PC	SSC-PN38C1G30 * G

SC Plug for PC



- · One-piece design for easy assembly
- · Pre-radius Zirconia ferrule enables easy polishing
- Plastic boot complies with Telcordia GR-326-CORE



а	Boot Color	Blue	5
		φ0.9mm (flame-resistant rubber)	1
b	Boot I.D.	φ0.9mm (plastic)	9
ו	D00t 1.D.	φ2mm (plastic)	В
		φ3mm (plastic)	С
	Ferrule I.D.	125µm	125
С	remule I.D.	126µm	126
d	Marking of Grip	SG/SSC-P	1
е	Cap	Blue	F
f	Package	Bulk	3
g		Required	00G

SC Plug for Angle PC



- · One-piece design for easy assembly
- Pre-angle Zirconia ferrule enables easy polishing
- Plastic boot complies with Telcordia GR-326-CORE
- · SSC-PNE: Conical ferrule type
- SSC-PGE: Step ferrule type

ORDERING INFORMATION							
SSC-PNE	а	b	C	d	е	f	g
SSC-PGE							
Ex.)	Щ	\perp		\perp	\perp	Д,	
SSC-PNE	8	В	125	11	G	3	00G

а	Boot Color	Green	8
		φ0.9mm (flame-resistant rubber)	1
h	Boot I.D.	φ0.9mm (plastic)	9
ט	D00t 1.D.	φ2mm (plastic)	В
		φ3mm (plastic)	С
	Ferrule I.D.	125µm	125
С	remule I.D.	126µm	126
d	Marking of Grip	SG/SSC-P	1
е	Сар	Green	G
f	Package	Bulk	3
g		Required	00G

[ST™ Intermateable Fiber Optic Connector]

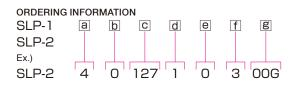
- •Intermateable with OFS ST connector
- Easy connection with bayonet housing
- Applicable to LAN systems and equipment

- Available precision crimping tool Part Number: MDTK-02-110G
- For more details, please visit our web site http://www.seikoh-giken. co.jp/en/index.html to download the product specifications

ST™ Plug for PC



- SLP-1: for Single-mode
- SLP-2: for Multi-mode



		Flat (SLP-1)	2
а	Ferrule Type	Pre-radius (SLP-1)	8
		Flat (SLP-2)	4
		ф3mm	0
b	Boot I.D.	ф0.9mm	1
		ф3mm + ф0.9mm	2
		125μm (SLP-1)	125
С	Ferrule I.D.	126μm (SLP-1)	126
		127μm (SLP-2)	127
d	Boot Color	Black	1
е	Marking of Body	SG	0
f	Package	BulkFlat (SLP-1)	3
g		Required	00G

[MU Type Fiber Optic Connector]

- Complies with IEC 61754-6 and JIS C 5983
- Models meet Telcordia test specification GR-326-CORE are also available
- Satisfies Vertical Burning Test for Classifying Materials UL94V-0 (excluding cap)
- Unique design for quick assembly while maintaining high performance
- •Satisfies MU connector intermateability test by NTT-AT
- Available precision crimping toolPart Number: MDTK-02-130G
- For more details, please visit our web site http://www.seikoh-giken. co.jp/en/index.html to download the product specifications

MU Housing for PC

MU Housing for Angle PC



■ MU Housing for PC

- Total length of 28mm is optimum for use inside system equipment and devices (SMU-C1)
- Use of plastic stop ring offers low cost, light weight and easy assembly (SMU-C1)
- Use of heat-shrink tube with adhesive offers compatibility with ø1.5~2mm cables (SMU-C2)
- Connect to MU Package Housing and our FA140 series high density MU plug attenuators (SMUJ-C1, SMUJ-C2)
- SMU-C1: for Ø0.9mm • SMU-C2: for Ø1.5~2mm
- SMUJ-C1: for ø0.9mm jack housing
- SMUJ-C2: for ø1.5~2mm jack housing


	Part Number
ф0.9mm	SMU-C1910C301G
φ1.5~2mm	SMU-C2920C301G
ф0.9mm Jack Housing	SMUJ-C191C301G
φ1.5~2mm Jack Housing	SMUJ-C292C301G

■MU Housing for Angle PC

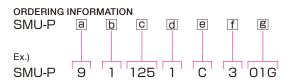
- Total length of 28mm is optimum for use inside system equipment and devices (SMU-CN1)
- Use of plastic stop ring offers low cost, light weight and easy assembly (SMU-CN1)
- Use of heat-shrink tube with adhesive offers compatibility with Ø1.5~2mm cables (SMU-CN2)
- SMU-CN1: for ø0.9mm
- SMU-CN2: for Ø1.5~Ø2.0mm

Part Number			
ф0.9mm	SMU-CN1810C301G		
φ1.5 ~ 2mm	SMU-CN2820C301G		

MU Plug for PC



- · One-piece design with Zirconia MU ferrule for easy assembly
- · Connector series equipped with core adjust capability
- Use of heat-shrink tube with adhesive offers compatibility with ø1.5~ø2mm cables (ø2mm)
- Total length of 28mm is optimum for use inside system equipment and devices (Ø0.9mm)

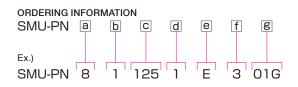


а	Boot Color	Lavender	9
b Boot I.D.		ф0.9mm	1
		ф2mm	2
		125µm	125
С	c Ferrule I.D.	125.5µm	12F
	126µm	126	
d	Marking of Grip	SG/SMU-P	1
е	Сар	White frame cap	С
f	Package	Bulk	3
g		Required	01G

MU Plug for Angle PC



- One-piece design with Zirconia MU ferrule for easy assembly
- Connector series equipped with core adjust capability
- Use of heat-shrink tube with adhesive offers compatibility with ø1.5~ø2mm cables (ø2mm)
- Total length of 28mm is optimum for use inside system equipment and devices (ø0.9mm)




а	Boot Color	Green	8
h	Doot I D	ф0.9mm	1
b Boot I.D.		ф2mm	2
		125µm	125
С	c Ferrule I.D.	125.5µm	12F
	126µm	126	
d	Marking of Grip	SG/SMU-P	1
е	Сар	Green frame cap	E
f	Package	Bulk	3
g		Required	01G

[LC Type Fiber Optic Connector]

- \bullet Complies with IEC 61754-20, TIA/EIA-604-10-A and JIS C 5964-20
- Models meet Telcordia test specification GR-326-CORE are also available
- Satisfies Vertical Burning Test for Classifying Materials UL94V-0
- Unique design for quick assembly while maintaining high performance
- Duplex Clip can combine two simplex ø2.0mm connectors as duplex connector (6.25mm pitch)
- Available precision crimping tool
 - Part Number: MDTK-02-140G (except Short Length type)
- For more details, please visit our web site http://www.seikoh-giken. co.jp/en/index.html to download the product specifications

LC Housing for PC

LC Housing for Angle PC



■LC Housing for PC

• SLC-C1: for Ø0.9mm • SLC-C2: for Ø1.6~Ø2.0mm

	Part Number
ф0.9mm	SLC-C1310F303G
φ1.6~2.0mm	SLC-C2320F302G

■LC Housing for Angle PC

• SLC-CN1: for Ø0.9mm • SLC-CN2: for Ø1.6~Ø2.0mm

	Part Number
ф0.9mm	SLC-CN1810F303G
φ1.6~2.0mm	SLC-CN2820F302G



Duplex Clip

Part Number: DK24920013G

LC Housing for PC Short Length

LC Housing for Angle PC Short Length



U.S. Pat. No. 7,377,699

- Total 40.5mm short length LC connector
- · Available for only 2mm O.D. cable
- \bullet Uses crimping assembly method and not require heat-shrink tube
- · Original crimping tool is needed
- Available precision crimping tool Part Number : SCT-L010


■LC Short Housing for 2mm Cable

	Part Number
φ1.6 ~ 2.0mm	SLC-C2S520F301G

■LC Short Housing (Angled PC) for 2mm Cable

	Part Number
φ1.6 ~ 2.0mm	SLC-CN2S820F301G

LC Plug for PC




- One-piece design with Zirconia LC ferrule for easy assembly
- · Connector series equipped with core adjust feature
- Use of heat-shrink tube for compatibility with Ø1.6~2mm cables (SLC-P2)
- SLC-P1: for ø0.9mm
- SLC-P2: for ø1.6~ø2mm

ORDERING	INFOR	MATIO	N				
SLC-P1	а	b	C	d	е	f	g
SLC-P2							
Ex.)	Щ	Щ	Д.,	Щ	Щ	Д	
SLC-P1	3	'1'	125	11	'F'	3	03G

а	Boot Color	White (SLC-P2) Light gray (SLC-P1)	3
b	Boot I.D.	ф0.9mm	1
D	D001 1.D.	ф2.0mm	2
		125µm	125
С	c Ferrule I.D.	125.5µm	12F
		126µm	126
d	Marking of Boot	SG	1
е	Cap	White dust cap	F
f	Package	Bulk	3
g		Required	0 * G

LC Plug for Angle PC



- One-piece design with Zirconia LC ferrule for easy assembly
- Connector series equipped with core adjust feature
- Use of heat-shrink tube for compatibility with $\emptyset 1.6 \sim 2mm$ cables (SLC-PN2)
- SLC-PN1: for ø0.9mm
- SLC-PN2: for ø1.6~ø2mm

ORDERING IN SLC-PN1 SLC-PN2	IFORM a	ATION b	C	d	е	f	g
Ex.)						\perp	
SLC-PN1	8	1	125	1	F	3	03G

а	Boot Color	Green	8
b	Boot I.D.	ф0.9mm	1
D BOOLI.D.		ф2.0mm	2
		125μm	125
С	c Ferrule I.D.	125.5μm	12F
	126µm	126	
d	Marking of Boot	SG	1
е	Cap	White dust cap	F
f	Package	Bulk	3
g		Required	0 * G

[FC Type Fiber Optic Connector]

- Equivalent to NTT specification (FC)
- Complies with IEC 61754-13 and JIS C 5970
- Models achieve Telcordia optic connector test specification GR-326-CORE are available
- Models satisfy Vertical Burning Test for Classifying Materials UL94V-0 are available
- For more details, please visit our web site http://www.seikoh-giken. co.jp/en/index.html to download the product specifications

KΔ	/Ina	width
110	/1114	widti

Unit: mm

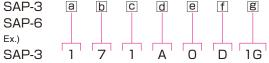
	PC	Wide key (N-type) Angle PC	Narrow key (R-type) Angle PC
Housing Plug	2.0 ±0.14	2.14 0 -0.05	2.02 0 -0.05
Adaptor	2.4 ±0.2	2.15 +0.05	2.03 +0.05

FC Housing for PC & Angle PC



- · Plastic boot complies with GR-326
- Applicable for standard PC and Angle PC (Wide key type, Narrow key type) by selection of plug frame and boot color
- Possible to use plug frame of Narrow key type for standard PC application
- Possible to use same crimping assembly method as SC (crimping tool part number: MDTK-02-120G)
- Satisfies Vertical Burning Test for Classification Materials UL94V-0 (excluding cap)
- SAP-3: for ø2, ø2.4, ø3mm
- SAP-6: for ø0.9mm

ORDERING INFORMATION



	Boot Color	Black	1
а	DOOL COIOI	Green	8
		φ0.9mm (flame-resistant rubber)	8
b	Poet I D	φ2mm (plastic)	6
0	Boot I.D.	φ3mm (plastic)	7
		φ2.4mm (plastic)	Α
	Maulina of Doot	SG (SAP-3)	1
С	Marking of Boot	No marking (SAP-6)	0
d	0	Black ferrule cap	Α
l u	Сар	Green ferrule cap	В
е	Package	Bulk	0
f	Marrian ar Mariable	Wide key	D
'	Keying Width	Narrow key	K
g		Required	1G

FC Housing for PC



- Equivalent to NTT specifications(FC-P)(SAP-1)
- Total length of 24mm is optimum for use inside system equipment and devises(SAP-4)
- Models Satisfy Vertical Burning Test for Classifying Materials UL94V-0 are available(SAP-4)
- Widely used for LD/PD modules
- · SAP-1: for ø2mm, ø3mm
- SAP-4: for ø0.9mm

ORDERING INFORMATION

SAP-1	а	þ	C	d	е	f
SAP-4						
Ex.)	Щ	\perp	\perp	\perp	Щ	
SAP-4	11	8	0	3	1	00G

а	Boot Color	Black	1
		φ0.9mm(flame-resistant rubber)	8
b	Boot I.D.	φ2mm(rubber)	2
		φ3mm(rubber)	3
С	Marking of Boot	No Marking	0
d	Con	White (Plastic)	3
u	Cap	Black ferrule cap	Α
е	Package Bulk		1
f	Required		

FC Housing for Angle PC



- · Housing designed for Angle PC application
- Total length of 24mm is optimum for use inside system equipment and devices (SNP-5)
- · Wide and narrow key width are available
- SNP-2: for ø2, ø3mm
- SNP-5: for ø0.9mm

ORDERING	INFOR	MATIO	N				
SNP-2	а	b	C	d	е	f	g
SNP-5							
Ex.)		Щ	Щ	\perp		Щ	
SNP-2	8	3	0	['] B [']	11	'D'	1G

а	Boot Color	Green	8
		φ0.9mm (rubber)	1
b	Boot I.D.	φ0.9mm (flame-resistant rubber)	8
D	שלו 1.ט.	φ2mm (rubber)	2
		φ3mm (rubber)	3
С	Marking of Boot	No marking	0
		Green (PVC)	8
d	Сар	Green ferrule cap	В
		White (plastic)	3
	Dealtons	Bulk	0
е	Package	Pre-assy	1
f	Kaying Width	Wide key	D
1	Keying Width	Narrow key	K
g		Required	1G

FC Housing with 360° Variable Tuning



U.S. Pat. No. 5,946,436

- 360° variable tuning
- Uses same crimping assembly method as SC (crimping tool part number: MDTK-02-120G)
- Satisfies Vertical Burning Test for Classification Materials UL94V-0
- SGP-3, 4: for PC application. Ferrule SZ-3A15 series (Flange o.d. Ø4.7mm, pre-radius) should be used together.
- SGP-N3, N4: for APC application. Narrow key type is available as standard. If wide key type is required, please contact us.Ferrule SGZ-1A15 series (Flange o.d. Ø4.7mm, step type) should be used together.

	Part Number
φ0.9mm for PC (flame-resistant rubber)	SGP-418011K0G
φ0.9mm for Angle PC (flame-resistant rubber)	SGP-N488081K0G
φ2mm for PC	SGP-356011K0G
φ2mm with short boot for PC	SGP-3S5D011K0G
ф3mm for PC	SGP-357011K0G
ф2mm for Angle PC	SGP-N386081K0G
φ2mm with short boot for Angle PC	SGP-N3S8D081K0G
ф3mm for Angle PC	SGP-N387081K0G

FC Plug for PC




- · One-piece design for easy assembly
- Pre-radius Zirconia ferrule enables easy polishing
- Plastic boot complies with Telcordia GR-326-CORE
- Uses same crimping assembly method as SC (crimping tool Part Number: MDTK-02-120G)
- Satisfies Vertical Burning Test for Classification Materials UV94V-0.

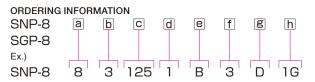
ORDERING	INFOR	MATIO	N					
SAP-8	а	b	С	d	е	f	g	h
O, 11 O	Ť		Ť		Ŧ	Ť	Ť	Ť
Ex.)								
2,								
SAP-8	ı	3'	125	ı	Α	3	D	UG

а	Boot Color	Black	1
		φ0.9mm (flame-resistant rubber)	1
b	Boot I.D.	φ0.9mm (plastic)	9
D	D001 1.D.	ф3mm (plastic)	3
		φ2mm (plastic)	6
	Ferrule I.D.	125µm	125
С	reffule I.D.	126µm	126
d	Marking of	No marking-φ0.9 (flame-resistant rubber)	0
u	Boot	SG-φ0.9~3 (plastic)	1
	Con	Black (PVC)	1
е	Сар	Black ferrule cap	Α
f	Package	Bulk	3
~	Frame	Machined	0
g	riame	Molded	D
h		Required	0G

FC Plug for Angle PC



- One-piece design for easy assembly
- Pre-angle Zirconia (step shape or conical shape) enables easy polishing
- Plastic boot complies with Telcordia GR-326-CORE
- Uses same crimping assembly method as SC (crimping tool Part Number: MDTK-02-120G)
- · Wide and narrow key width available
- Satisfies Vertical Burning Test for Classification Materials UV94V-0.
- SGP-8: Step ferrule type
- SNP-8: Conical ferrule type



а	Boot Color	Green	8
		φ0.9mm (flame-resistant rubber)	1
b	Boot I.D.	φ0.9mm (plastic)	9
ט	B00t 1.D.	φ3mm (plastic)	7
		φ2mm (plastic)	6
	Ferrule I.D.	125µm	125
С	rettule I.D.	126µm	126
٦	Marking of	No marking-φ0.9 (flame-resistant rubber)	0
d	Boot	SG-φ0.9~3 (plastic)	1
	Con	Green (PVC)	8
е	Сар	Green ferrule cap	В
f	Package	Bulk	3
~	Keying Wide key (SNP-8 Only)		D
g	Width	Narrow key	K
h		Required	1G

[Adaptor]

SC Adaptor



- · Complies with IEC 61754-4 and JIS C 5973
- Integrated solid body design for significant improvement in strength and durability over conventional design (excluding SSC-A2, SSC-AN2)
- · Precision Zirconia split sleeve
- High-dense type with short flange available also (SSC-A4, SSC-AN4, SSCF-2A4, SSCF-2AN4)

	Part Number
Simplex for PC (Metal)	SSC-A222A02G
Simplex for Angle PC (Metal)	SSC-AN222B02G
Simplex for PC	SSC-A322701G
Simplex for Angle PC	SSC-AN322701G
Simplex short flange for PC	SSC-A4227C1G
Simplex short flange for APC	SSC-AN4227C1G
Duplex for PC	SSCF-2A322700G
Duplex for Angle PC	SSCF-2AN322700G
Duplex short flange for PC	SSCF-2A422700G
Duplex short flange for Angle PC	SSCF-2AN422700G

U.S.Pat. No.6,431,762


FC Adaptor



- Complies with IEC 61754-13 and JIS C 5970
- Precision Zirconia split sleeve
- Integrated solid body design for significant improvement in strength and durability over conventional design

	Part Number
Standard for PC	SAA-422200G
Standard for Angle PC (Wide key)	SNA-1224D0G
Standard for Angle PC (Narrow key)	SNA-1224K0G
Without flange for PC (D-hole type)	SAA-322200G
Without flange for Angle PC (D-hole Wide key) SNA-3224D0G	
Without flange for Angle PC (D-hole Narrow key)	SNA-3224K0G
Oval flange for PC	SAA-621A00G
Oval flange for Angle PC (Narrow key)	SNA-621BK0G
Without flange for PC	SAA-521A00G
Without flange for PC (D-hole with knurl)	SAA-721A00G

LC Adaptor



- Complies with IEC 61754-20, TIA/EIA-604-10-A and JIS C 5964-20
- Integrated solid body design for significant improvement in strength and durability over conventional design (SLCFP-2A1, SLCFP-2AN1, SLCFP-2A4, SLCFP-2AN4)
- · Precision Zirconia Slit sleeve
- High-dense type with Flange available also (SLCFP-2A4, SLCFP-2AN4, SLCFP-4AN4)
- SLCFP series also available with internal metal shutter to shield light for safe

	Part Number
Simplex for PC	SLC-A121100G
Simplex for Angled PC	SLC-AN121100G
Duplex for PC	SLCF-2A221100G
Duplex Low Profile for PC	SLCF-2A121100G
Duplex Low Profile for Angled PC	SLCF-2AN121100G
Duplex SC-Footprint for PC	SLCFP-2A122701G
Duplex SC-Footprint for PC With Shutter On One End	SLCFP-2A1227X1G
Duplex SC-Footprint for PC With Shutter On Both Ends	SLCFP-2A1227W1G
Duplex SC-Footprint For Angled PC	SLCFP-2AN122701G
Duplex SC-Footprint For Angled PC With Shutter On One End	SLCFP-2AN1227X1G
Duplex SC-Footprint For Angled PC With Shutter On Both Ends	SLCFP-2AN1227W1G
Duplex SC-Footprint Short Flange for PC	SLCFP-2A422701G
Duplex SC-Footprint Short Flange for PC With Shutter On One End	SLCFP-2A4227X1G
Duplex SC-Footprint Short Flange for PC With Shutter On Both Ends	SLCFP-2A4227W1G
Duplex SC-Footprint Short Flange for Angled PC	SLCFP-2AN422701G
Duplex SC-Footprint Short Flange for Angled PC With Shutter On One End	SLCFP-2AN4227X1G
Duplex SC-Footprint Short Flange for Angled PC With Shutter On Both Ends	SLCFP-2AN4227W1G
Quad SC-Footprint for PC	SLCFP-4A121100G
Quad SC-Footprint Short Flangefor PC	SLCFP-4A421100G

Conversion Adaptor





· Precision Zirconia split sleeve

	Part Number
FC/SC	SSC-FC-A122A02G
FC/SC Angle PC (Narrow key)	SSC-FC-AN122BK1G

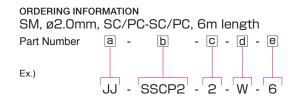
[Jumper Cable]

- Our precision optical cable manufacturing services can provide a wide range of standard and custom cables to meet a wide range of requirements
- Specialty cables, master reference and key adjust cables available
- All cables are tested, serialized, labeled in individual bags with complete test information
- Production facility meets the strictest quality control under ISO9001 and connector components meet or exceed industry standard performance levels

U.S. Pat. No. 5,668,905

Standard Jumper





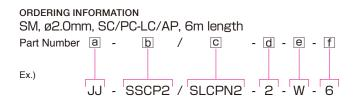
		Jumper	JJ
a		Pigtail	JP
a	Jumper Type	Master jumper	MJ
		Master pigtail	MP
b	Connector Type	See Table 1	
	C Fiber Diameter	φ0.9mm buffer	1
С		φ2.0mm cable	2
		φ3.0mm cable	3
		Single-Mode	W
d	Fiber Type	Multi-Mode(50/125µm)	M1
		Multi-Mode(62.5/125μm)	M2
	e Length	5m	5
е		10m	10

Hybrid Jumper



Table 1. Connector Type

	Type	ф1	ф2	ф3
PC	FC	SAP4 SGP4	SAP3 SGP3	SAP3 SGP3
RL≧	SC	SSCP1	SSCP2	SSCP3
50dB	MU	SMUC1	SMUC2	_
	LC	SLCC1	SLCC2	_
	FC Narrow key (R)	SGPN4 (SNP5K)	SGPN3 (SNP3K)	SGPN3 (SNP3K)
Angle	FC Wide key (N)	SNP5D	SNP3D	SNP3D
PC	SC(step)	SSCPG1	SSCPG2	SSCPG3
RL≧ 60dB	SC(conical)	SSCPN1	SSCPN2	SSCPN3
OGGE	MU	SMUCN1	SMUCN2	_
	LC	SLCCN1	SLCCN2	_



а	Jumper Type	Jumper	JJ
a	Juliipei Type	Master jumper	MJ
b/c	Connector Type	See Table 1	
		φ0.9mm buffer	1
d	Fiber Diameter	φ2.0mm cable	2
		φ3.0mm cable	3
		Single-Mode	W
е	Fiber Type	Multi-Mode(50/125µm)	M1
		Multi-Mode(62.5/125μm)	M2
f	Longth	5m	5
ı	f Length	10m	10

Option

- Available custom designed jumper cable
- · AR coating, and fiber metalization are available
- FC/Angle PC connector ferrule combination
 - Narrow key (R) ... Step ferrule
 - Wide key (N) ... Conical ferrule

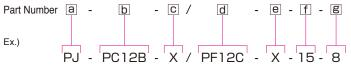
PM Jumper

PM Hybrid Jumper





	a Number of Connector	PM jumper	PJ
а	Number of Connector	PM pigtail	PP
b	Connector Type	See Table 2	
		Free (FC Only)	F
	c Axis (See Table 3)	Fast	Х
C		(See Table 3)	Slow
		Other	0
d	Mayalanath	1310nm	13
u	d Wavelength	1550nm	15
е	Length	10m	10



а	Number of Connector	PM jumper	PJ
b	Connector Type	See Table 2	
		Free (FC Only)	F
	Axis	Fast	Х
С	(See Table 3)	Slow	Υ
		Other	0
d	Connector Type	See Table 2	
		Free (FC Only)	F
	Axis	Fast	Х
е	(See Table 3)	Slow	Υ
		Other	0
f	Movelongth	1310nm	13
	Wavelength	1550nm	15
g	Length	10m	10

• Available ER \geq 30dB Jumper

Table 2. Connector Type

Table 2. Connector Type			
	Type	φ1	ф2
	FC	PF11	PF12B
PC	SC	PC11	PC12B
RL≧50dB	MU	PU11	PU12
	LC	PL11	PL12
A I - DO	FC Narrow key (R)	PF11A	PF12C
Angle PC RL≧60dB	FC Wide key (N)	PF11AN	PF12CN
TIL = 000D	SC	PC11A	PC12C

Table 3. Polarization Axis

45.5 5. 1 5.4.1.24.16.1.7 0.1.5				
Polarization	F (Free)	X (Fast)	Y (Slow)	O (Other)
Direction of the stress producing	$\bigcirc \circ \bigcirc$	0.0	© ©	0,
members against the key	The stress producing members are free to the key. (the key is not fixed)	The stress producing members are horizontal to the key: 0°±3°	The stress producing members are perpendicular to the key: 0°±3°	The stress producing members are at the desig- nated angle to the key

Custom Options Available

MPO Jumper Cable Assembly



• Low I.L. with multi-channel connection and premium grade quality proven by reliability test

Fanout Cable Assembly



• Original design of fanout breakout can realize lowest I.L. variation against temperature cycling.

MPO Fanout Cable Assembly




• Flexible support to customized design requirement with any connector types and fibers



[Splice-On Connector]

- Field-termination connector with no epoxy or polishing required (A fusion splicer and an original holder are required)
- Fibers to be fusion-spliced
- •No matching gel enables low reflection and high reliability
- Applicable for interconnection needing high reliability under environmental conditions
- Various types available such as FC, SC, LC or PC, APC types
- Comply with Telcordia GR-326-CORE Service Life Test U.S.Pat. No.7,507,031 B2
- MM types are also available





Туре	Part Number	Applicable cable
	SSCS-P1EUA	ф0.9mm
SC/UPC	SSCS-P2EUA	ф2mm
	SSCS-P3EUA	ф3mm
	SSCS-PN1EUA	ф0.9mm
SC/APC	SSCS-PN2EUA	ф2mm
	SSCS-PN3EUA	ф3mm

FC Single Mode

Туре	Part Number	Applicable cable
	SAPS-358EUA	ф0.9mm
FC/UPC	SAPS-356EUA	ф2mm
	SAPS-357EUA	ф3mm
	SAPS-388EUA	ф0.9mm
FC/APC	SAPS-386EUA	ф2mm
	SAPS-387EUA	ф3mm



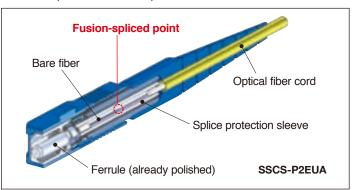
SSCS-PN3EUA

LC Single Mode

Type	Part Number	Applicable cable
	SLCS-P1U	ф0.9mm
LC/UPC	SLCS-P2EUA	ф2mm
	SLCS-P3EUA	ф3mm
	SLCS-PN1U	ф0.9mm
LC/APC	SLCS-PN2EUA	ф2mm
	SLCS-PN3EUA	ф3mm



Structure (after assemblied)



[Lensed Fiber Assembly]

Application:

- Perfect for coupling fiber to LD's and PD's for various applications such as DFB Lasers, pump lasers or receivers. Our high quality specialty pigtails will improve coupling efficiency, increase product performance, and save you costs
- We offer total solution for photonic packaging with our completed fiber to chip assemblies



FC/APC Wedged Fiber Assembly For 980nm LD Coupling



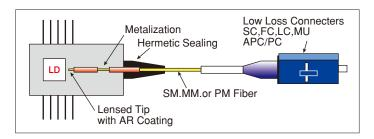
■Key Feature:

- · High precision fiber-end shaping
- · Multiple lens shapes available for any application
- · High quality AR coating for various wavelengths
- · Kovar ferrules for welding and hermetic sealing
- · Low insertion loss terminations
- · Ni/Au Metalization for exceptional solderability

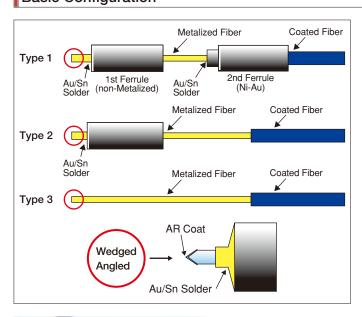
■ Options

Fiber to the chip assemblies may include:

- · Fiber end-shaping
- · AR coating
- · Bare fiber metalization
- · Hermetic and welding ferrules
- · Low loss connector
- · Singlemode, Multimode, and Polarization Maintaining Fiber



Welding and hermetic ferrules Basic Configuration





Soldering

■AR Coating:

- · Ion assisted deposition
- · Low reflection
- Reflection ratio less then 0.3%, typically 0.1%
- · High environmental stability
- Various wavelengths available 980nm,1310nm,1480nm,1550nm
- · Single or broadband available

■ Metalization:

- · Sputtering or plating process
- Ni based Au plating or sputtering
- · High level of hermeticity and pull strength

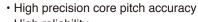
Specifications

Fiber Tip Shape	Wedge	Angle
Fiber Type	SMF28, HI1060, PANDA, MMF	
Fiber Buffer O.D.	250μm, 900μm	
Taper Angle	90 degree, 110 degree 0, 8, 45 deg	
Lens Radius	3-10μm N/A	
Metalization	Ni / Au	
Soldering & Her- meticity	Au/Sn ≤1x10-10 Pa.m³/sec ≤1x10-9 atm.cc/sec	
AR Coating	980, 1310, 1480, 1550± 20nm Available broadband coating Reflection Ratio ≤ 0.3%	


[Fiber Array]


Features

- Fiber array is an essential component used in the WDM systems to connect optical fiber and AWG chips
- Our precision processing technology, which we have developed for years, provides high fidelity, quality and core pitch accuracy
- High quality Seikoh-Giken connectors are available at the end of fibers




· High reliability

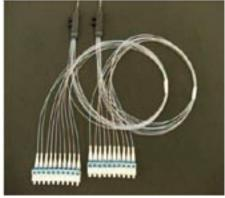




Miniature Size Fiber Array: Base Length 5mm



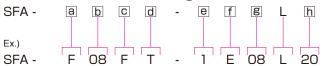
Available AR coating on Endface



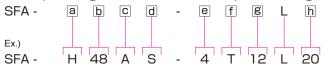
Available Fanout Connectorization Assembly

ORDERING INFORMATION

Ex. 1 8ch, 250 μ m pitch, Tempax, 90-degree polishing, 8ch ribbon fiber, 2m length



Ex.2 48ch, 127 μ m pitch, Silica glass, 98-degree polishing, 12ch ribbon fiber, \times 4pcs, 2m length



		250µm	F
а	Pitch	127μm	Н
		1ch	N
		1ch	01
		8ch	08
b	channel	16ch	09
		32ch	32
		48ch	48
		90 degree	F
С	Polishing Angle	98 degree	Α
		82 degree	R
		Tempax (Borofloat)	Т
d	Material	Pyrex	Р
		Silica glass	S
е	Q'ty of ribbon fiber	4pcs (example)	4
		φ0.25 UV	S
	Fiber Type	4ch ribbon fiber	F
f		8ch ribbon fiber	E
		12ch ribbon fiber	Т
		φ0.9 (SMF-28)	В
g	channel per ribbon fiber	8ch ribbon fiber (example)	08
h	Length	2m (standard)	20

SPECIFICATION

	Tempax (borofloot) (CTE: 3.3×10 ₋₆)	
Materials	Pyrex (CTE : 3.25×10 ₋₆)	
	Silica Glass (CTE: 5×10 ₋₇)	
Channel	1, 8, 16, 32, 48 (other channel available)	
Pitch	127, 250μm	
Pitch Accuracy	±0.5μm	
Fiber	SMF28e, Ribbon Fiber (4, 8, 12)	
Polishing Angle	90, 98, 82 degree	

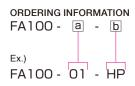
[Plug Type Fixed Attenuator]

- Available in FC, SC, LC, ST and MU plug type. They are suitable for connection through panel-mounted adapters.
- Precision polished endface are available for both PC and Angle PC types.
- Standard wavelength is 1310/1550nm and also C/L band or any other custom specifications are available.
 U.S. Pat. No. 5,321,790
- For more details, please visit our web site http://www.seikoh-giken.co.jp/en/index.html to download the product specifications

FA100 Series (FC Plug Type)




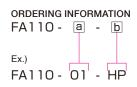
· Key width for APC is narrow type.



а	Attenuation	See Table 4	
	b Polishing	PC polishing / Standard	HP
h		PC polishing / High grade	HP5
D		Angle PC polishing / Standard	AP
		Angle PC polishing / High grade	AP5


FA110 Series (SC Plug Type / Plastic Housing)

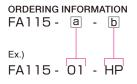




а	Attenuation	See Table 4	
	PC polishing / Standard	HP	
 	b Polishing	PC polishing / High grade	HP5
D		Angle PC polishing / Standard	AP
		Angle PC polishing / High grade	AP5

FA115 Series (SC Plug Type / Metal Housing)



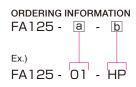


а	Attenuation	See Table 4	
		PC polishing / Standard	HP
h	Doliobing	PC polishing / High grade	HP5
ט	Polishing	Angle PC polishing / Standard	AP
		Angle PC polishing / High grade	AP5

FA125 Series (LC Plug Type)



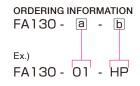
• 6.25mm of high-density mounting space



а	Attenuation	See Table 4	
		PC polishing / Standard	HP
<u>_</u>	b Polishing	PC polishing / High grade	HP5
ט		Angle PC polishing / Standard	AP
	Angle PC polishing / High grade	AP5	

FA130 Series (ST Plug Type)



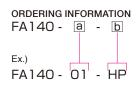


а	Attenuation	See Table 4	
h	b Poliching	PC polishing / Standard	HP
D	Polishing	PC polishing / High grade	HP5

FA140 Series (MU Plug Type)



- 4.5mm of high-density mounting space
- · Compatible with MU-J plug from various manufacturers



а	Attenuation	See Table 4	
b	Polishing	PC polishing / Standard	HP

U.S. Pat. No. 7,090,409

Table 4. Attenuation and corresponding notation

Attenuation (dB)	Notation
0	00
1	01
2	02
3	03
4	04
5	05

Attenuation (dB)	Notation
6	06
7	07
8	08
9	09
10	10
_	_

Attenuation (dB)	Notation
11	11
12	12
13	13
14	14
15	15
20	20


SPECIFICATION

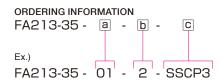
Series	Attenuation
FA100. FA110. FA115. FA125. FA130	Standard : ±1.0dB(1-10dB), ±10%(11-15dB, 20dB)
FA100, FA110, FA115, FA125, FA130	High Grade: ±0.5dB(1-10dB), ±5%(11-15dB, 20dB)
FA140	±0.5dB(1-2dB), ±1.0dB(3-10dB), ±10%(11-15dB, 20dB)

[Inline Type Fixed Attenuator]

- ●In-line type attenuator for S/M application
- Custom spec available in attenuation, wavelength and length

FA213 Series (ø3mm Cable Type)





а	Attenuation	See Table 4 (P26)	
	Connector Qty	None	0
b		One side	1
		Both side	2
		FC (PC)	SGP3
		FC (Angle PC narrow key)	SGPN3
С	c Connector Type	FC (Angle PC wide key)	SNP3D
		SC (PC)	SSCP3
		SC (Angle PC)	SSCPN3

INSTRUMENT

POLISHING MACHINE
POLISHING HOLDER
POLISHING FILM
REPAIR POLISHING MACHINE
CLEANER
MICROSCOPE
INTERFEROMETER
ELECTRIC FIELD SENSOR
OPTICAL REMOTE ANTENNA



[Polishing Machine]

- •The widest range of production polishers utilizing our proprietary turntable design
- With our exclusive rotation-revolution mechanism, polishing films and polishing processes, and with over two decades of connector polishing expertise all contribute to the highest quality optical performance U.S.Pat. No.5,351,445

SFP-550S3



The SFP-550S3 Polisher Series is Seikoh Giken's newest top of the line mass production model developed under our recently introduced concept of "Ez-Maintenance and High Duty Cycle" series. Compared to the previous SFP-550 series, there is drastic improvement in ease of maintenance and machine robustness that has achieved reduction in maintenance cost (90% less per our internal test). It features a full function, programmable LCD touch panel for installation and modification of various polishing processes allowing unlimited customization of process detailed parameters. Additionally, it features a slow start function, user controlled, programmable turntable speed and voltage-free power input for world-wide versatile installation. The most notable feature is our unique auto polishing time distribution which allows the polishing time to gradually change after each use of the polishing film. It provides stable grinding force for uniform endface geometry and extends film service life. Developed for use in high volume mass-production environments where critical geometry performance is required.

Application	Mass production
Pressure Source	4 coil springs
Dimensions	W260×D320×H295mm
Weight	18.5kg
Input Voltage	100-240 VAC, 50/60Hz
Polishing Capacity(maximum)	48
# of max programmable process	12
# of max steps in one process	8
Speed of Turntable	Rotation : 0.1-2rpm Revolution : 10 - 200rpm
Connector Type	φ2.5mm PC, APC φ1.25mm PC, APC MT, mini-MT, Fiber Array

OFL-15A



U.S.Pat. No.5,516,328 / 5,743,787 / 6,126,519 / 6,439,973 / 6,280,293

This model also offers excellent production throughput capability with up to 24 ferrules polishing simultaneously. Extremely versatile, the OFL-15A can polishing both connectors, ferrules and MT ferrules. It features a LCD touch panel for easy programming of various connector polishing processes which offers ease of operation. Additionally, it features an active polishing pressure control through it's closed-loop load-cell sensor and stepping motor. This combination provides excellent polishing results while exceeding industry specifications for geometry performance.

Application	High volume production	
Pressure Source	Stepping motor with load-cell sensor	
Polishing Capacity (max)	24	
Programmable Process	5(max)	
Number of Programs	15	
Speed of Turntable	Revolution: 100~280rpm	
Dimensions	240×390×510mm	
Weight (approx.)	30kg	
Input Voltage	100/115/220/240 VAC, 50-60Hz	
Connector Type	φ2.5mmPC, APC φ1.25mmPC, APC MT, mini-MT, Fiber Array	

SFP-550E3



The SFP-550E3 Polisher Series is Seikoh Giken's mid-range polisher offering a competitive priced, high volume programmable mass production model under our recently introduced concept "Ez-Maintenance and High Duty Cycle" series. Compared to the previous SFP-550 series, there is drastic improvement in ease of maintenance and machine robustness that has achieved reduction in maintenance cost (90% less per our internal test). Unlike the previous model SFP-550E which had 4 individual timers, this new model SFP-550E3 features Multi Timer on LCD Touch Panel (4 timers). In addition, it features simplified polishing process programming (8 steps each x 12 processes). Polishing speed is variable from 70rpm to 200rpm for revolution and rotation speed is automatically adjusted as per revolution speed. A notable feature of this polisher series provides the option to add a Center Pressure Module, which converts this machine to be used as an advanced multi fiber polisher. (Note: the Center Pressure Module can be mounted to all SFP-550 series).

Application	Mass production	
Pressure Source	4 coil springs	
Dimensions	W260×D320×H290mm	
Weight	18.5kg	
Input Voltage	100-240 VAC, 50/60Hz	
Polishing Capacity(maximum)	48	
# of max programmable process	12	
# of max steps in one process	8	
Speed of Turntable	Rotation : 0.7-2rpm (auto) Revolution : 70 - 200rpm	
Connector Type	φ2.5mm PC, APC φ1.25mm PC, APC MT, mini-MT, Fiber Array	

SFP-550C



The SFP-550C Polisher Series is Seikoh Giken's entry level mass production model. The 550C series model was also developed under the recently introduced concept of "Ez-Maintenance and High Duty Cycle" series. And, compared to the previous SFP-550 series, there is dramatic improvement in the ease of maintenance and machine robustness that has achieved reduction in maintenance cost (90% less per our internal test). The addition of the high speed turntable technology allows the SFP-550C model to increase productivity by more than 20% (according to our internal test) over previous entry level polishers. All Seikoh Giken polishing holders come equipped with the proprietary IPC (Individual Pressure Control) system that provides even pressure to each ferrule regardless of it's protrusion length while achieving stable and high-quality output. Efficient large scale mass production lines focused on cost/production savings can be established by installing this combination of polishing machine and IPC holder for each polishing step.

Application	Mass production
Pressure Source	4 coil springs
Polishing Capacity(maximum)	48
Dimensions	W250×D305×H240mm
Weight (approx.)	16kg
Input Voltage	100-120 VAC, 50/60Hz or 220-240 VAC, 50/60Hz
Connector Type	φ2.5mm PC, APC φ1.25mm PC, APC MT, mini-MT, Fiber array

SFP-70D



This model is intended for light production capacity. The SFP-70D provides 6 axis simultaneous polishing and can be operated on AC or DC power for field use.

Application	Laboratory
Pressure Source	4 coil springs
Polishing Capacity (max)	6
Dimensions	130×145×130mm
Weight (approx.)	3.2kg
Input Voltage	100-240VAC, 50/60Hz
Connector Type	φ2.5mmPC, APC φ1.25mmPC, APC POF,Fiber Polishing

SFP-70D2



This model provides 2 axis simultaneous polishing at competitively low cost and is most suitable for light production environments like field termination and laboratory use.

Application	Laboratory	
Pressure Source	Holder weight	
Polishing Capacity (max)	2	
Dimensions	120×115×90mm	
Weight (approx.)	3.2kg	
Input Voltage	100-240VAC, 50/60Hz	
Connector Type	φ2.5mmPC, APC φ1.25mmPC, APC POF,Fiber Polishing	

[Polishing Holder]

- Enables to polish 48 terminations at once and realize cost reduction
- Use of receptacle allows easy connector installation (SC, LC and MU)
- Holders for MT, MPO, MT-RJ and fiber array are also available-Please contact us for custom holders U.S. Pat. No.5,640,475 / 7,369,737



		SFP-550 (S/E)	OFL-15A	SFP-70D	SFP-70D2
	φ2.5mm Ferulle	0	0	0	0
	FC Plug	0	0	0	0
	SC Plug	0	0	0	0
PC	ST Plug	0	0	0	0
	φ1.25mm Ferulle	0	0	0	0
	LC Plug	0	0	0	0
	MU Plug	0	0	0	0
	φ2.5mm Ferulle	0	0	\circ	0
Anala	FC Plug	0	0	0	0
Angle PC	SC Plug	0	0	0	0
10	LC Plug	0	0	0	0
	MU Plug	0	0	0	0
	MT	0	0	0	0
MT	MT8°(MPO)	0	0	_	0
	MiniMT(MT-RJ)	0	0	_	_
	Fiber Array	0	0	_	_

[Polishing Film]

For SFP series

Film P/N	Application	Material	Particle Size
GA5D / GA07	Adhesive	SiC	Large
GC5D	removal		
GI5D			+
GK5D			Small
DA5D-30u/EDA5D-30U			Largo
DR5D-9u/EDR5D-9u/DR07-9u	Polishing		Large
DG5D-5u/EDG5D-5u		Diamond	↓
DH5D-3u/EDH5D-3u/DH07-3u			Small
DJ5D-1u/EDJ5D-1u/DJ07-1u			Siliali
AR5D			Large
AJ5D		Al_2O_3	↓
SF5D	Cin al		Small
XF5D / XF07	Final polishing	SiO ₂	Small
EF5D	polisiling	CeO ₂	Small
BX5D	Buff polishing	Buff	
CF5D / CF07	Cleaning		

^{*}Please contact us for polishing consumables not listed in this page.

For OFL series

Film P/N	Application	Material	Particle Size
KJW100100G	Adhesive	SiC	Large
KJW100110G	removal		
KJW101110G		Al ₂ O ₃	_
KJW101200G			
KJW101300G			
KJW100240G	Polishing	Diamond	
KJW100300G	Polishing		
KJW100440G			
KJW100700G		Metal Bonded	Large
KJW100800G		Sheet	Large
KJW101000G	Final	CeO ₂	Small
KJW101530G	polishing	SiO ₂	Siliali
KJW100900G	Buff polishing	Buff	
KJW101601G	Cleaning		

[Repair Polishing Machine]

SFP-Lite (Repair Mate™)



 Based on our proprietary rotation mechanism and with our long experience in polishing technology, this machine was specially designed for repolishing damaged connector endface

Structure

- 1-axis polishing & portable (weight only 600g)
- · User-friendly one touch button operation

Features

- New rotation mechanism enables the removal of fiber endface scratches while maintaining ferrule endface geometry
- Polishing holder equipped with IPC mechanism provides stable polishing result regardless of ferrule length
- Suitable for field use (AA battery operation)
- · Polishing holders for various connector types are available

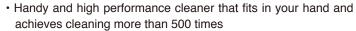
Application	Repolishing only
# of axis	1
Dimension	94 × 75 × 140mm
Weight	600g
Power	Size AA battery X 4pcs / AC/DC power adapter (100V ~ 240V)
Connector Type	SC, FC, ST, LC, MU (PC/APC)
Polishing Process	2 polishing steps

[END-FACE CLEANER]

- Compact and reliable cleaner for connector end-face
- Easy cleaning in field installation or factory

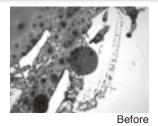
SHM-501 (HandiMate™)






- Just one sliding motion enables to remove contamination such as dust or oil on optical connector end-face
- Connector to be set on guide holder enables stable and even cleaning result always

Part No.	SHM-501
Application	Clean simplex connector tip
Dimension	H110xW68xD28mm (Cap opened)
Weight	75g
Operation	Slide type
Life	More than 500 times
Applicable connector	SC, FC, ST, LC, MU





SFM-250/125 (Ferrule Mate™)

- •Latest concept in endface cleaner
- Proprietary mechanism for simultaneously forwarding and rotating cleaning cloth provides effective endface cleaning U.S.Pat. No.7,476,279



Before

- Handy and high performance cleaner that fits in your hand and equips cleaning cloth achieves cleaning more than 300 times
- Originally developed mechanism for simultaneously forwarding and rotation of cleaning cloth removes contamination easily from ferrule endface
- Tapered tip is ideal for cleaning inside of adapter. Also, by using protection cap, single connector endface can be cleaned

SFM-250(φ2.5mm)	SFM-125(φ1.25mm)		
Ferrule endface cleaning for inner ada or single connector			
L163×W20×H44 mm			
L=63mm	L=110mm		
SFM-250 60g / SFM-125 66g Push button operation More than 300 times			
		SC, FC, ST (both PC and Angle PC)	MU, LC (both PC and Angle PC)
			Ferrule endface clea or single L163×W20 L=63mm SFM-250 60g Push butto More than

After

Automatic Desktop Cleaner SPR-1 (Ferrule Pro™)





FerrulePro™ is the world's first fully automated desktop fiber connector cleaner for cable assembly production environments and laboratory.

FerrulePro™ automates the cleaning of all types of terminated fiber products, a critical task where performance once depended largely on the production line worker's skill.

Dimensions	120(W)×260(D)×200(H)mm	
Weight	Main unit:2kg, Replaceable cassete:0.5kg	
PowerSupply	AC100-240V 50/60HZ	
Cleaning Media	Cleaning paper, Replaceable cassete	
Applicable Connector	SC/FC/ST/LC/MU connectors and ferrules PC, APC tips MT, MPO(without pins), LC-Duplex, E-2000	
Life pf Cleaning Cassete	10.000 times cleaning per cassette	
Cleaning time	3sec. / connector	
Standard set	Main unit(1pce), Cassete(1pce), Cleaning Holder(7pcs), AC power cable(1pce), Opetating Manual(1pce)	

[Microscope]

Microscope for Mass Production Use (ME2503/3200)



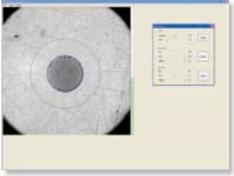


- These video microscope systems manufactured by Micro Enterprises Inc. are ideal for use in mass production line
- Key features are easy and quick setting of inspection area, focus and magnification
- Four common adapters are furnished as standard and mounted on to the stage at a time
- Various adapters are also available as option including MT, fiber array and APC endface
- Suitable adapter can be easily selected by sliding the stage to the objective lens position
- 12" monochrome monitor is equipped as standard. Upper grade ME3200 features halogen light source and higher resolution 2/3" CCD camera that enables to monitor micro scratch more clearly

	ME2503	ME3200	
Monitor	Monochrome 12" monitor		
Objective Lens	5×, 10×, 20×	5×, 10×, 20×, 40×	
Magnification	200×, 400×, 800×	150×, 300×, 600×, 1200×	
Connector Adapter (standard option)	φ2.5mmPC, φ2.5mmAPC, φ2.0mm, φ1.25mm		
Power	AC100V 50/60Hz		
Optional Adapter	MT, Mini-MT, MT-RJ, MPO, MPX, Array, SMA		

Microscope for Mass Production Use (D-Scope)






This unique microscope combines high quality optics with a modern and ergonomic design ideally suited to fiber optic inspection applications.

Until the D-Scope, most microscopes were suffering from poor illumination quality yielding variable and non-reproducible image quality even amongst scopes of the same kind.

- True Koehler optical design for perfectly homogeneous lighting
- D-Scope software detects in real-time the fiber location and overlays inspection zones
- Unique ability to define independent gain and contrast levels for the fiber and ferrule regions for optimized simultaneous viewing of both areas
- · Adaptors for all PC & APC, SF & MF connectors
- · High-speed USB 2.0 for live digital image
- · Field-stop and Aperture-stop diaphragms
- · Deep-blue long-life LED light source
- · Ergonomic fine focus control
- Focus quality indicator in D-Scope software
- · Software and Hardware automation capabilities
- Ergonomic fine focus control
- · Real-time PM Fibers angular alignment measurement capability
- Real-time automated visual inspection software "Blink" (option)

CI-1100






- Video microscope system ideal for installation site
- Enables the user to inspect mounted connector endface from the other side of adapter
- Connectable to a portable monitor, PC through USB and stationary monitor
- Easy adapter replacement allows the microscope to inspect a wide range of connector types
- · Automated visual inspection software is available

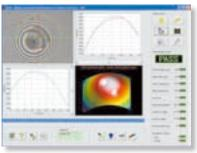
CI-1100		
Dimension(mm)/ Weight(kg) (Scope)	175×φ32 / 0.16	
Dimension(mm)/ Weight(kg)(Monitor)	105×95×45 / 0.45	
Magnifications	180x (3.5"LCD)	
Light Source	Blue LED	
Power	110-220V 50/60Hz 9.6V AC/DC adapter Internal rechargeable battery	
Battery Life	4 hours 1 hours for charging	
Monitor	3.5"LCD	

Optional Items		
USB Video Capture Device	Available	
Connector Attachment	2.5mm ferrule,FC,SC,1.25mm ferrule,MU,LC,MTP,MPO,MT-RJ, MT ferrule	
Bunlkhead Attachment	FC,SC,MU,LC,ST,MTP,MPO, MT-RJOptional Items	

[Interferometery Instrument]

DAISI V2





DAISI V2 (Digital Automated Interferometer for Surface Inspection) achieves the high workability and repeatability with the features such as auto-focus function, auto-calibration function and auto connector fixing system. Measuring single ferrule fiber connectors also can be conducted as well as MT-RJ connector.

The use of a USR2 0 interface enables to use this system on land


The use of a USB2.0 interface enables to use this system on laptop PC.

Accuracy of Geometry Measurement

Radius of Curvature	±0.2%
Fiber Height	±1.5nm
Apex Offset ±1μm	

*One sigma values

DAISI-MT V2





DAISI-MT V2 (Digital Automated Interferometer for Surface Inspection of MT) has same technologies as DAISI V2 while adding high resolution CCD camera to achieve excellent accuracy and repeatability for MT geometry measurement.

Accuracy of Geometry Measurement

Flatness	±0.5%
Polishing Angle Error	±0.01°
Fiber Protrusion/Undercut	±0.01μm

*One sigma values

3D Scope





3D-Scope is the new interferometer for the use in the production environment. It was designed with speed, precision, simplicity, robustness and cost in mind.

Non-compressed, real time and high quality images are transfered from the hardware to the software via a USB2.0 high speed link in addition to the automation and control commands.

3DScope is portable and can be interfaced to laptop or desktop computers through one single USB link only (including power).

All calibration steps are automated and embedded into a userfriendly software interface in order to yield error-free and reliable measurements.

0		(h)
	(3)	
etus F	11155	

Radius of Curvature	±0.4%	
Fibre Height (nm)	±2um	
Apex Offset (μm)	±1.5um	

[Eccentricity Measurement Instrument]

KONCENTRIK V2



Ferrule concentricity + index measurement



Patchcord concentricity + index measurement

Multi-functional system for test and measurement of fiber optic ferrules & cable assemblies

- · Fast and automated measurements
- · Measurement data exported in standard CSV format
- · Easy calibration and simple Koncentrik software
- Magnification : x900 or x450
- Single Link Cable (USB2.0)



Measured parameter (unit)	Range	Accuracy
Eccentricity (μm)	0 to 100	±0.15 μm
Indexing (degrees)	0 to 360	Up to 1°
Measurement speed (seconds)	10 + (user variable)	
Eccentricity (μm)	0 to 100	±0.15 μm
Indexing (degrees)	0 to 360	Up to 1°
Ferrule outside φ (mm)	1 to 4	
Ferrule bore φ (μm)	5 to 500	
Measurement speed (seconds)	3 + (user variable)	
	Eccentricity (μm) Indexing (degrees) Measurement speed (seconds) Eccentricity (μm) Indexing (degrees) Ferrule outside φ (mm) Ferrule bore φ (μm)	Eccentricity (μm) 0 to 100 Indexing (degrees) 0 to 360 Measurement speed (seconds) 10 + (user variable) Eccentricity (μm) 0 to 100 Indexing (degrees) 0 to 360 Ferrule outside φ (mm) 1 to 4 Ferrule bore φ (μm) 5 to 500

[Optical Electric Field Sensor]

Isotropic Miniaturized 3 Axis Optical Electric Field Sensor (SH-10EL)

Isotropic Miniaturized 3 Axis Optical Electric Field Sensor (SH-10EL) can measure an electric field strength by laser light without supplying electricity to the sensor head.

3 directional antennas are installed in the very small housing (\$\phi\$12mm) and it enables a narrow space electrical field strength measurement in 3 dimensions.


It can calculate a synthesized electrical field strength by measuring 3 directional electrical field strength.

This system enables a highly accurate electrical field strength measurement which has never been before without distorting the surrounding electrical field strength.

This can be realized thanks to the sensor head (which does not contain a metal except for the thin film antenna and mirror) and its signal transmission by optical fiber. In addition to the electrical field strength, frequency and phase can be measured as well.

Special fixing iig enables the electrical field measurement for horizontal directions (X and Y) and vertical direction (Z).

Please contact us for the electrical field strength measurement which frequency is lower than 200MHz.





Specifications

Electrical Strength	0.5 ~ 25,000V/m	
Frequency Response	200M ~ 10GHz	
Maximum Input	50,000V/m	
Isotropy	±0.5dB individual output from 3 directional antennas	
Sensor Size	φ12 × 70mm	
Performance Warranty Temperature	20 ~ 30°C	

*Above specification can be measured by Controller (C3-1055) with sensor head (SH-10EL).

Isotropic High-sensitive 3 axis Optical Electric Field Sensor (SH-03EX)

Isotropic High-sensitive 3 Axis Optical Electric Field Sensor (SH-03EX) can measure an electric field strength by laser light without supplying electricity to the sensor head. Compared with the prior model, this sensor head improves the directional characteristic for each 3 antenna with high accuracy even over the GHz frequency measurement. This can be realized thanks to the high-performance forming material which is used for the housing.

3 directional antennas are installed in the small housing (φ30mm) and it enables a narrow space electrical field strength measurement in 3 dimensions.


It can calculate a synthesized electrical field strength by measuring 3 directional electrical field strength.

This system enables a highly accurate electrical field strength measurement which has never been before without distorting the surrounding electrical field strength.

This can be realized thanks to the sensor head (which does not contain a metal except for the thin film antenna and mirror) and its signal transmission by optical fiber.

In addition to the electrical field strength, frequency and phase can be measured as well.

Special fixing jig enables the electrical field measurement for horizontal directions (X and Y) and vertical direction (Z).





Specifications

•		
Electrical Strength	0.06 ~ 100V/m	
Frequency Response	100kHz ~ 300MHz	
Electrical Strength	0.002 ~ 100V/m	
Frequency Response	300MHz ~ 3GHz	
Maximum Input	200V/m	
Isotropy	±1.0dB individual output from 3 directional antennas	
Sensor Size	ф30 × 75mm	
Performance Warranty Temperature	20 ~ 30°C	

Isotropic Wide Range 3 Axis Optical Electric Field Sensor (SH-10EX)

Isotropic Wide Range 3 Axis Optical Electric Field Sensor (SH-10EX) can measure an electric field strength by laser light without supplying electricity to the sensor head. This sensor head is suitable for immunity test thanks to its stability of isotropy for all the frequency bands especially for 100kHz \sim 10GHz.


3 directional antennas are installed in the housing (φ40mm) and it enables a narrow space electrical field strength measurement in 3 dimensions.

It can calculate a synthesized electrical field strength by measuring 3 directional electrical field strength.

This system enables a highly accurate electrical field strength measurement which has never been before without distorting the surrounding electrical field strength.

This can be realized thanks to the sensor head (which does not contain a metal except for the thin film antenna and mirror) and its signal transmission by optical fiber. In addition to the electrical field strength, frequency and phase can be measured as well.

Special fixing jig enables the electrical field measurement for horizontal directions (X and Y) and vertical direction (Z).





Specifications

Electrical Strength	0.3 ~ 500V/m	
Frequency Response	100kHz ~ 300MHz	
Electrical intensity	0.01 ~ 500V/m	
Frequency Response	300MHz ~ 10GHz	
Maximum Input	1,000V/m	
Isotropy	±1.0dB individual output from 3 directional antennas	
Sensor Size	φ40 × 75mm	
Performance Warranty Temperature	20 ~ 30°C	

*Above specification can be measured by Controller (C3-1055) with sensor head (SH-10EX).

Optical Probe Head (PH-0255, PH-0455M, PH-0655)

Optical Probe Head (PH-0255, PH-0455M, PH-0655) can measure an electricity from any small antenna which is installed on this probe head via SMA connector.

This probe head can directly convert E/O signal and transfer the optical signal to Controller through optical fiber.

This system enables a highly accurate measurement of the electrical voltage, frequency and phase thanks to the optical fiber signal transmission which can shut out the common mode noise intrusion.

Depending on the transmitting frequency band, we can provide three types of optical probe heads.





Specifications


Sensor Size (metal portion)	10 × 10 × 20mm	
Measurement Frequency Range	300k ~ 2GHz	PH-0255
	300k ~ 4GHz	PH-0455M
	300k ~ 6.5GHz	PH-0655
Transmission Loss	5 ±5dB	PH-0255
	10 ±5dB	PH-0455M
	15 ±5dB	PH-0655
Stability	±0.2dB (24°C, 5hrs)	

Special Optical Probe for the measurement of MIMO (2CH)

This system is developed to measure the reception performance of MIMO (2CH) antenna which has been installed in LTE-capable cell-phone unit. It enables a measurement of antenna outputs and phases from different 2CH simultaneously thanks to WDM technology.

It also enables a measurement of antenna outputs and phases from different 2CH simultaneously in times of infinite rotational motion thanks to its optical rotary joint.

Please contact us for the details of the performance.



Controller



Controller should be used in combination with either Optical Electric Field Sensor or Optical Probe Head. Controller is available in two types of frequency range, one is for $100kHz \sim 3GHz$ and the other for $100kHz \sim 10GHz$.

We use 1.55um laser wavelength as standard but 1.53um laser wavelength is available optionally.

We use 20mW laser power which is categorized class 3B for the laser safety, however, it can be assured the safest class 1 in case the laser light leaks to outside thanks to the protective function.

[Optical Remote Antenna System (RoF Unit L Series)]

Optical Remote Antenna System (RoF Unit L Series) can transmit an optical signal between Receiving Unit and Transmitting Unit through optical fiber.

RF signal is directly converted to the optical signal via E/O conversion in the receiving unit which does not require a power source. This system allows a freedom of the receiving point location only extending the optical fiber.

It can be used for various fields such as a countermeasure for the purpose of overcoming unperceivable RF signal issue.

Standard Specifications

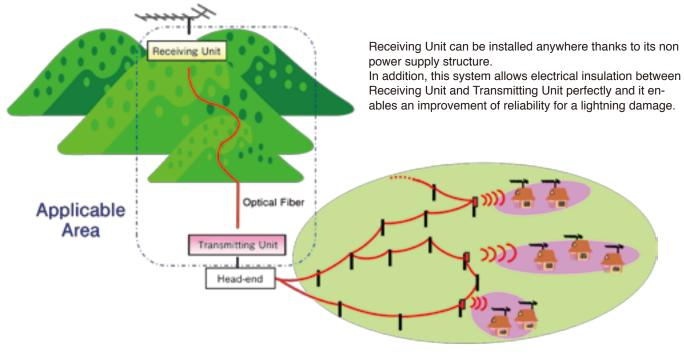
Transmission Channel	13 ~ 52ch (470 ~ 710MHz)	
Max RF Input Level	-35dBm (Total input power)	
RF Output Level	RF Input Level +10dB (0 ~ -10dB Variable)	
RF Input/Output impedance	75Ω Imbalance	
Optical Connector	SC/SPC (ORL ≥ 40dB) 3Port	
RF Input/Output connector	Input: F/J (1port) Output: F/J (1port)	
Noise Figure	Figure 5dB typ.	
IM3	≦-46dBc	
Transmission Distance	≦3km	
Performance Warranty Temperature	-10 ~ +40°C	
Power Supply	DC+5V, Below 35W	
Used Fiber	ed Fiber SC/SPC both ends SFM 3pcs	
Dimension	Transmitting Unit: 286 × 73.1 × 170 (mm)*	
Dillelision	Receiving Unit: 72.5 × 40 × 179 (mm)*	



LTR-240 Receiving Unit



LTR-20B Transmitting Unit



[Optical Remote Antenna System / SHF and FM band]

Optical Remote Antenna System can transmit an optical signal between Receiving Unit and Transmitting Unit through optical fiber. RF signals at each frequency are directly converted to the optical signal via E/O conversion in the receiving unit which does not require a power source.

This system enables a long-distance transmission of RF signals at each frequency without power supply through optical fiber.

Standard Specifications

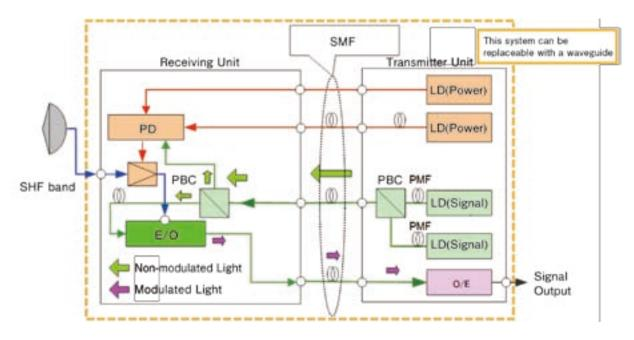
Items	SHF Band Unit	FM Band Unit	UHF Band Unit
Transmission Signal	SHF band	FM band	UHF band
Max RF Input Level	-40dBm (Total input power)	-27dBm/ch	-27dBm/ch
RF Output Level	RF Input Level +10dB (0 ~ -10dB Variable)	RF Input Level +10dB (0 ~ -10dB Variable)	RF Input Level +10dB
RF Input/Output impedance	50Ω Imbalance	50Ω Imbalance	50Ω Imbalance
Optical Connector	FC/SPC (ORL ≥ 40dB)	FC/SPC (ORL ≥ 40dB)	FC/SPC (ORL ≥ 40dB)
RF Input/Output connector	Input: N/J Output: N/J	Input: N/J Output: TNC/J	Input: N/J Output: TNC/J
Noise Figure, C/N	Noise Figure: 5dB typ.	C/N:55dB typ.	Noise Figure: 5dB typ.
IM3	≦-36dBc	_	≦-50dBc
Transmission Distance	≦1km (Please contact us above 1km need)	≦1km (Please contact us above 1km need)	≦3km
Performance Warranty Temperature	-10 ~ +45°C	-10 ~ +45°C	-10 ~ +45°C
Power Supply	DC+48V, 80VA	DC+48V, 80VA	DC+48V, 80VA
Used Fiber	FC/SPC both ends SFM 4pcs	FC/SPC both ends SFM 3pcs	FC/SPC both ends SFM 3pcs (For Wtype 5pcs)
Dimension	Transmitting Unit(MTU-50N):480×322×149(mm)	Transmitting Unit(ORA-3ST(F)):480×322×99(mm)	Transmitting Unit(5ST-50):480×320×99(mm)
Dilliguation	Receiving Unit(MRB-67N):381.5x162x341.5(mm)	Receiving Unit(FRB-14):584×169.5×442(mm)	Receiving Unit(SRU-60):480×230×49(mm)



SHF Band Receiving Unit (MRB-67N)



SHF Band Transmitting Unit (MTU-50N)



This system easily enables a long-distance transmission by replacing a waveguide transmission with an optical fiber transmission. This system is also suitable for an installation of tentative receiving point thanks to its optical fiber for easy laying and dismantlement.



296-1, Matsuhidai, Matsudo-Shi, Chiba, 270-2214 JAPAN

TEL: +81-47-388-6111 FAX: +81-47-388-4477

E-mail:sales.div@seikoh-giken.co.jp URL:http://www.seikoh-giken.co.jp



4405 International Blvd., Suite B109 Norcross, GA 30093 USA

Norcross, GA 30093 USA TEL: +1-770-279-6602 FAX: +1-770-279-8839

SEIKOH GIKEN USA, Inc.

E-mail:sales@sg-USA.com URL:http://www.sg-USA.com

■Important

- 1. The information herein is subject to change without notice.
- 2. Neither reproduction nor duplication of this catalog in whole or part is allowed without the prior written approval for SEIKOH GIKEN Co., Ltd.
- 3. The colors of the products reproduced herein may be different from the actual colors. Check color on actual product before using the product.
- 4. Circuits and respective application methods described herein are for reference only. SEIKOH GIKEN Co., Ltd. is not responsible for any and all infringement of damages to the rights of third parties (including industrial properties) caused by the use of circuits or application methods herein. SEIKOH GIKEN Co., Ltd. shall not license any industrial properties owned by SEIKOH GIKEN Co., Ltd. or any third party through this catalog.
- 5. When products described herein include Strategic Products (or Services) stipulated in the Foreign Exchange and Trade Control Law, they shall not be exported without permission of governmental authorities.
- 6. The products described herein are designed for consumer equipment and cannot be used as part of any device or equipment which influences the human body or requires a significantly high reliability, such as physical exercise equipment, medical equipment, disaster prevention equipment, gas related equipment, vehicles, aircraft and equipment mounted on vehicles.

EUROPE

U.S.A. -

SEIKOH GIKEN Europe GmbH

Siemensstrasse 9, D-63263 Neu-Isenburg, Germany TEL: +49-6102-297-701 FAX: +49-6102-297-750

CHINA

SEIKOH GIKEN Hangzhou Co.,Ltd.

526 Binkang Road Binjiang District, Hangzhou, Zhejiang, China 310052, P.R. China

TEL: +86-571-8777-4098 FAX: +86-571-8777-4099