# VeEX VePAL CX100+ Specs

## Provided by www.AAATesters.com





# VePAL CX100+

### **Handheld CATV Test Set**

### **CATV** network testing simplified

The CX100+ is a compact installation meter designed for analog and digital cable TV networks supporting VoIP and Internet services.

# **Platform Highlights**

- Intuitive presentation of measurements with test graphics
- High resolution color touch-screen viewable in any lighting condition fitted with protective cover
- Robust, handheld chassis packed with powerful and flexible features for demanding environments and test conditions
- Optimized for field engineers or technicians installing and maintaining CATV networks enabling triple play services
- Ethernet port and connection for back office applications, workforce management and triple play service verification
- USB memory stick, Bluetooth adaptor, and FTP upload capability for test result storage and file transfer respectively
- Maintain instrument software, manage test configurations, process measurement results and generate customer test reports using included ReVeal™ PC software
- Extend field testing time using interchangeable Lilon battery pack/s. Greater battery autonomy provided in standby mode
- Supports advanced IP testing; Ping, Trace Route, ARP Wiz, VoIP, VeTest, WiFi, Web browser, and FTP upload/download
- Perform remote testing and monitoring using the remote control option via standard Ethernet interface
- NetWiz cable diagnosis with network statistics\*
- VoIP call emulation and MOS performance analysis\*
- WiFi Wiz site survey with Internet and VoIP check\*

# **Key Features**

- Frequency analysis from 5 to 1000 MHz
- Supports Annex A and B signal formats
- Comprehensive SLM features including single channel measurement, system scan, tilt, and installation check
- Measure power level of NTSC, PAL and SECAM video signals
- Carrier-to-Noise (C/N); Adjacent Channel measurement ratio
- MER and Pre/Post BER measurements of QAM carriers with Constellation diagram and Histogram
- Return Path and Forward Path Ingress Scan with 50 dB dynamic range
- Reverse Path QAM16/64/128 MER, Pre/Post BER measurement with Constellation diagram\*
- Equalized/unequalized MER and BER measurements
- Home Installation Process/Certification Auto Tests\*

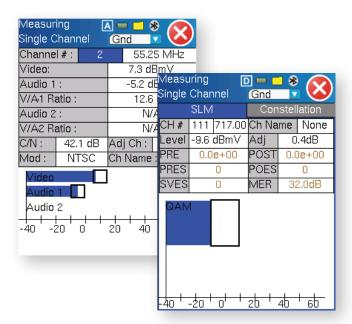
\*Optional

### **Features**

### **Single Channel Measurement**

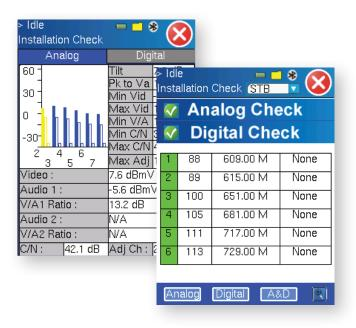
Analog and digital carriers are very different in terms of signal content and power distribution and thus require the advanced SLM techniques supported in the CX100+.

In analog mode, video and audio levels, V/A, Carrier to Noise (C/N) and Adjacent channels are measured. In digital mode, average power, MER, Pre-BER, Post-BER, Error seconds, and constellation diagram are displayed. User programmable location thresholds and test point compensation are useful utilities enabling fast, simple and automated testing of carrier signals.



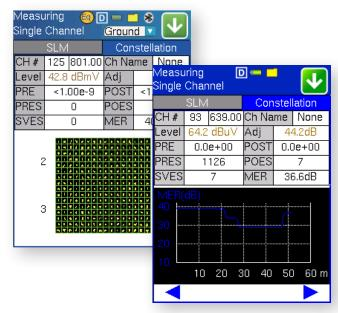
### **Installation Check**

For new installations, up to 12 analog and 12 digital channels are checked against preset location thresholds. The feature is particularly useful to verify and turn up of service at new installations or after service is restored, Pass and fail conditions are color coded for easy interpretation and test results are clearly displayed. This automatic test procedure adds consistency to the final service qualification. A zoom function provides data measurement in greater detail. The CX100+ can store up to 20 channel tables each of which can be pre-programmed with channels to be used for installation check.



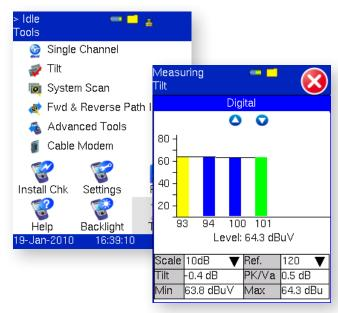
Digital pictures do not show signal impairment until it is too late because the margin between acceptable quality and failure is quite small.

Constellation diagrams are a valuable tool to help detect the presence of noise, phase jitter, interference and gain compression, all of which impact overall signal quality and thus reduces Modulation Error Ratio (MER). Ideally, each of the 64 or 256 symbols should display a clean dot indicating a perfect QAM signal. Therefore, the size and shape build up of dots is indicative of problems which contribute to bit errors and even service disruption.



### Tilt

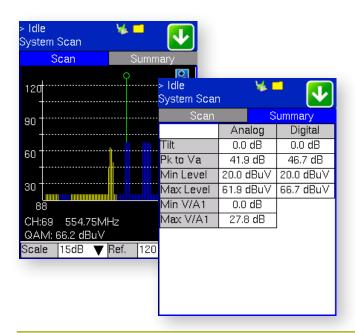
Tilt measurements identify distortion over the frequency range allowing technicians to apply correct equalization or compensation to the HFC network. Up to six analog signals and digital carriers including DOCSIS channels can be predefined on a channel table and selected to perform the tilt measurement. The measurement can be performed between the lowest and highest channel or any user selectable channel by tapping the applicable bar on screen.



### **System Scan**

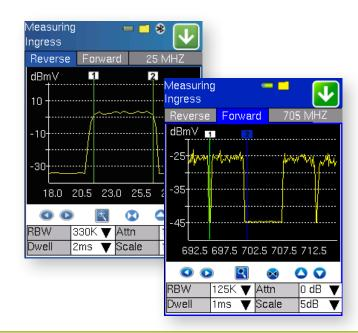
Within seconds, all analog and digital channels at a service location are measured. Signal parameters including channel number, frequency, and power levels are measured.

Signal degradation or tilt can be easily pinpointed using onscreen markers and the zoom mode.



### Forward/Reverse Path **Ingress Scan**

Poorly shielded coaxial cable and faulty terminations (CPD) are sources and causes of ingress noise. Ingress is troublesome for return path communications in CATV networks due to the large number of subscriber-generated signals being funneled towards the headend. The combined and amplified interference is often responsible for service disruption, therefore the ingress test is a valuable tool to check the forward and reverse paths for interference and related problems.

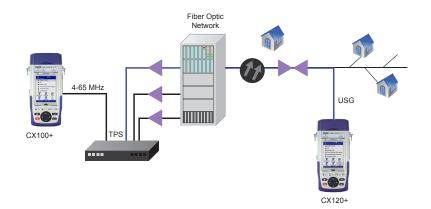


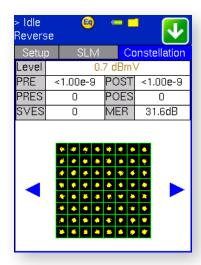
### **Reverse Path QAM Analysis**

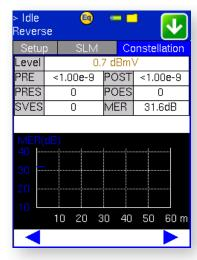
Reverse Path digital QAM signal is carefully analyzed for the QAM level, MER, pre and post BER, and error seconds. A unit with USG+FEC capabilities (CX3XX or CX120+) can be used to generate the QAM16/64/128/256 signal from a distant location for detailed analysis.

Adaptive Equalization - Modern Cable Modems, Set-Top Boxes and Cable Modem Termination Systems (CMTS) use advanced Adaptive Equalizer technology to compensate for complex in-channel frequency response impairments caused by microreflections, amplitude ripple and group delay occurring in the network. An adaptive equalizer adjusts its characteristics based on a single digitally modulated QAM carrier only as channel conditions change. This process maximizes or greatly improves the MER in the forward or reverse path.

Equalized and Unequalized MER - Unequalized MER is typically measured before the adaptive equalizer and equalized MER is measured after the adapter equalizer, but often this circuitry resides in the QAM receiver and cannot be disabled. So while the adaptive equalizer does a great job improving MER of a QAM signal, it is also important for technicians to know how hard the system is working to ensure adequate margin for system degradation. The adaptive equalizer in the unit can be turned off to make troubleshooting marginal amplifiers, ingress, CPD and related impairments easier. In addition, Histograms for Level, MER, Pre/ Post FEC, Pre/Post ES/SVES help monitor problems over a period of time.







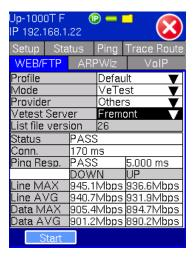
### **Advanced IP Testing**

Triple Play services are IP centric, so IP test functions are no longer considered a luxury. On a daily basis, technicians verify network connections during service installation and restoration, so Ping test, Trace Route, ARP, Web browser, FTP throughput, and VoIP Call emulation have become routine measurements. IP verification on the CX series is possible over the Ethernet management test port, while a subset of these tools is available using the USB WiFi adaptor.



#### VeTest

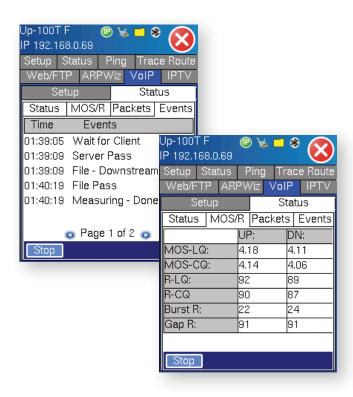
VeTest via the Ethernet management interface enables download and upload throughput testing to various customer specific servers.



### **VoIP Testing**

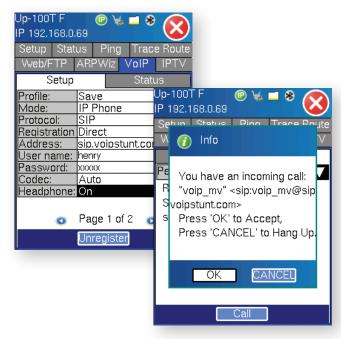
Take advantage of the three software options offering different test methods to verify and provision your VoIP network. Testing can be performed over Ethernet or WiFi.

VoIP Check - Simulates a VoIP call to the nearest router and measures the round trip MOS score and related Vo≠≠IP parameters.



**VoIP Expert** – Generates industry standard wave files to verify MOS and R-factor values of upstream and downstream paths and includes QoS measurements such as packet jitter, packet loss, and delay. Compatible with all VeEX testers including VX1000 VoIP server software.

VoIP Call Expert – Emulates an IP phone and can place and receive calls using SIP or H.323 protocols. Comprehensive Codec support and call destination options verify voice encoding and translation provisioning. Real-time evaluation of subjective voice quality (MOS and R-factor) is made possible using the Telchemy® test method.



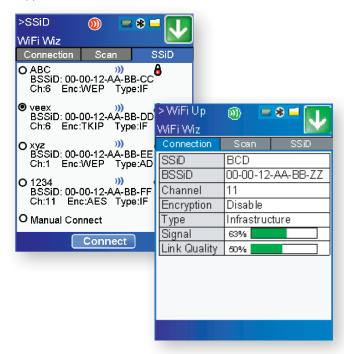
#### **Net Wiz**

Ethernet network installation is simplified using this basic, yet powerful feature. "Sniff" the network using the one-touch discovery feature. Identify routers, gateways, printers, PCs and other devices connected to the network within seconds.



### WiFi Wiz

All VePAL products adopt a USB WiFi adaptor to make 802.11 a/b/g/n/ac wireless installations a simple task. Scan for available networks or perform signal strength and quality measurements to determine the best location for a new wireless access point. The IP Ping capability ensures the wireless network is properly installed and configured. A full suite of IP testing features is supported.



### **Bluetooth**

All VePAL products support a micro USB Bluetooth adaptor offering a wireless connectivity up to 10 meters or 30 feet. Ultra compact and portable, the adaptor provides an untethered connection between the test set and other Bluetooth compatible devices such as a Notebook PC or cell phone, so a technician can transfer test result files quickly and easily without having to bother with memory sticks or Ethernet connections.



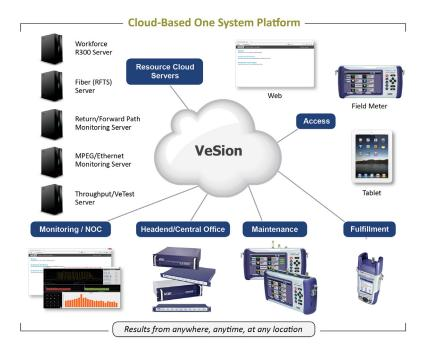






### VeSion R300 Productivity Server

A software application specifically designed for medium-to-large CATV operators facing the enormous challenge of coordinating hundreds of installations per day, collecting the field test results for billing/record purposes and having to maintain a large inventory of test sets in parallel. When used in conjunction with the Home Installation Process (HIP) and Signature Pad features, the application becomes a powerful tool to reduce customer call-backs and associated truck rolls, maximizing workforce efficiency and lowering operational costs.



### **Home Installation Process (HIP)**

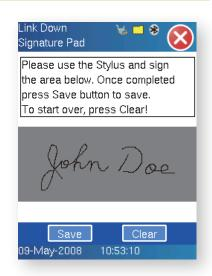
A customized test procedure that can be downloaded and programmed into each test set. The step-by-step script eliminates guesswork and rogue installation practices ensuring consistent service turn-up and delivery. This disciplined technique ensures the "Birth Certificate" of each new installation conforms to operating guidelines and ISO quality standards.

### **Advanced Management**

Authorized test sets register with specific ReVeal R300 Server/s to download new channel tables, test profiles, measurement thresholds and job cards. Test results can be uploaded via LAN interface or WiFi connection running over the existing RF network. Signature Pad electronically captures the customer signature which is automatically appended to the test results upon work order completion.

### **Benefits**

- Centralized storage of test profiles, software versions, and measurement thresholds
- Registered test sets are informed of new test profiles, software versions and channel tables
- Test set software versions are maintained and synchronized
- Results are collected electronically while technician is on site, thus billing transactions can be processed sooner
- Operates with Operator and Contractor owned test sets giving operational statistics for both activities
- · Provides theft prevention, test set lockout, time lock and other security features



### **ReVeal CXM PC Tool**

A software package shipped standard with each CX test set. Channel tables, location thresholds, and other installation data can be created and edited on a PC for upload to the test set via USB, LAN or WiFi connection. Test results can be downloaded and saved to a PC, where test data management and report generation can be performed. Users are able to check and upgrade their test sets without having to return the unit to the supplier, thus reducing downtime.



### **Specifications**

### Measurements

Frequency Range: 5 to 1000 MHz

Level Input Range: -45 dBmV to +55 dBmV

Level Accuracy: ± 1.5 dB typical Amplitude Resolution: 0.1 dB

Downstream Modulation: 64/256 QAM Annex A/B/C

Digital Lock Range<sup>2</sup>: -15 dBmV to +50 dBmV

C/N Range: 50 dB

C/N Accuracy:  $\pm$  2.0 dB typical MER: 21 to 40 dB ( $\pm$  1.5 dB typical) Downstream BER Range:  $1 \times 10^{-9}$  to  $9 \times 10^{-3}$ 

Input Impedance: 75Ω

### **Single Channel Measurements**

Analog signal measurements: Video and audio Power level, Videoto-audio ratio, adjacent channel ratio, C/N ratios

Digital signal measurements: QAM power level, MER, Pre/Post BER, constellation, deep interleave, adjacent channel ratio

Advanced Digital Measurements (option)

- DFE and FFE gain/tap
- Group Delay Peak to Peak (ns)
- MaxAC (dB)
- Symbol Rate Error (ppm)
- Frequency Error (ppm)
- Frequency Response Peak to Peak (dB)
- HUM (%)
- EVM (%)
- Carrier to Noise (C/N)
- Carrier to Ingress (C/I)

### **Installation Check**

Measurement locations: Tap, Ground Block, Set-Top Box

Analog measurements: Up to 12 channels per channel table (including tilt, peak-to-valley, min/max video level, min video-to-audio ratio, min/max C/N ratio, max adjacent channel ratio Digital measurements: Up to 12 channels per channel table

(including tilt, peak-to-valley, min/max QAM level, MER, max adjacent channel ratio, pre-BER, post-BER

System Scan

Scan on all channels in the active channel plan

Analog measurements: Video and audio power levels, video-toaudio ratio, tilt, peak-to-valley, min/max video level, min/max video-to-audio ratio

Digital measurements: QAM power level, tilt, peak-to-valley values, min/max QAM level

### Forward and Reverse Path Ingress Scan

#### Forward

• Scan Range: 55/108 MHz<sup>1</sup> to 1000 MHz

• Resolution: minimum 62.5 kHz

Reverse

Scan Range: 5 to 42 MHz / 65 MHz<sup>1</sup>
 Resolution: minimum 125 kHz

Forward and Reverse

Resolution Bandwidth: 125 kHz, 330 kHz, 1 MHz
Attenuation Range: 0 to 40 dB, 10 dB/step

• Range with Attenuation: -45 dBmV to +55 dBmV

• Dynamic Range: 50 dB

### **Reverse Path QAM Analysis**

Requires far end device with USG+FEC option (CX3XX or CX120+)

Reverse scan range: 5 to 42 MHz/65 MHz<sup>1</sup>

Minimum lock level: -5 dBmV QAM level, MER, pre/post BER

Constellation diagram

### **Advanced IP Testing**

Ping, Trace Route, ARP, FTP/Web tests. These are done via the LAN Management port.

### **VoIP Testing**

**VoIP Check** 

- Simulates VoIP call to the nearest router/CMTS
- Round Trip MOS score

**VoIP Expert** 

- MOS and R-factor measurement
- Packet Statistics: packet loss, jitter, delay

**VoIP Call Expert** 

- VoIP call setup with VoIP USB adaptor
- Supports SIP and H.323 protocols
- Codex: G.711U, G.711A, G.723, G.729, Auto

### **NetWiz**

Available on LAN Management port Network device discovery Auto Ping verification

### WiFi Wiz

Supports 802.11 a/b/g/n/ac

SSID detection, infrastructure, Ad-hoc, and encryption

Signal strength and signal quality

IP connectivity (Ping, Trace Route, FTP upload/download, Web Test, VoIP Check and VoIP Expert)

#### Notes

- <sup>1</sup> Annex A
- <sup>2</sup> Typical range with QAM64 modulation

## **General Specifications**

210 x 100 x 55 mm (H x W x D) Size

8.25 x 3.75 x 2.25 in

Weight Less than 1 kg (less than 2.2 lb) **Battery** Lilon smart battery, 2600mAh, 10.8VDC

**Operating Time** Standard > 4 hours, Standby > 12 hours Extended > 8 hours, Standby > 24 hours

AC Adaptor Input: 100-240 VAC, 50-60 Hz

Output: 15VDC, 3.5A

Operating Temperature -10°C to 45°C (14°F to 113°F) Storage Temperature -20°C to 70°C (-4°F to 158°F) Humidity 5% to 95% non-condensing

Display 3.5" QVGA 320x240 full color touchscreen Ruggedness Survives 2m (6 ft) drop to concrete on all sides

Water resistance May be used in light rain

Interfaces **USB 2.0** 

> RJ45 10/100/1000 BT Bluetooth (optional)

Languages Multiple languages can be supported

