



oday's demanding network testing environment calls for an instrument that is powerful, compact, and easy to use. TTC's T-BERDTM 107A meets all these requirements and more. Ideal for testing from the central office, in the field, and at the customer premises, this TTC® product provides all the testing capability necessary for troubleshooting the entire T1 span. It quickly and easily performs a full range of T-Carrier testing in the convenience of a lightweight, rugged, handheld package.

Highlights

Reduce Setup Time

The automatic configuration feature immediately determines the proper framing and pattern so the technician can quickly monitor live circuits.

Test Full T1 Span

Error and signal analysis can be performed at any point along a T1 span, including repeater input. This instrument is ideal for full installation and maintenance testing along T-Carrier spans.

Reduce Testing Time

Qualify T1 spans at the touch of a button with the automated BRIDGTAP and MULTIPAT® tests developed by TTC. These automated test patterns eliminate the need for individual tests.

Troubleshoot Equipment Problems

Emulate the customer premises channel service unit (CSU) and network interface unit (NIU) from the span to isolate the toughest problems.

Identify Timing Problems

Quickly identify network synchronization problems between equipment and a reference signal with the timing slip measurement.

Monitor VF Channels

Listen to individual channels and monitor data and ABCD signaling bits on all 24 channels when troubleshooting DSO problems. Measure VF level, frequency, and quality with the channel monitor feature.

Decode SLC® Datalinks

Decode alarms and datalink messages when installing and troubleshooting SLC systems with the SLC Decode Option.

Minimize Downtime

The Smart Loopback/Command Codes Option enables the technician to isolate problems anywhere along the network with minimal circuit downtime. Use intelligent repeater technology to qualify and maintain circuits in the field and non-intrusively query performance data. Span problems can be sectionalized remotely before dispatching maintenance personnel.



Powerful and compact, the T-BERD 107A fully tests the T1 Span.

Maximize Stress Testing

Transmit and receive pre-programmed, long user-patterns including 55 OCTET and T1 DALY. The Advanced Stress Patterns Option stresses circuits as recommended by the ANSI T1.403 standard.

Decode ESF Signal


Verify remote in-service circuit performance from the decoded ESF broadcast and access performance statistics by monitoring NIUs with the Enhanced ESF Option.

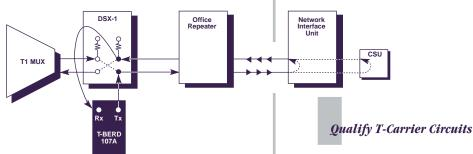
Verify Fractional T1 Service

Use the Fractional T1 Option to perform bit error rate tests on selected channels to verify transmission quality on contiguous and noncontiguous FT1 bandwidths. Insert VF tones on single DSO channels.

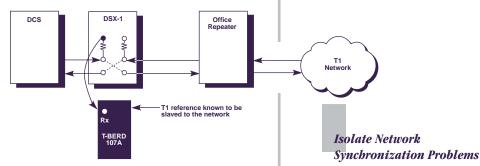
Combine Convenience with Power

Flash memory technology enables complete field software upgrades in minutes. Battery operated, rugged, and lightweight (4.5 lb.), this test set is ideal for the field service technician.





Utilize pre-programmed loop codes for intelligent repeaters to sectionalize span problems before dispatching maintenance personnel. Loop NIUs and CSUs from the central office with one test set. Perform automated pattern tests to quickly test the span and identify problems.



Timing problems are easily identified. Compare T1 circuit against a network reference clock to isolate timing slips.

Measurements

Errors

Bit Errors, Bit Errored Seconds, Bit Error Rate, CRC Errors, CRC Errored Seconds, CRC Error Rate, Frame Errors, Frame Errored Seconds, Frame Error Rate, Bipolar Violations, Bipolar Violation Seconds, Bipolar Violation Rate

Signal

Received Frequency (Hz), Receive Signal Level (dBdsx), Received Signal Level (V p-p), Simplex Current, Timing Slips, ABCD Signaling Bits, Data Bits, VF Level, VF Frequency

*Optional

Summary

Bit Errors, Violations Frame Errors, CRC Errors, Receive Frequency (Hz), Timing Slips

Time

Signal Loss Seconds, Test Length, Elapsed Time, Test End In, Date, Time, Battery Charge

Datalink

SLC Alarm Seconds*, SLC Alarm Field Size*

Operating Modes

Self Test, Automatic Configuration, T1, T1 D4, T1 ESF, T1 SLC, SLC-M1*, SLC-M2*, T1 D1D, FT1 D4 Framed*, FT1 ESF Framed*, T1 Test Loopback, T1 Line Loopback, SMARTNIU*, T1 MBLT

Patterns

All Ones, 1:1, 1:7, 2 IN 8, 3 IN 24, T1-QRSS, BRIDGTAP, MULTIPAT, User 1, User 2, User 3, All Zeros, 404 Hz*, 1004 Hz*, 2804 Hz*, 2713 Hz*, T1 DALY*, T1-2/96*, T1-3/54*, T1-4/120*, T1-5/53*, 55 OCTET*, MIN/MAX*

Input and Output Connectors

Bantam and RS-232 (printer operation)

Input Impedance

BRIDGE: \geq 1000 Ω or greater with ALBO TERM: 100 Ω ±5% with ALBO DSX-MON: 100 Ω ±5% with AGC

Receive Level

BRIDGE or TERM: +6 to -35 dBdsx DSX-MON: +6 to -24 dBdsx (of resistive loss)

Line Build Out (LBO)

Range: 0, -7.5, -15.0, -22.5 dB Accuracy: ±1 dB at 772 kHz

VF Level

Range: +3.0 to -40 dBm Resolution: 0.1 dB Accuracy: ±0.5 dBm

VF Frequency

Range: 60 to 3904 Hz (+3.0 to -26.0 dBm) 60 to 3400 Hz (-26.0 to -40.0 dBm)

Resolution: 1 Hz Accuracy: ±1 Hz

Transmit Timing Sources

Internal Clock, Recovered Clock, External Clock

Loopback Codes

CSU, CSU Line (ESF), CSU Payload (ESF), NIU (FAC1, FAC2, FAC3), NIU Network (ESF), Programmable (3 to 8 bit), Intelligent Repeaters

*Optional

Line Codes

AMI, B8ZS

Signal Loss

No pulses detected for 150 ms

Frame Loss

D1D: 2 out of 5 F_t bits in error D4: 2 out of 5 F_t bits in error ESF: 2 out of 5 frame bits in error SLC: 2 out of 5 F_t bits in error

Pattern Loss

Fixed Pattern: 100 errors in ≤1000 bits QRSS: 250 errors in ≤1000 bits

Electrical/Mechanical Specifications

Size:

8.5" H x 4.25" W x 3.25" D (21.6 cm x 10.8 cm x 8.3 cm)

Weight:

4.5 pounds (2.1 kg)
Operating Temperature:

32° F to 122° F (0° C to 50° C)

Storage Temperature:

-40° F to 167° F (-40° C to 75° C)

Power:

AC Adapter: 120 VAC to 12 VDC Charging Time: 8 hours (nominal) Battery: 12 VDC, lead-acid electrolyte Operation: 4 hours (nominal)

Mainframe

Model No.	Description
107A	T-BERD T-Carrier Analyzer
	Includes: Soft Carrying Case, AC
	Adapter/Charger, and Printer Cable

Options

Model No.	Description
107A-1	SLC Decode
107A-2	Advanced Stress Patterns
107A-3	Enhanced ESF
107A-4	Smart Loopback/Command Codes
107A-5	Fractional T1

TTC United States

California, Georgia, Illinois, Maryland, New Jersey, Texas, Washington

TTC Subsidiaries

Canada, 905-507-4117; France, 33-1-30.48.83.90; Germany, 49-6172.77055; Hong Kong, 852-2892-0990; United Kingdom,44-1734-759696



Telecommunications Techniques Corporation

20400 Observation Drive, Germantown, Maryland 20876 Tel. (800) 638-2049 • (301) 353-1550 (MD) • FAX (301) 353-0234 WWW Address: http://www.ttc.com